

SINCE 1974

RACING CARBURETORS AND FUEL SYSTEMS

636-723-4996 CANDSSPECIALTIES.COM




Table Of Contents

Carburetor Air Flow Ratings	3
Flow Bench	4
Aerosol Billet Theory of Modification	5
Aerosol Billet Carburetors	6
Blow-Thru Carburetors & Accessories	8 & 9
Maximum Flow Carburetors - Parabolic Shear Carburetor	10
Modified Flow Carburetors	11
Balanced Flow Carburetors/Modified Flow Carburetors	12
Modified Flow Carburetors	13
Carburetor Accessories	14
Ultras Light Fuel Filter/Belt Drive Pump 1500HP	15
Carburetor Small Parts	16
Baseplates/Plumbing	17
Carburetor Rebuild Kits - Rebuild & Modified Information	18
6 Belt Drive Fuel Pump- Carburetor Fuel Logs	19
Crate Motor Carbs -6 Jet/8 Jet Conversion	20
Mechanical Fuel Pumps - Ethanol Carburetors	21
Fuel Pumps & Parts	22
Fuel Logs & Fuel Systems	23
Air/Fuel Ratio Monitor	24
Preliminary Tuning of a Racing Carburetor	25
C&S Terms	26
How To Order	27

info@candsspecialties.com



CARBURETOR AIR FLOW RATINGS: WHAT DO THEY REALLY MEAN?

RATINGS ARE CONSTANTLY QUOTED
AND COMPARED, BUT ARE ACTUALLY ONE OF THE LEAST
UNDERSTOOD AND CONFUSING
AREAS OF RACING DESIGN.



The basis for most cubic feet per minute (C.F.M.) air flow ratings such as those used by Holley® and other carburetor manufacturers was established long ago by the Society of Automotive Engineers (S.A.E.). Standard test vacuum was 1-1/2 inches of mercury for 4 barrel carburetors and 3 inches of mercury "Vacuum" for 1 barrel and 2 barrel carburetors. This was reasonable as it was about what a passenger car would develop. Of course, for the numbers to mean anything, tests would have to be run at a certain temperature and barometric pressure. Or be corrected to standard temperature and pressure. If not otherwise stated, ratings in cubic feet per minute are at standard temperature and pressure.

This system is confusing for racing applications for several reasons. Some racing engines actually develop much more or less vacuum than these ratings, so are difficult to compare. For example, a NASCAR 390, 4 barrel equipped car might have 3 times the 1-1/2 inches of mercury standard or a very large 2 barrel equipped car might have only 1-1/2 inches of mercury vacuum.

Even more confusing is the fact that most flow benches in the racing industry measure dry air at low pressure drops, commonly 10 inches of water column (W.C.), one bore or venturi at a time. This result is multiplied by a factor to arrive at what that bore would flow at a higher vacuum (i.e. 1-1/2 or 3 inches of mercury), then that figure is multiplied (by four, in the case of a 4 barrel carburetor) to get the C.F.M. rating. This rating is usually much higher than it actually is.

Besides previously mentioned airflow calculations, multiplying, reading and measuring errors, four bores will not flow four times what one bore will flow when they are close together, as in a 4 barrel carburetor. The bores are actually "fighting" for the same air. Another factor is no provision is made for fuel flow. The actual air flow will be 8% to 16% less "wet" than dry flow rating. Two reasons for this are, fuel takes up space so it uses up space for air. The second reason is fuel has more mass than air so "Hollow Cone" of vaporized fuel slows down flow velocity. This can be easily observed on large wet flow benches such as the custom C&S facility (shown in photo on page 4) which will flow wet or dry. Alcohol carburetors will lose more air flow than gas simply because there is more fuel to handle.

In order to properly specify or compare carburetors much more must be known than simply a number. Not to mention the dishonest practice of inflating ratings to increase sales.

Another common pitfall is using widely published carburetor size selector charts that use parameters such as engine size, lowest RPM at wide open throttle etc. Drawing a line across the selector indicates maximum recommended carburetor size. These calculations are for Street Cars. If used for racing, the engine would be expected to develop 1-1/2 inches of mercury vacuum at wide open throttle (W.O.T.) unless prohibited by rules, using a larger carburetor will result in much improved racing performance.

Engines that need a broad RPM range such as Road Racing or Circle Track currently work best generating about .8 to 1 inch of mercury. Heavy drag cars will work at .6 to 1 inch depending on weight to horsepower ratio. Some light drag cars such as Pro Stock and Dragsters have C&S carburetors so large they generate only .1 to .2 inches of mercury vacuum and work very well at the high RPM narrow RPM range for these cars. In conclusion, the general trend is larger and larger carburetors for every application. The carburetor that wouldn't work several years ago for a certain application wasn't too big, it just wasn't good enough!

The C&S technical line is available to consult on your application free of charge. Call Monday thru Thursday 7:00 a.m. to 5:30 p.m. Friday 7:00 a.m. to 3:30 p.m. at (636) 723-4996. Or email us at info@candsspecialties.com

WET FLOW BENCH

Since 1974 C&S Specialties has designed and built specialized machines and test equipment to advance carburetor and fuel system performance.

We have accumulated over 40,000 hours of fuel system test data. Currently the C&S flow bench facility is one of the most comprehensive in the world.

Three turbine systems (7.5 HP, 20 HP and 30 HP) can be operated separately or combined to test carburetors, manifolds and other components from a Briggs & Stratton carburetor with a venturi the size of a dime to the largest internal combustion engines on the planet. While maintaining laboratory grade accuracy of one half of one percent or better.

Computerized wet flow measurement allows precise design of fuel flow as well as air flow. So air/fuel ratios can be accurately measured right on the flow bench. As well as real world testing of related components. Competitors who attempt to produce precision racing carburetors without comparable equipment can produce a product that looks good, but even they do not know if it will produce the desired results. If it were possible to determine performance by looks there would be no need for dynos or flow bench testing!

For the last 30 years we have offered a "30 day money back guarantee" on our top of the line Aerosol Billet carburetor. Still none of the dozens of would be carburetor specialists dare to match our guarantee. Their products are simply too inconsistent for a money back guarantee to be possible.

We also offer contract research and development. Backed by winning experience in everything from aircraft engines, offshore power boats, Bonneville land speed record holders, Pro Stock drag racing, pulling tractors and trucks, many circle track and drag race championships and special events such as sand drags, swamp buggies and the high altitude Pike's Peak hill climb; which C&S has dominated for over four decades.

Many variations of the products shown in this catalog are available for special needs – in many cases at no extra charge.

Whatever your budget you can still afford the most valuable product we have: because consulting the C&S Tech Hotline about your application is still FREE. Call (636)723-4996 candsspecialties.com Monday thru Thursday 7:00 a.m. to 5:30 p.m., Friday 7:00 a.m. to 3:30 p.m. Info@candsspecialties.com





C&S AEROSOL BILLET CARBURETOR

MODIFICATIONS ADDRESS BASIC FLAWS IN THE 50 YEAR OLD CONVENTIONAL DESIGN

Stock Holley® discharge nozzles are very close to the throttle plates. This creates a fuel distribution problem at part throttle. Throttle plates direct fuel to center of intake manifold. This richens center cylinders and leans end cylinders. Even if total mixture was perfect. This reduces potential torque and smoothness.

The new C&S design fixes this problem. Location of the fuel delivery nozzle is raised one half inch allowing mixture to spread before reaching the throttle plates. A greater distribution improvement is gained with a new nozzle design.

The C&S Nozzle is machined not cast and does not "go rich" at high rpm and has only one fourth as much fuel delivery variation from low to high vacuum. It is called an aerosol nozzle because it works on the same principle as an aerosol spray can as high velocity air passes over the square cut tube end energy is transferred to the liquid, which is broken up into a very fine mist. A portion of fuel travels back the tube to be fogged off at the venturi lip to deliver highly vaporized fuel to the lean side of the throttle plates as shown in sketches. The result is a dramatic increase in torque at part throttle and a feel of smoothness. Top end power is increased due to better vaporization, less variable in air/fuel and higher air velocity through the venturi.

New C&S billet venturis will, size for size, outflow anything prepared by anybody. Period. The reason this is true is the venturi location, venturi shape, and less nozzle restriction.

Air entry is at the highest point on the carburetor, in-taking "clean air" not "dirty air" that has bounced off 3 or 4 steps on the way to the venturi.

Latest fuel signal technology allows designing venturis with steep parabolic curve ideal air entry and steep exit angles to reduce turbulence and maximize air flow while fogging fuel to the lean side of the butterfly (throttle plate).

C&S designed venturi/nozzle system is continuous path CNC machined then bright anodized color.

Fogging fuel to the clean side of the throttle blades results in dramatic increases in horsepower in the one quarter to three quarters open throttle positions. This is the most important working range on the racetrack but it is usually not even tested in most dyno tests. "Throttle Stop" test techniques (i.e. limiting throttle opening to 1/2", 3/4", 7/8", etc.) will show dramatic torque increases. This "off the corner" torque is a very important element of passing on a short track.

Air bleeds are located out of the air stream. On some conventional Holleys® at high air flows, fuel would actually come out of the air bleeds.

Every Aerosol Billet carburetor is 100% wet flow tested to guarantee that all circuits are functioning correctly.



Aerosol billets are available in CFM ratings of 800-900-1000-1100-1200-1400 and 1500 CFM for gas or alcohol. Ratings are at standard 1-1/2 inches of mercury. Normally 800-900 and 1000 CFM are for circle tracks.

As always we are available to consult on dyno test setups, carb selection or other fuel system issues, free of charge.

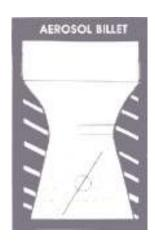
The final new feature of the C&S Aerosol Billet 4150 isn't on the carburetor itself, but is a way of doing business. Our standard guarantee is to repair or replace the unit at our option. This is pretty much the industry standard. Only the new premium Aerosol Billet 4150 (and the aerosol billet dominators) will feature a guarantee not available on other racing carburetors and a 30-day trial. If you don't like it we will buy it back. Period. You decide. Call for details.

As C&S Specialties approaches its 41st year as a carburetor and fuel system specialist, we feel this special Aerosol Billet warranty offers the serious racer an opportunity to try out the latest technology on his vehicle at no risk.

We repeat our unique offer:

"I believe we have a faster carburetor than you are now using...would you like to try one with no obligation?"







AEROSOL BILLET CARBURETORS

Aerosol Billet Carburetors are the latest and the best carburetor technology available. Improved torque and throttle response results from improved fuel distribution to both sides of the butterfly, not one as on stock Holleys®. These new carbs are so good they carry "a guarantee no one else dares make" on a racing carburetor. A 30 day money back guarantee if not satisfied. Call for details. Available in a wide range of CFM styles in 2 and 4 barrel versions, for gas or alcohol, double pumper or vacuum secondary. The Aerosol Billet technology should be the first choice if rules allow. For special rules or applications the full line of traditional carburetors is available. Top of the Line Aerosol Billet Carburetors by C&S incorporates the knowledge gained in over 40 years of professional carburetor preparation. The characteristic qualities that set them apart are: high air flow, unequaled venturi velocity and fuel atomization, low end response and good looks. Features include: bored main bodies with CNC machined Billet venturis installed, Aerosol nozzle discharge, stainless vent tubes, streamlined throttle shafts and completely reworked fuel metering. Available in all fuel types.



For any class that has 1-3/8 Venturi rule that has no booster rule. Has 1-11/16 base. Specify 4, 6 or 8 cylinder.

052750 2 bbl 1.375 Venturi 1-1/16 Gas 552750 2 bbl 1.375 Venturi 1-11/16 base Alcohol



6 cylinders or V-8 required to run 1-3/4 base 2 barrel. This carburetor has all the features of our 4 barrel 900 in a 2 barrel version.

052900 2bbl 1.540 Venturi 1-3/4 base Gas 552900 2 bbl 1.540 Venturi 1-3/4 base Alcohol



For dual quad & small cubic inch applications. Works well with V-6 and mild V-8 applications in Circle Track. Taking Aerosol Billet carburetors to a whole new level.

054550 550 Aerosol Billet Gas 554550 550 Aerosol Billet Alcohol



For any class that has 1-3/8 Venturi rule that has no booster rule. Has 1-11/16 base. Works well on 1/5 mile slow turn tracks with 300-350 ClD. Specify 6 or 8 cylinder.

054750 750 Aerosol Billet Gas 554750 750 Aerosol Billet Alcohol



Unlimited, unrestricted 4 cylinders or V-8's required to run 1-11/16 base 2 barrel. This carburetor has all the features of our 4 barrel 800 in a 2 barrel version.

052800 2bbl 1.440 Venturi Gas 552800 2 bbl 1.440 Venturi Alcohol



Split Billet Dominator unlimited 2 barrel 2" base for unrestricted V-8 2 barrel classes outflows 890 excellent power (Note: special spacer or adaptor required).

052110 Split Dominator 2 bbl 2" Base Gas552110 Split Dominator 2 bbl 2" Base Alcohol



The 650 Baby Billet has a wide torque curve and produces power over a wider range than other carbs. It adapts to different engine combinations and has excellent driveability. By far the best for Road Race, Street & Strip and Circle Track. More information page 19.

AEROSOL BILLET CRATE MOTOR CARBURETOR
650 CFM CUSTOM BUILT FOR THE GM 602 OR 604
CRATE ENGINES! These 650 cfm Aerosol Billet
carburetors are designed for the Circle Track and prepared for the crate motors. Increases seen of up to 20
horsepower. Run the latest and best technology currently
available. C&S Specialties brings you the latest in crate
motor technology. And of course it has our "30 Day
Money Back Guarantee." ** See our website for details
More information on page 19.

054650 4150 650 Baby Billet Gas



Vacuum secondary version of 800 aerosol billet. Secondary's have a pneumatic Jet System and Quick Change spring kit to adjust power for Slick Track or limited tires. Great for IMCA or Wissota Modified.

054800VS 800 Aerosol illet Vac.Secondary Gas 554800VS 800 Aerosol Billet Vac Secondary Alcohol



The 800 has a wide power band and produces more torque on limited motors than any other carburetor. It easily adapts to different engine combinations and has excellent drivability. By far the best carb for IMCA-Wissota modifieds, Road Race, small block boats and small cubic inch heavy drag cars. Big V6 to 350 CID.

054800 800 Aerosol Billet Gas 554800 800 Aerosol Billet Alcohol



Billet venturi 900 has same qualities as 800 with higher flow Best Carb for bigger cubic inch small blocks 380 to 420 in late models, Road Race, heavy Drag Cars and Boats.

054900 900 Aerosol Billet

(Includes new 1-3/4 base) Gas

554900 900 Aerosol Billet

(Includes new 1-3/4 base) Alc



1000 Dominator designed for Big cubic inch small blocks 400 and up. It has excellent throttle response and good top end flow for Drag Cars, circle track, pullers and Big Block Boats.

051000 1000 Billet Venturi Dom Gas 551000 1000 Billet Venturi Dom Alc



1400 Hi Flow Carburetor has 2.125 Butterflies. For Big Cubic inch Big Blocks 500 and up in Drag Racing and Pulling call for recommendation.

051400 1400 Billet Venturi Dom Gas 551400 1400 Billet Venturi Dom Alcohol



The 850 retains all the features of the 800, except it has a 1-3/4 base for increased airflow on top. Good for applications where top end airflow above the 800 is required. 350-380 CID.

054850 850 Aerosol Billet Gas 554850 850 Aerosol Billet Alcohol



1000 Aerosol designed for Big inch Small block 410 and up. Has excellent mid and top end power without sacrificing all low speed response.



1100 Dominator Best Carb for small cubic inch Big Blocks 420 to 520 in Drag Cars, pulling trucks and light boats.

051100 1100 Billet Venturi Dom Gas 551100 1100 Billet Venturi Dom Alcohol



1500 Hi Flow Carburetor has 2.187 Butterflies. For big Cubic inch Big Blocks 500 and up in Drag Racing and Pulling .
Call for recommendation.

051500 1500 Billet Venturi Dom Gas 551500 1500 Billet Venturi Dom Alcohol

BLOW-THRU AEROSOL CARBURETORS

C&S SPECIALTIES DESIGNS, ENGINEERS, AND MANUFACTURES
THE FIRST ALCOHOL BLOW-THRU CARBURETORS
BASED ON OUR TECHNOLOGY AND AEROSOL BILLET DESIGN THEY ARE

Undisputedly The Most Powerful Blow-thru Carburetors On The Planet

We offer all of our Aerosol Billet Carburetors in Blow-Thru* applications. Using gas, E85 or alcohol, we can supply carburetors that can handle boost pressures over 40 PSI.

Power levels over 2500 horsepower. All from a single four barrel!

Anyone can build a carburetor, it takes a thorough understanding of how a fuel system works to make it perform for your application.



AEROSOL BILLET CARBURETOR*

Simple Bolt-On Installation
Custom Built to Your Specification
No Intercooler Required
Horsepower Increases Without
Changing Your Motor
Power Increases of 30 to 150%
easily attainable
Works with high compression engine

Works with high compression engines vailable in Gas, Ethanol or Alcohol







Authorized Dealer

COMPLETE BLOW THRU FUEL SYSTEMS

Cost is far less than injected gas with intercooler and just as consistent as naturally aspirated alcohol. Custom built for your application and horsepower needs.*

LET US BUILD A COMPLETE FUEL SYSTEM FOR YOU.

Whatever your budget, you can still afford the most valuable product we offer: because consulting the C&S Tech Hotline about your application is still FREE. Call today and speak with our Technical Staff.

*C&S 30 Day money back guarantee does not apply to Custom Built Blow-Thru Carburetors.





900 AEROSOL BILLET BLOW THRU ALCOHOL WITH MEGA BOWLS



BLOW THRU ACCESSORIES



















EVPA-OR-PRO Carb Hat 4150 Polished "O-Ring" Pro without divider

EVPA-00 Carb Hat Polished Aluminum "Special" without divider

EVPA-OR-DOM-PRO Carb Hat 4500 Dominator "Polished" Without Divider

1497-1 C&S 1/2" Blow Thru O-Ringed Carb Hat Spacer 4150

1497 C&S 1" Blow Thru O-Ringed Carb Hat Spacer 4150

1497-3 C&S 3" Blow Thru O-Ringed Carb Hat Spacer 4150

1498 C&S 1/2" Dom Blow Thru O-Ringed Carb Hat Spacer

1498-1 C&S 1" Dom Blow Thru O-Ringed Carb Hat Spacer

LARGER SIZES C&S 2", 2-1/2", 3" or larger

1497-OR Carb Hat Replacement O-Ring 4150

Dominator O-Rings for Carb Hat (Specify old or new style)

P8007 C&S Boost Referenced Kit-Regulator to Blow Thru Hat Pre-made line

ready to install

SUPER-PRO ONLY C&S Dual N&S Fuel Bowls-Complete pair without carb C&S Dual N&S Fuel Bowls- with carburetor purchase

4501-BT C&S Boost Referenced Bypass

38512-B0-CS C&S Blow Thru Stud Complete
38512-B0-A C&S Blow Thru Stud Adaptor Only

102418-CS C&S Replacement Blow Thru Powervalve Jet Kit (6 Sizes 4 each)

25R595-35-BT C&S Blow Thru Powervalve-each (Replace Annually)

16R451A-PRO C&S Blow Thru Floats-each

100710-CS End Plate Blow Thru Carburetors with McClintic Style Fuel Bowls, Includes

2 end plates, O-Rings and SS Hex Screws

DESIGNED TO HANDLE TODAY'S HIGHEST FLOWING ELECTRIC PUMPS 500GPM
4510 1/2" Blue Bypass 8-10 psi Boost Referenced
4511 3/4" High Flow Boost Referenced Bypass

4000-HO C&S BELT DRIVE FUEL PUMP-includes Pump and most Mounting Kits

(See page 19 for more info)

4001-SBC C&S Belt Drive Pump Mounting Kit SBC
4001-BBC C&S Belt Drive Pump Mounting Kit BBC
4001-BM C&S Belt Drive Pump Mounting Kit BM
4001-SBF C&S Belt Drive Pump Mounting Kit SBF
4001-SBP C&S belt Drive Pump Mounting Kit SBP

TOOL STEEL PREMIUM QUALITY MECHANICAL FUEL PUMPS Nothing Better Out There

4120S 6 Valve Mechanical Pump
4120S-HD 6 Valve Mechanical Pump Gas
4230B-HD 6 Valve Mechanical Pump BBC
4230B 6 Valve Mechanical Pump BBC Alc
4230F Windsor Mechanical Pump Alc

4230S-HD 6 Valve Mechanical Pump Heavy Duty (230 GPM)

MAXIMUM FLOW CARBURETORS

Maximum Flow Carburetors are modified for unlimited engines with ported heads or intake high compression or higher working RPM range to take full advantage of the carburetor's potential, to achieve the engine's maximum torque and horsepower. All out racing applications where rules do not allow Aerosol Billets. Usually specifying only Holley® boosters allowed and type of fuel. Particularly effective on big cubic inch motors. Includes the following features: milled choke-horn, stainless vent tubes, matched and polished venturis, contoured or reworked entry angles for higher flow, reworked metering system, streamlined throttle shafts, balanced booster draw, and steel button-head butterfly screws.



Billet technology in a Rochester 2 bbl. 1.50 Venturi, 1-3/4 base. Highest flow available in a Rochester 2 bbl.



For modified engines that require OEM 2 barrels with no size restrictions.

05BR150 Billet Roch 2 bbl 1.50 venturi 1-3/4 base Gas

05R112 1-1/2 Bored -3/4 base Gas



For Modified 4 cylinder engines that need low end and have no restrictions on venturi or baseplate size.



55R112

For modified 6 cylinder and V-8 engines that are required to run 500 2 barrels with no restrictions on venturi or base plate size.

1-1/2 Bored Rochester 1-3/4 base Alc

057448 7448 350 2 bbl 1-11/16 base Gas 557448 7448 350 2 bbl 1-11/16 base Alc 054412 4412 500 2 bbl, 1-3/4 base Gas. 554412 4412 500 2 bbl, 1-3/4 base Alc



The ultimate for classes limited to a 2 barrel with no restrictions. Excellent low end response and unmatched top-end power make this the best 2 barrel in the country. Works great on modified 6 cylinders and all cubic inch V-8's.



For high horsepower small blocks 330 to 420 cubic inch has wide power and torque curve with good top-end. Good choice for Pro-street, drags, dirt or asphalt late model, and unlimited, dirt or asphalt modified. New HP core with symmetrical bores and 1-3/4" base.

05C890 4412 C&S 890 2 bbl 2" base Gas 55C890 4412 C&S 890 2 bbl 2" base Alc 0580498 750 HP 1-3/4 base Gas 5580498 750 HP 1-3/4 base Alc



For big cubic inch small block or smaller cubic inch big blocks 400 to 450 to get maximum midrange and top-end power on drag cars, pullers and boats.



For Drag and Puller use only where the 0541000 is outlawed. Retains Holley Boosters. Uses 1.700 Venturis with 1.850 base for maximum airflow from a modified Holley design.

054781 4781 850 4 bbl 1-3/4 base Gas 554781 4781 850 4 bbl 1-3/4 base Alc

0541100 1100 4 bbl 1.850 base Gas

PARABOLIC SHEAR CARBURETOR



The Parabolic Shear carburetor incorporates the best of two designs by using the look of a traditional booster nozzle and the functionality of the aerosol shear nozzle. The parabolic shear nozzle works by its ability to control air fuel ratio and fuel vaporization. The parabolic entry angle accelerates and straightens the air while the shear wall breaks up the fuel for vaporization. These two factors along with venturi shape combine to produce a carburetor that is not only powerful but also very drive-able. For high horsepower small blocks 330 to 420 cubic inch, has wide power and torque curve with good top end. For Pro-Street, dirt or asphalt late model and unlimited, dirt or asphalt modified. Custom built for your engine combination. Symmetrical bores, 750 HP 1-3/4" throttle plates/base, modified venturi, progressive secondary's, dual 30cc accelerator pumps, four corner idle, screw in air bleeds, parabolic

shear boosters, and stainless steel throttle plates. Can be calibrated for gas, alcohol or E85.

0580496 750 1-3/4 Base Max-Flo Gas 5580496 750 1-3/4 Base Max-Flo Alc

MODIFIED FLOW CARBURETORS

Modified flow carburetors are improved in airflow and metering areas to increase horsepower and torque on modified engines which cannot use the full potential of a maximum flow carburetor. Because of restricted head or intake sizes, lower working RPM range, smaller cubic inch engines and cams or compression which are not all-out. Where rules allow modification, bores are slightly enlarged to match up airflow. Features include: balanced booster draw, milled choke-horn, optional stainless vent tubes, matched and polished venturis, reworked metering and stainless steel button-head butterfly screws.



Street Stocks, Hobby Stocks, and Pro Stocks which require OEM intakes and carburetors.

03R138 1-7/16 Rochester 2 bbl Gas 53R138 1-7/16 Rochester 2 bbl Alc.

Custom Built For Your Application and Wet Flowed For Performance



For 4 cylinder engines that need good low-end.

037448 7448 3.50 2 bbl Gas



Modified 6 cylinder engines with 4 barrel intakes and small cubic inch V-8's 280 to 350 which require extremely good low-end and throttle response.

034777 4777 650 4 bbl Gas 534777 4777 650 4bbl Alcohol



For Econo limited V-8 engines 340 to 410 cubic inch for overall performance increase. Good choice for modified street or drag cars, Econo dirt late models, IMCA or Wissota modified.

034779 4779 750 4bbl Gas 534779 4779 750 4bbl Alcohol



Modified 4 cylinder engines or 6 cylinder and V-8 that are required to run 500 2 barrels that can have modified venturis.

034412 4412 500 2 bbl Gas 534412 4412 500 2 bbl Alcohol



For limited V-8 cars 340 to 410 cubic inch. Carburetor has an exclusive "pneumatic vacuum secondary jet system" and quick change spring kit on secondary's. This allows a wide tuning range to meet horsepower and traction demands on varying track conditions. Good for IMCA & Wissota Modifieds.

033310 3310 750 4bbl Vac. Secondary Gas 533310 3310 750 4bbl Vac Secondary Alc



For modified big cubic inch small block or smaller cubic inch big blocks 400 to 450 for overall performance increase on. drag cars, pullers and boats.

034781 4781 850 4bbl Gas 534781 4781 850 4bbl Alcohol

BALANCED FLOW CARBURETORS

Balanced Flow Carburetors are for restricted classes which require unmodified, stock appearing or unaltered venturi and base plate/bore sizes. They have balanced and aligned boosters and reworked metering for improved power throughout the RPM range. Use carburetor number you are required to run, such as 014412 for a 4412 500 2 barrel, which will pass local or NASCAR style plug gauge checks of the venturi and base-plate bore.



Street Stocks, Hobby Stock and Pro Stock which require OEM intakes and carburetors.



Street Stocks, Hobby Stock and Pro Stocks which require OEM intakes and carburetors.



For limited V-8 cars 340 to 410 cubic inch. Carburetor has an exclusive "pneumatic vacuum secondary jet system" and quick change spring kit on secondaries. This allows a wide tuning range.

013310 3310 750 4bbl vacuum sec. Gas 513310 3310 750 4bbl vacuum sec. Alc



Modified 4 cylinder engines or 6 cylinder and V-8 that are required to run 500 2 barrels that cannot have modified venturis

014412 4412 500 2bbl Gas 054412 4412 500 2bbl Alc



Newest style NASCAR rules 390 HP casting. All the precision, all the tricks necessary to compete at a far lower cost than competitors are offering.

0180507 390 4bbl HP series Gas 5180547 390 4bbl HP series Alc



Modified 6 cylinder engines with 4 barrel intakes and small cubic inch V-8's 280 to 350 which require extremely good low-end and throttle response.

014777 4777 650 4bbl Gas 514777 4777 650 4bbl Alc



For 4 cylinder engines that need good low-end.

017448-IMCA 7448 350 2bbl Gas 517448-IMCA 7448 350 2bbl Alc



Old style NASCAR rules 390 4 bbl. <u>Very</u> precise. Use where rules require or small cubic inch displacements such as 4 cyl or V-6.

016895 6895 390 4bbl Gas



Moderate cost and precision for smaller engines. Recently won Pikes Peak Hill Climb in a 4 cyl Fontana powered open wheel car. Nice moderate cost 2-4 drag set up for small V-8 powered vehicles.

014776 4776 600 4bbl Gas 514776 4776 600 4bbl Alc



For Economy limited .V-8 engines 340 to 410 cubic inch for overall performance increase. Good choice for modified street or drag cars, Economy dirt late models, IMCA or Wissota modified.

014779 4779 750 4bbl Gas 514779 4779 750 4bbl Alc





The 650 has a wide torque curve and produces power over a wider range than other carburetors. It adapts to different engine combinations and has excellent drive-ability. Improved torque and throttle response results from Improved fuel distribution. For gas or alcohol, double pumper to vacuum secondary. A carburetor by C&S incorporates the knowledge gained over 40 years of professional carburetor preparation. The characteristic qualities that set them apart are: high airflow, unequaled venturi velocity, fuel atomization and low-end response. Features include: bored main bodies, C&S nozzle discharge, stainless steel vent tubes, streamlined throttle shafts and completely re-worked fuel metering 602/604 Crate Motor.

0180541

650 4bbl Balanced Flow

CARBURETOR ACCESSORIES

We are constantly adding to our carburetor accessory inventory. We carry most items in stock. Can't find what you are looking for? Give us a call or email us at info@candsspecialties.com.



1306 Dom 1" open spacer 1313 Dom 1" 4-hole spacer 1314 Dom 1" 4-hole spacer bored 2.125 1315 Dom 1" open phenolic for 1400

1322 Dom Spacer 1/2" open 1323 Dom Spacer 1/2" 4 hole



1300 1" 750 Powercone Carb Spacer For 4150

1327 4 bbl 1/2" 4-hole phenolic 1328 4 bbl 1/2" open phenolic

1301 4 bbl 1" open spacer

1303 4 bbl 1" 4-hole spacer 1326 4 bbl 1" open phenolic



1302 4 bbl 2" open spacer 1329 4 bbl 2" 4-hole spacer 1308 2 bbl 1" 2-hole phenolic 1331 2 bbl 2" 2-hole phenolic 1317 2 to 4 bbl quadrajet phenolic



1309 Dominator 2 bbl to 4 bbl adaptor



1937 2 bbl to 2 bbl adaptor 1304 2 bbl to 4 bbl adaptor universal 1307 2-4 bbl phenolic slider adaptor 1310 2-4 slider w/exit radius 1311 2-4 slider Rochestor w/exit radius



1305 2-4 adaptor machined for 890 aluminum 1312 2-4 slider for 890 1334 2-4 slider for 890 w/ exit radius* *For unbored 2bbl or 4bbl manifolds




Fits C&S Dual N&S Bowls

EV-TL-1 Ford Throttle Bracket EV-TL-GM Chevy Throttle Brkt



543-3 C&S Wide Open Throttle Switch



100710-CS Replacement end plate For McClintic Fuel Bowl Includes: Clear end plate, All O-Rings, Stainless Hex Screws



5-1/8 flange 14x4 drop base air cleaner w/ washable element
 5-1/8 flange 14x6 drop base air cleaner w/ washable element
 1441 14x4 air filter element

1447 7-5/16 flange 16x4 air cleaner element
1441 14x4 air filter element
1467 7-5/16 flange 14x6 air cleaner w/ washable element
1461 14x6 air filter element
1477 Dominator 7-5/16 flange 16x4

1477 Dominator 7-5/16 flange 16x4
custom dropbase air cleaner
with washable element c
clearance for Magneto
(1-1/2" drop) no bottom lip
1478 16" Dominator aluminum

top & bottom Only -Notched

1462 16x4 air filter element
Washable

1479 16" unmodified top & bottom for 1477

1492 Dominator o-ring air cleaner spacer 7-5/16 (pictured) 1/2"
1493 2 or 4 barrel o-ring air cleaner spacer 1/2"

Call for Custom Spacer Sizes
**See Page 9 for Blow Thru Carb accessories



Spun alum carb cover Dom
 O-ringed billet carburetor cover- spun aluminum
 O-ringed air cleaner flange adaptor

EV-TL-SPRING Black Anodized
Throttle Springs for bracket
EV-TL-SPRING-STIFF Chrome Springs
for throttle Bracket-Stiffer

110-12 Holley Air Cleaner Kit



1

100001 40 Degree Aluminum Swivel Water Neck O-Ring ALL80210 Fuel Gauge 0-15 PSI 1-1/2"

CARBURETOR CASES



PROTECT YOUR INVESTMENT

8610 Howe Carburetor Storage/Shipping
Case Black Heavy Duty

8611 Dominator Carburetor
Storage/Shipping Case

ULTRA LIGHT FUEL FILTER

Universal can mount in any position. Can be used on suction or pressure side of pump. Low pressure loss. Large effective screen area, over 19 square inches. Less than 1/4 lb. Pressure loss at sufficient flow for 1000+ horsepower. No tools are required and fuel line fittings need not be disconnected to check filter or to remove it for cleaning. Large buttress threads on top bowl connection prevent cross threading. Threads cannot be stripped out. Has captive gasket. Material: Buna-N is standard. Entire unit is fully compatible ble with gas or alcohol fuels. Working pressure rating is up to 80 PSI. Filter is stainless steel. Material of housing and bowl is 6-6 nylon. Note: 6-6 nylon is used for injector fuel rails and other high pressure under hood fuel systems. Weight of 166 grams is less than 1/3 the weight of competitive units. Modern materials, design and production techniques result in consistent high quality and lower cost.



2150-CS Ultra Light Fuel Filter

Replacement Parts:

2150-FS Ultra Fine Stainless Steel Filter Screen

2150-OR O-Ring Buna-N Gasket

WIDE OPEN THROTTLE SWITCH

C&S now offers a kit that is securely attached and dependable.

C&S BELT DRIVE FUEL PUMP 1500HP





CUSTOM EPOXY COLOR COATINGAVAILABLE ON ALL C&S PRODUCTS.

Belt driven fuel pumps were developed to solve fuel delivery problems of high horsepower engines burning alcohol. However they can work very well on race engines burning gasoline. They have several important features that make them ideal for gasoline or alcohol racing applications. First because pressure and flow are directly related to how fast the pump is spinning. At low RPM such as idle or caution flags, fuel pressure and flow will be low. Conversely when engine RPM and load is high, under maximum power situations, the pump spins faster and fuel flow and pressure increase proportionately. This combination of low pressure at low speeds and much higher pressure at high speed is absolutely necessary for high horsepower engines on alcohol. High efficiency positive displacement alcohol unit will pump 1800 pounds per hour at 10 psi. Compact billet aluminum body and brackets, stainless steel main shaft, low friction ball bearings, high pressure, CNC billet aluminum housing. All parts are anodized or gold dichromate cadmium plated.



CARBURETOR SMALL PARTS

WE ARE THE MIDWEST 'S LARGEST HOLLEY® PERFORMANCE CARBURETOR REPLACEMENT PARTS DEALER. WE CARRY OVER 2800 PART NUMBERS IN STOCK. DON'T SEE WHAT YOU ARE LOOKING FOR? Give us a call. **

CARRY OVER	2800 PARI	NUMBERS IN STOCK. DON'T	SEE WHAT YOU	ARE LOUKIN	ig for? give us a call. * *
00	22R40 122HP part number	Holley Jet #57 thru #100 Big Jets 5/16-32 sizes .101250 followed by jet size Example:	-	59R91-CS	Vent Baffle Set includes 2 baffles, 2 drive pins
	22R40-83 fo 114JE	or #83 Holley Jets Jet Extension SS Slip-on	M	15R40-CS	Idle mixture screw set: 2 screws,2 cork seals
I De	115JE 51632JE-CS	Jet Extension1/4-32 (small jet) Jet Extension 5/16-32 (Big jet)	M	5R854-ALC-CS	Accelerator nozzle screw set Alcohol-
a	18R-135A	110 Needle & Seat Assy	A.F.		
	18R297K	130 N&S Rubber Tip	22	5R854K-CS	Accelerator nozzle screw set-Gas
A6 -	150-1CS	150 N & S Assy Alcohol	00		2 screws and gaskets
8 28	130-1CS 34-7C	130 N & S Assy- Viton Needle & seat Hardware Kit Includes: 2 adjusting nuts, 2 lock	28	21R572	Accelerator nozzle each (straight type): state size specify size when ordering
00	8C621SN-CS	washers and gaskets Nylon needle and seat gasket set: 2 nuts, 2 gaskets		21R726	Accelerator nozzle each (anti- pullover type) Specify size when ordering
THE PERSON NO.	8R1909K	, •	00	8C1597N	Nylon power valve Gasket /each
		6425 2 bbl metering gskt			
	8R1910K 8R1907K	6425 2 bbl fuel bowl gskt Double pumper 4 bbl / 500 2 bbl	00	7R225-CS	Sight plug set—2 sight plugs, 2 gasket
The same	0040441/	metering gasket		5-239-243	Vacuum tube cap set:
	8R1911K	Double pumper 4 bbl/ 500 500 2 bbl fuel bowl			2-3/16, 1-1/4, 2-3/8
0-0	25R591-35	Powervalve 3.5 HG	117077	5R552	Fuel bowl screw: 2-1/2" each
(6)	25R591-45	Powervalve 4.5 HG	1980/	5R552-2	Fuel Bowl Screws 3-1/4" each
	25R591-50	Power valve 5.0 HG	-	5R552-4	Fuel Bowl Screw 4" each
	25R591-65	Powervalve 6.5 HG		34R11341-1	Primary fuel bowl 4150*
	25R591-85	Power valve 8.5 HG		34R11361-1	Secondary bowl 4150*
	25R595-65	Hi Flow power valve 6.5 HG		34R4652	Secondary bowl: 3310*
		Hi Flow power valve 8.5 HG	and the	34R2183-CS	30cc pump assembly: housing,
		9 for Blow Thru Powervalves	- 50	34R2774-CS	spring, dilaphragm & screws 50cc pump assembly: housing,
-	35R342A	30cc diaphragm	O PO Miles	4.47000	spring, diaphragm & screws
	35R1074A	50cc diaphragm		14R836	Transfer Tube O-Ring pair
	23R468	Accelerator pump check valve	-	0007444	20
	•		-Ann	63R741A	30cc pump arm
8888	8C657N-CS	Nylon fuel bowl screws Gaskets 8pc		63R833A	50cc pump arm
HOLES CO.	•		- C	41R664 41R330	50cc Pump cam 30cc Pump cam
0000			E E	**Other sizes a	-
8888	8R657-CS	Standard paper fuel bowl	-	011101 01200 0	
0000		screw gasket set 20 pc.	_	9R215	1-11/1 butterflies pair
			A	9R172	1-11/16 butterflies pair
	16R420A	Holley Float brass		9R173	1-11/16 butterflies pair
	16R587A	Holley Float duracon		9R180	1-3/4 butterflies. pair
	16R451A	Holley Float nitrophyl		9R180V	1-3/4 butterflies, SS pr
	16R451A-N	Holley Float nitrophyl -notched		9R326	1-3/4 butterflies SS pr
The second secon	21-760A	Rochester 2 bbl float		9R354V	1.68050" Throttle Plate, SS/pr
	**See	Page 8 for Blow Thru Floats			



10R1808A 500 2 bbl throttle shaft* 10R1795-6AM 390 4 bbl throttle shaft* 10R2264-3AM 650-850 throttle shaft* * Thinned shafts extra



20-59 Vacuum secondary diaphragm spring quick change kit
 20-13CS Vacuum secondary spring pak
 35R235AK Vacuum secondary diaphragm





Please sp	ecify when ordering: Gas or
Alcohol?	Do you need thinned shafts?
112-2	500 2 bbl base-plate
	Assembly**Gas
112-2A	500 2 bbl base-plate
	Assembly**Alcohol
112-4	500 2bbl Base-plate
	Assembly 1-3/4
112-23	390 4 bbl base-plate
	Assembly**Gas
112-23A	390 4 bbl base-plate
	Assembly** Alcohol
112-18	650-800 4 bbl base-plate
	Assembly**Gas
112-18A	650-800 4 bbl base-plate
	Assembly—Alcohol
112-19	850 4 bbl base-plate
	Assembly—Gas
112-19A	850 4 bbl base-plate
	Assembly**Alcohol
112-20A	650-800 Billet red baseplate
	Assembly** Alcohol
112-23	90 4bbl Base-plate
	sembly Gas
	-



8902ML Micro switch 890 Alcohol 2 bbl

8902S2 Solenoid C&S 890



1901-CS Secondary Drag Link Progressive

1902-CS Secondary Drag Link 1 to 1



GASKETS
1947 Rochester to manifold gasket
1948 2 bbl to manifold gasket
for 350

1949 2 bbl to manifold gasket 1950 2 bbl to manifold gasket for 890

4 bbl to manifold gasket (open)4 bbl to manifold gasket (4

hole)
1956 Quadrajet Manifold Gasket
Dom to manifold

1958 Dominator to manifold gasket Open

Gasket Split Dom to 4150 Phenolic spacer

We are the Midwest's Largest Stocking Dealer of Holley® Performance Racing Parts.

Don't see what you need? Give us a call.

FUEL SYSTEM PLUMBING PARTS

AN	Metal Tube	Thread
Size	O.D.	Size
2	1/8	5/16-24 SAE
3	3/16	3/8-24 SAE
4	1/4	7/16-20 SAE
5	5/16	1/2-20 SAE
6	3/8	9/16-18 SAE
8	1/2	3/4-16 SAE
10	5/8	7/8-14 SAE
12	3/4	1-1/16-12 SAE
16	1"	1-5/16-12 SAE
20	1-1/4	1-5/8-12 SAE
24	1-1/2	1-7/8-12 SAE
28	1-3/4	2-1/4-12 SAE
32	2"	2-1/2-12 SAE

We can plumb your complete fuel line setup with your new carburetor, log & pump. We stock a full line of plumbing parts for your needs.

1959

Pipe	Threads	Theoretical	Closest
Thread Size	Per Inch	I.D. of Fitting.	AN Fitting.
Size			
1/16"	27	1/16"	
1/8"	27	1/8"	4
1/4"	18	1/4"	6
3/8"	18	3/8"	8
1/2"	14	1/2"	10
3/4"	14	3/4"	12
1"	11-1/2	1"	16
1-1/4"	11-1/2	1-1/4"	20
1-1/2"	11-1/2	1-1/2"	24
2"	11-1/2	2"	32

^{**} Thinned shafts for baseplates extra: 4bbl 2 shafts 2bbl 1 shaft

C&S FUEL SYSTEM REBUILD KITS



All rebuild kits are available with paper gaskets. (one time use)

or

You can upgrade to nylon gaskets for \$10.00 additional in price.
(Use many times)

Please specify when ordering.



Your kit not listed?. We carry a complete line. Give us a call.

Part No.	List #	Description	Part No.	List #	Description
R41850	1850	600 vacuum secondary	R4A1050	8082	C&S Alcohol 1050 Dom
R4600	4776	600 4 bbl	7320		C&S Alcohol 1150 Dom
R4750	4777	650 4 bbl	R4A1053 9375	8896	3 circuit Dominator 3 circuit Dominator
	4778	700 4 bbl		000	
	4779	750 4 bbl	15464B	C&S	Roch 2 bbl 1-3/8 or bored 625
	4780	800 4 bbl	R2350	7448	350 2 bbl
R4850	4781	850 4 bbl	R2500	4412	500 2 bbl
	8082	1050 Dominator			C&S 890
	7320	1150 Dominator	R2650	6425	650 2 bbl
R41053	8896	3 circuit Dominator			C&S 890
K41055			R2A500	4412	C&S Alcohol 500 2 bbl
	9375	3 circuit Dominator			C&S Alcohol 890 2 bbl
	9377	3 circuit Dominator	R2A650	6425	C&S Alcohol 650 2 bbl
R4A750	4777	C&S Alcohol 650 4 bbl		**	***Call for 890 Rebuild Kits
	4778	C&S Alcohol 700 4 bbl			
	4779	C&S Alcohol 750 4 bbl	You will no	ed the lis	st # from Main Body or the C&S Serial Number)
	9645	Holley Alcohol 750 4 bbl	(100 Will 110	ou the his	" Hom Main Body of the ode containtainson,
C 1	R2J04	Jet Change Kit fits all			
		double pumper 4 bbl & 500 2bbl			

REBUILDS & MODIFIEDS

We clean all steel parts and re-plate with gold dichromate finish. We use non-stick gaskets, nylon external gaskets, performance power valves, throttle shafts are machined and bushed with Teflon bushings, castings are cleaned and dichromate treated to make your carburetor look like new. Components such as floats, pump arms, etc. are not included in the standard rebuild but are in stock. Not sure what you need, you pay shipping only and we will give you an estimate of repairs at no additional charge.

When sending carburetors or other products to C&S Specialties to be modified or rebuilt, please print and complete our <u>form</u> found on our website under Rebuilds. Please specify whether phone number is day or evening and provide a brief description of work to be performed. Please include general specifications of intended use, because many C&S products are custom-built to customer's application. Generally the most important specifications are type of racing (i.e., drag, oval track, short track, super speedway, road racing, tractor pull), approximate weight of car, size of engine, RPM range, and type of transmission. Extremely detailed information is usually not required.

BELT DRIVE FUEL PUMP DESIGNED TO BE USED WITH CARBURETORS

Belt driven fuel pumps were developed to solve fuel delivery problems of high horsepower engines burning alcohol. However they can work very well on race engines burning gasoline. They have several important features that make them ideal for gasoline or alcohol racing applications. First because pressure and flow are directly related to how fast the pump is spinning. At low RPM such as idle or caution flags, fuel pressure and flow will be low. Conversely when engine RPM and load is high, under maximum power situa-



tions, the pump spins faster and fuel flow and pressure increase proportionately. This combination of low pressure at low speeds and much higher pressure at high speed is absolutely necessary for high horsepower engines on alcohol. High efficiency positive displacement alcohol unit will pump 1100 pounds per hour at 10 psi. Compact billet aluminum body and brackets, stainless steel main shaft, low friction ball bearings, high pressure, precision injection molded aluminum housing. All parts are anodized or gold dichromate cadmium plated. No rough sand castings. Complete system consists of pump and bracket assembly, engine mount bracket, pump pulley, crankshaft pulley, crank drive mandrel, belt, bolts and hardware. Plus for a limited time you will receive with the pump purchase a C&S pressure sensitive belt drive bypass and the new C&S billet check valve which cost over \$130.00 extra in other kits, at no charge.

P/N 4000-HO Pump Only - Alc or Gas (Includes most Mounting Kits) **See page 22

C&S SLIDER FUEL LOG



A BETTER DESIGN

The C&S Slider Fuel Log allows the front or rear fuel bowl to be removed and re-installed without removing the log. Our new telescoping design allows the <u>Slider Fuel Log to adjust to fit "any carburetor"</u>. The C&S Slider Log is available in three sizes.

P/N 4604-S fits any 4150, 4160 or Demon Carburetors

P/N 4605-S fits Dominators and King Demons includes Log & Fitting Kit (P/N P8010 or P8011fitting kit) with an extra O-Ring.

P/N 4604-CS fits C&S Blow Thru Carburetors with C&S Bowls. includes Log and fittings (with P8009 fitting kit)

For more information Page 23



DUAL PRESSURE BYPASS FOR METHANOL

SIMULATES BELT DRIVE FUEL PRESSURES

PROVIDES 1-3 P.S.I. @ IDLE 9-12 P.S.I. @ WOT

REDUCES OVER FUELING WHILE DECELERATING

ALWAYS HAVE COOL FUEL AT THE CARBURETOR

REDUCES NEEDLE AND SEAT FLOOD OVER

P/N 4515-S Dual Pressure Bypass for Methanol-4150 P/N 4516-S Dual Pressure Bypass for Methanol-Dominator

Fuel is already moving, so system is not affected by launch G-forces. Significant performance increase in engines over 500 horsepower.

6 JET/ 8 JET CONVERSION (P/N 0021)

C&S Developed Technology to equalize air fuel mixture in four barrel racing manifolds. Chevy small blocks run lean on #3 and #5. Small block Fords and big block Chevy's run lean on the four corner cylinders. The 6 Jet Modification allows jetting each cylinder. It is no longer necessary to run entire motor too rich to avoid burning lean pistons. Drive-ability and off the corner throttle response is dramatically improved, combined with top end dyno observed horse-power. Although this problem is caused by the manifold, the solution is totally in the carburetor, which is never included in an engine claim.. Can be considered cheap engine insurance.



The Best Kept Secret in Racing PREMIUM "CRATE MOTOR" TECHNOLOGY

The 650 HP Max-Flo has a wide torque curve and produces power over a wider range than other carburetors. It adapts to different engine combinations and has excellent drive-ability. The latest and the best carburetor technology available, improved torque and throttle response results from improved fuel distribution. Call for details. For gas or alcohol, double pumper or vacuum secondary.

Carburetors by C&S incorporate the knowledge gained in over 36 years of professional carburetor preparation. The characteristic qualities that set them apart are: high airflow, unequaled venturi velocity and fuel atomization, low-end response.



Features include: bored main bodies, C&S nozzle discharge, stainless vent tubes, streamlined throttle shafts and completely reworked fuel metering. The 650 has a wide torque curve and produces power over a wider range than other carburetors. It adapts to different engine combinations and has excellent drive-ability. By far the best for your 602/604 Crate Motor.

0180541 Max-Flo 650 Carburetor

NOTHING BETTER OUT THERE

TOOL STEEL PREMIUM QUALITY MECHANICAL FUEL PUMPS C&S DESIGN ADDRESSES PROBLEM AREAS OF PREVIOUS 6-VALVE PUMPS

HIGH STRENGTH CASTINGS: Exclusive casting design adds material 7 places to eliminate cracking, breakage, waviness and leakage.

CORROSION RESISTANCE: Castings are bead blasted and alodine treated. Then color coded with baked catalyzed coating.

VALVES: 6 C&S High Flow pumping valves, combined with internal porting are proven to deliver twice the fuel flow.

DIAPHRAGM: All other pumping diaphragms are stamped from flat sheet stock. The convoluted (stepped) replacement doesn't require stretching, eliminating leaks and elongated bolt holes. Less stress to the diaphragm itself means much longer life.

DRIVE SPRING: Single spring replaced with two stainless alloy springs to lower stress and improve reliability.

INTERNAL PUMP ARM: CNC milled from high strength 0-1 tool steel, then hardened and ground. All other brands use stamped low strength steel with no precision milling or grinding.



FACTORY TESTED

PUMP ARM BUSHING: Low strength bushing prone to breaking replaced with a A-2 high strength tool steel precision part.

VERTICAL PUMP SHAFT: Premium A-2 air hardening tool steel, Swiss CNC machined, smooth center less ground shaft. Creates an ideal surface for the new double lipped oil seal. On the pivot end a hardened and ground pin pivots in a precision pocket. Previously two raw stamped steel edges created pivot point. Rough shaft made oil seal prone to leak.

P/N 4230S-HD 6 Valve Mechanical Pump Heavy Duty (230 GPM) Alc

P/N 4120S 6 Valve Mechanical Pump Gas P/N 4230B 6 Valve Mechanical Pump BBC

WE BUILT OUR FIRST ETHANOL CARBURETORS 26 YEARS AGO FOR THE NEBRASKA HIGHWAY PATROL.



Ethanol is a biodegradable fuel additive produced from corn. E85 is an alternative fuel produced by blending 85% ethanol and 15% gasoline. It is a clean-burning, domestically produced, renewable fuel that contributes to decreased dependence on imported oil. During the increases in fuel prices many racers are looking for a cheaper alternative fuel that still has high octane for high power output. Will develop more horsepower than 100% gasoline racing fuel. All our carburetors can be built to your engine specs to run on ethanol. Call for more information and pricing.

Convert your C&S Gas Carburetor to E85

Page 22

Call our Sales Dept for selection assistance 636-723-4996 or visit us at candspecialties.com

_ PUMPS & PARTS



4000-HO C&S Belt Drive Pump only Alc or Gas New Style Choose one of the following mounting kits based on your application.

Dist Diods Oboug Mar VIT
Big Block Chevy Mtg KiT
C&S -BERT Belt Drive Fuel Pump
Mt & Drive-BERT Fuel Pump & Air Pump
Mt & Drive-BERT_Air Pump
SBC Block Mount Kit
Block & Drive Kit-Block Mt BBC
C&S Belt Drive Pump Kit-Mopar
C&S Belt Drive Pump Kit-SBC
C&S Belt Drive Pump Kit-SB Ford
Belt Drive Brkt for 4000-HO
Pump Backing plate w/out hole
Pump backing plate w/hole
Minor rebuild kit belt drive pump Gas or Alc

PULLEYS & MANDRELS

4020	16 Tooth Crank Pulley
4021	32 Tooth Pump Pulley
4021-AP	32 Tooth Air Pump Crank Evac Pulley
4022	24 tooth Pulley-C&S-3-1/8
4023	36 Tooth Ron's Pulley
4023-AP	36 Tooth Modified Ron's Pulley
4024	14 Tooth Crank-Gilmer Pulley 1"
4013	Crank mandrel, bolt, washer BBC
4014	Crank Mandrel, custom machined
4015	Crank mandrel, bolt, washer Ford
4019	Crank pulley 18 teeth

CUSTOM BUILT MANDRELS 6" Call for pricing

BELTS	
202L	Belt 202
210L	Belt 210
225L	Belt 225
3001	Belt 300
320L	Replaced by 322L
322L	SB belt 322
345L	BB belt 345



4030

PUMP MOUNTING KITS-BELT DRIVE-RON'S

4001-SBC	SB Chevy belt drive kit
4001-LM	SB Chevy Late Model belt drive kit
4002	SB belt drive fuel pump only-Ron's* Size "0"
4003	BB belt drive fuel pump only-Ron's* Size "0-1/2"
4004BTGP	Twin Gear Pump size "1"-Ron's*
4005BTGP	Twin Gear Pump size "1-1/2"-Ron's
4006BTGP	Twin Gear Pump size "2"-Ron's* *includes pump drive and mount
4021	Pump Pulley 32 Tooth
4025	SB pump mount (high)
4026	SB pump mount (low)
4027	BB pump mount (high)
4028	BB pump mount (low
4029	Ford pump mount (universal)

Fuel pump drive



,	4120S	SB 6 valve Mechanical Pump 120 GPM GAS
	4120S-HD	SB 6 valve Mechanical Pump 120 GPH Heavy Duty -GAS
	4 120S-HD	Boost Referenced
	4120B	BB Chevy Mechanical Pump 120 GPH GAS
	4120B-HD	BB Chevy Mech Pump 120 GPH HD-GAS
	4120F	Windsor Ford Mechanical Pump-GAS
	4230S	C&S Mod 6 valve Mechanical Pump- ALCOHOL
	4230S-HD	C&S Mod 6 valve Mech Pump-ALC HD-230 GPM
	4230B	C&S 6 valve Mechanical Pump ALCOHOL
	4230B-HD	C&S 6 valve Mechanical Pump ALCOHOL- HD
	40205	
	4230F	Windsor Ford 6 valve Mechanical ALCOHOL

PUMP REPLACEMENT PARTS & REBUILD KITS 6 Valve Pumps must be sent in for rebuild-special tooling required.

4402	Rebuild kit 6 valve 120 GPH
4403	Rebuild kit C&S mod 6 valve Pump
0030	Labor/rebuild/update Mechanical Pumi



Designed to handle today's highest flowing electric pumps 500 GPH

4510 1/2" Blue Bypass 4511 3/4" High Flow Boost Referenced 50-100 PSI

BYPASS/REGULATOR



4501 **Pressure Sensitive Fuel Bypass for** Mech. or 6-valve Gas 4501-G **Pressure Sensitive Fuel Bypass for Mechanical or 6 Valve Alc** 4502-50 **Pressure Sensitive Fuel Bypass Belt Drive Gas** 4502-50G **Pressure Sensitive Fuel Bypass Belt Drive Alcohol for C&S Only** 4502-72G **Pressure Sensitive Fuel Bypass Alc** 4501-R Labor for us to rebuild a 4501 4502-50-R Labor for us to rebuild a 4502-50 or 50G 4502-72-R Labor For us to rebuild a 4502-72 or

4502-72G 4404-G

Pressure Sensitive Bypass Rebuild Kit



4301 **Light Fuel Pump rod** 4302 Light Fuel Pump rod 1/16 longer (1/16 longer than stock)

TECH TIP:

90% OF ALL "CARBURETOR" PROBLEMS ARE IGNITION RELATED. PLEASE CONSULT OUR TECHS ABOUT YOUR IGNITION SYSTEM.

Another New Design from the Fuel Experts at C&S Specialties



C&S SLIDER FUEL LOG

4604-S 4BBI Slider Fuel Log 4150

with P8010 Fitting Kit-Standard bowls

4604-CS 4bbl Slider Log C&S Fuel Bowls 4150

With P8009 Fitting Kit

4605-S Dominator Slider Fuel Log 4500

with P8010 Fitting Kit

4605-CS Dominator Slider Fuel Log C&S Bowls

add P8009 Fitting Kit

P8010 Plumbing kit for above logs

All80210-32 Fuel Pressure Gauge for logs

Kits below include Slider log, Bypass, Fitting Kit, & Linkage

4505-S 1/2" Mechanical Bypass w/fittings,

with Slider Log

4506-S Dom 1/2" Mechanical Bypass w/fittings

with Slider Log

4508-S 1/2" Mechanical Bypass Assy.

with Slider Log

4509-S Dom 1/2" Mechanical Assembly

with Slider



C&S Standard Fuel Logs

4602 2 bbl fuel log - non slider4604 4 bbl fuel log - non slider

***Add P8010 Plumbing Kit

Order 1/2 kit for 2bbl and full kit for 4bbl

HUNTING FOR INFORMATION OR TECH HELP?

Visit our website for frequently asked questions and technical information. Still can't find the information you need?

Email us or give us a call info@candsspecialties.com
636-723-4996.



C&S Specialties Fuel Systems



4515-S Dual Pressure Bypass- Methanol

4150 Slider

4516-S Dual Pressure Bypass- Methanol

Dom Slider 4500

4503 Mechanical Bypass 1/2" Ball valve

Includes Linkage-No log

Replacement Parts:

4503LAC Mech. Bypass linkage arm only-carb side for

4503 & 4505

4503 L&H Mech. Bypass linkage, threaded rod,

Valve Plate & Heim End Only



DUAL PRESSURE BYPASS FOR METHANOL

4515 Dual Pressure Bypass 4150 for Methanol

Non Slider Log

4516-S Dual Pressure Bypass for Methanol – Dominator

with slider fuel log 4500 Additional information on page 19.

TEST YOUR RACING FUEL

4400 C&S Specialties Methanol
Fuel Testor Kit with Instructions

a de la constante de la consta

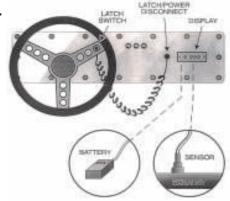
RACING LUBE 4700 1 Qt. Fuel Lube 4701 1 Qt. C&S 25% Alc. 75% Fuel Blend

4704 1 Gal Fuel Lube 4705 1 Gal C&S 25% 75% Fuel Blend

AIR FUEL RATIO MONITOR (RICH-LEAN INDICATOR)

TELLS YOU WHEN TO CHANGE JETS IN YOUR CARBURETOR AND TUNE FOR MAXIMUM POWER

The air/fuel ratio monitor measures the air/fuel ratio of a running engine. It is made up of two major components-an oxygen sensor and a display unit. The oxygen sensor must be mounted in the exhaust system slightly downstream of where all manifold runners merge. This location gives the highest exhaust temperatures and provides a sampling of all the cylinders on that manifold. The monitor will work on all types of fuels. It has been used on engines fueled with gasoline, gasohol, methanol and ethanol- with good results. The monitor works on all types of engines from the smallest motorcycle engines, to 500+ cubic inch alcohol engines. The monitor is calibrated to work on any engine to indicate maximum power, not maximum economy. This air/fuel ratio monitor will allow an engine to be tuned to optimum performance very quickly. This is of particular interest for race and performance vehicles. Changes to the engine will affect the breathing and fueling characteristics of the engine can be made to perform to the optimum without costly dyno time and/or many trial and er-



ror attempts. Even changes in ambient air temperature, pressure and humidity can be adjusted for to obtain the best performance. This new technology is much more accurate than exhaust gas temperature equipment. And of course, light years better than "reading" plugs. The oxygen sensor produces a voltage proportional to the lack of oxygen in the exhaust once it is up to operating temperature. What this means is the sensor is tuned to the optimum air/fuel ratio for an engine, that is all the fuel is consumed by all of the available air in the combustion chamber. This is called stoichiometry. This condition produces the most power out of an internal combustion engine. When the air/fuel ratio is lean of stoichiometry the engine has to pump air that produces no useful work in the combustion process. This extra air appears as free oxygen in the exhaust. As the air/fuel ratio goes richer that stoichiometry the engine again loses power (to a lesser degree that going lean) because the excessive fuel displaces air that could be used to consume fuel. The excessive fuel also tends to cool the combustion reducing efficiency as well. The monitor receives the oxygen sensor signal output and turns on light emitting diodes (LED) to indicate the air/fuel ratio of the engine. If the air/fuel ratio is very lean, the red LED's will be on. When the air/fuel ratio is in the safe but lean condition, both the red and green LED's will be illuminated. As the air/fuel ratio gets near optimum or stoichiometry, only the green LED is on. As the air/fuel ratio goes richer still, both the yellow and green LED's will be on. When only the yellow LED is displayed, this a very rich air/fuel condition. The air/fuel ratio range for the green LED (all three conditions) is very narrow. The range from the red and green LED's illuminated to yellow and green LED's illuminated is +/- 0.15 air/fuel ratio. The range for the green only LED is +/-0.05 air/fuel ratio. During warm-up of the oxygen sensor, the signal from the sensor is low in strength. During this time the monitor will have the yellow LED on. As the sensor warms up due to the engine operating, the yellow LED will go out unless the engine is truly rich. If the sensor wire is open (disconnected), the same condition will appear. The driver's favorite feature of the C&S Air/Fuel Ratio Monitor is the telltale/latching capability. The telltale/latching feature allows the driver to lock-in a reading at any place on the track, without looking at the LED display, by simply pushing a button. The air/fuel ratio reading at that instant will stay latched in memory until the button is pushed again which unlatches the display. This allows a reading to be retained for the crew chief in the pits. When the latch switch contact is closed, the data is locked on the display and an orange LED is illuminated. Opening the contact will return the display to normal, real time mode and the orange LED will extinguish. This is important in racecars to latch information when the driver's attention needs to be on driving rather than data retrieval. It is also helpful on "catching" a transient operating condition such as heavy acceleration, braking or cornering. Although the C&S Rich-Lean Indicator (Air/Fuel Monitor) contains a small computer, NO computer knowledge is required to install or use. Latest technology that is rugged enough for dirt track cars but as easy to install as any other gauge. A technical brochure is included. And, as always, C&S Tech. Hotline is available at (636)723-4996.

> 70194 Single Air Fuel Monitor 70196 Double Air Fuel Monitor 70198 Weld Bung

70195 Dual Air Fuel Monitor 70198P Bung Plug 70199 Oxygen Sensor

PRELIMINARY TUNING OF A NEW RACING CARBURETOR

All C&S Custom Carburetors are factory set to the usual settings for the intended application. Normal starting point on idle screws is one turn out. The following tuning information will not be needed if the standard settings are correct for the customers motor. The idle and throttle response adjustment of the C&S product is much greater than a stock carburetor.

- 1. Install carburetor on motor and bring engine up to operating temperature (at least 180 degrees F).
- 2. Check fuel level in float bowl. Float level is preset at factory, but will be affected by fuel pressure of customers motor. Correct setting with motor running is fuel should barely run out of sight plug hole on side of float bowl. To adjust, loosen slotted screw slightly on top of float bowl, then turn nut clockwise to lower level and of course, counter clockwise to raise level. One flat on nut (1/6 turn) will raise or lower fuel level 1/32 of an inch so less than one full turn will bring fuel to proper level. A shop towel around nut will catch any fuel that squirts out.
 - Sketch A
- 3. Don't skip this adjustment. Fuel level affects main circuit startup and has a small effect on wide open throttle air/fuel ratio. On rare occasions a slightly higher or lower setting will solve problems. But, unless you are an expert tuner, stick with the standard setting. It will almost always result in greater performance. You are now ready to tune idle/transition settings.
- 4. All C&S carburetors start with throttle position as shown in sketch "A". The front throttle butterflies are <u>never changed from this position</u>. <u>Disregard anything you may have heard to the contrary</u>.
- 5. Adjust idle screws on side of metering blocks one by one (most have 4 screws, some only 2). They are <u>very</u> sensitive. Adjust to get the highest possible idle RPM even if this results in a higher RPM than you want. If RPM is too high, shut off engine, then

open carburetor wide open. This will expose a small headless allen stop screw on the right side of the <u>rear</u> throttle linkage, see photo "D".

- 6. While holding the throttle wide open turn screw in (clockwise) about 1/6 turn to reduce RPM about 200 RPM. And of course, turn screw out to increase RPM. Stop screw has a nylon patch to keep it where it is set.
- 7. Then go through the process again until the desired RPM is reached.
- 8. You will not only have the best mixture at that RPM. But it can be readjusted if major conditions change or carburetor is installed on a different motor.

Take time to do this right!

Proper adjustment is critical to sharp throttle response.

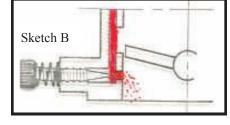
Sketch "C" shows primary butterflies set too high. This is usually done to get desired idle RPM. This will result in a stumble off idle.

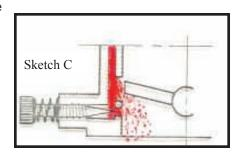
Sketch "B" shows butterflies set too low or most likely no idle.

There is only one correct position of front butterflies as is shown in Sketch "A". No exceptions.

More or less air is delivered by adjusting REAR butterflies.

Free Tech Help is available on all C&S products at 636-723-4996 or visit our website at <u>candsspecialties.com</u>.







Page 26

Call our Sales Dept for selection assistance 636-723-4996 or visit us at candspecialties.com

PRICES All prices listed are quoted F.O.B. our warehouse, St. Charles, Mo. 63301 All Prices Subject To Change Without Notice

TERMS All orders will be shipped Credit Card or Pre-Paid Check unless other arrangements have been previously made. At least a 50% deposit may be required on any special parts made to order. We offer credit via Visa, MasterCard or Discover.

SHIPPING Most orders are processed and shipped within 24 hours after receipt of order. All orders will be shipped United Parcel Service unless other means are specified by the customer. Estimated delivery time on customer orders will be quoted at time of the order. NOTICE: Any shipping damage must be reported to C&S Specialties within one day of receiving shipment. Damages to merchandise shipped to us must be referred to the shipping carrier, C&S cannot be responsible for damages due to the carrier's negligence. All orders are shipped Delivery Confirmation/Adult Signature required.

RETURN OF MERCHANDISE No merchandise may be returned for any reason without authorization from C&S Specialties. No refunds or exchanges will be issued on CUSTOM ORDERS or customer altered merchandise. A copy of the original invoice must accompany all approved returns. All shipments approved for return must be shipped pre-paid insured. At least a 15% restocking charge to cover handling will be made on all returned merchandise, except in the case of factory error. Shipping charges are not refundable.

RIGHTS RESERVED C&S Specialties reserves the right to make changes in design, materials and specifications, or to make product changes without incurring liability or obligation with respect to similar products previously manufactured.

LIMITED WARRANTY ON ALL C&S PRODUCTS We guarantee for 60 days from date of shipment to replace or repair, at our option, any products or parts thereof, which are found to be defective in material or workmanship. There are no warranties beyond the warranty stated above (except C&S Aerosol Billet Carburetors), which does not include actual or alleged labor costs, or other incidental charges or consequential damages incurred by use of such products.

SPECIAL AEROSOL BILLET GUARANTEE The top of the line Aerosol Billet has a customer satisfaction 30 day money back guarantee. This is superior to the standard C&S material and workmanship repair or replace at our option guarantee. It is simply the best guarantee in the industry. The only extension allowed is for winter purchases, then warranty would expire 30 days after opening day at customer's local track. All merchandise must be returned in like new condition. Damaged carburetors will not be refunded. This warranty does not extend to Custom Built Blow Thru applications. Shipping is not refundable.

3528 Highway B St. Charles, Missouri 63301 (636) 723-4996 Fax # (636) 723-1277 candsspecialties.com info@candsspecialties.com



PAGE 27

HOW TO ORDER

When sending carburetors or other products to C&S Specialties to be modified or rebuilt please specify if phone number is day or evening and a brief description of work to be performed. Or you can go to our web site at www.candsspecialties.com, click on the Rebuilds and Modifications tab, click on the word "form" complete online, print and include with your carburetor. This should include general specifications of intended use because many C&S products are custom built to customer's application.

Generally the most important specifications are; type of racing, i.e., drag, oval track, short track, super speedway, road racing, tractor pull, etc., approximate weight of car, size of engine, RPM range, and type of transmission. Extremely detailed information is usually not required. This form stays with your order as it progresses through the system allowing easy contact with the customer if there is a question or problem. Most C&S products are shipped UPS. unless other arrangements have been made. Payment is Credit Card, cashiers check or money order. Our central location means most orders will reach the customer within 2 or 3 days. Standard United Parcel Service (UPS), Blue Label (2 days guaranteed delivery) or UPS Red Label (1 day guaranteed delivery) or Red Label Saturday Delivery. Unless otherwise specified, products will be shipped regular UPS ground.

Visa, MasterCard, Discover

THE BUYER UNDERSTANDS AND RECOGNIZES that racing parts, specialized street rod equipment, and all parts and services sold by C&S are exposed to many and varied conditions due to the manner in which they are installed and used. C&S shall bear no liability for any loss, damage or injury, either to a person or to property, resulting from the direct or indirect use of any C&S products or the inability by the buyer to determine proper use or application of C&S products with the exception of the limited liability warranty as set forth above.

C&S SHALL NOT BE LIABLE FOR ANY CLAIMS, DEMANDS, INJURIES, DAMAGES, ACTIONS OR CAUSES OF ACTION WHATSOEVER TO BUYER ARISING OUT OF OR CONNECTED WITH THE USE OF ANY C&S PRODUCTS.

MOTOR SPORTS ARE DANGEROUS; AS SUCH, NO WARRANTY OR REPRESENTATION IS MADE AS TO THE PRODUCT'S ABILITY TO PROTECT THE USER FROM INJURY OR DEATH. THE USER ASSUMES THAT RISK.

C&S SPECIALTIES, INC. 3528 HWY B ST. CHARLES, MISSOURI 63301 636-723-4996 Fax 636-723-1277 candsspecialties.com info@candsspecialties.com





Racing Carburetors & Fuel Systems

Since 1974 our most valuable product is still FREE...

Knowledgeable Technical help on your application

























Looking for a Performance Racing Carburetor part? Can't find it on our website? Give us a call. We are a Bulk Distributor for Holley Performance Replacement Parts with over 2800 part numbers in stock.

C&S SPECIALTIES, INC.

Racing Carburetors & Fuel Systems 3528 HWY B • ST. CHARLES, MISSOURI 63301 636-723-4996 FAX 636-723-1277

info@candsspecialties.com candsspecialties.com





	C &S SPECIALTIES, INC. • 3528 Hwy B • St. Charles, Mo 63301	
	636-723-4996 • candsspecialties.com • Effective January 1, 2014	
	Facebook/ CS SPECIALTIES FUEL SYSTEMS	
PART NUMBER	DESCRIPTION	RACERS NET
0001	WET FLOW BENCH	Call
0121850JC	3-2 STREET ROD CARB SET-UP	\$0.00
013310 014412	750 V,S, 4 BBL GAS BAL FLOW 500 2 BBL GAS BAL FLOW	\$767.99 \$652.99
014776	600 4 BBL GAS BAL FLOW	\$715.99
014777	650 4 BBL GAS BAL FLOW	\$725.99
014777-BT	650 4BBL BLOW THRU GAS	\$725.99
014779-A	750 4BBL BAL FLOW ASPHALT	\$766.99
014779-BT 014779-D	750 4BBL BLOW THRU CARBURETOR 750 4BBL BAL FLOW-DIRT	\$800.99 \$766.99
014781	850 BALANCED FLOW GAS 4BBL	\$779.99
014781-S	850 LEGAL, W/CHOKE HORN/ STINGER NOZZLE	\$1,650.99
016895	390 4 BBL GAS BALANCED FLOW	\$823.99
016895B	390 4BBL NEW NASCAR	\$1,152.99
017448 017448-BT	350 2 BBL GAS BAL FLOW 350 2BBL GAS BLOW THRU	\$621.99 \$800.99
017448-IMCA	350 2BBL BALANCED FLOW	\$679.99
018007	390 V.S. 4BBL GAS BAL FLOW	\$777.99
0180507	390HP 4 BBL GAS BAL FLOW	\$1,141.99
0180507-SR	390HP 4BBL STREET ROD	Call
0180528	750 HP BALANCED FLO GAS CARB	\$1,402.99
0180540 0180541	600 HP BAL FLOW GAS	\$1,402.99
018082	1050 BAL FLOW ULTRA HP (BLACK)	\$1,179.99 \$1,099.99
01R114	ROCH BAL FLOW 1-1/4	\$515.99
01R1316	ROCH BAL FLOW 1-3/16	\$515.99
01R138	ROCH BAL FLOW 1-3/8	\$515.99
033310	750 V.S. 4 BBL GAS MOD FLOW	\$829.99
034412	500 2 BBL GAS MOD FLOW	\$684.99 \$881.99
034777 034779-A	650 4 BBL GAS MOD FLOW 750 4BBL MOD FLOW W/O CHOKE	\$856.99
034779-D	750 4BBL MOD FLOW W/O CHOKE	\$856.99
034779-S	750 AEROSOL STINGER MOD FLOW	\$856.99
034781	850 MOD FLOW GAS W/O CHOKE	\$1,037.99
036425	650 2BBL GAS MOD FLOW	\$777.99
037448 038082	350 2 BBL GAS MOD FLOW 1050 DOM MOD FLOW GAS #8082	\$684.99 \$1,141.99
038896	1050 DOM GAS MOD FLOW #8896	\$1,141.99
039375	1050 DOM MOD FLOW GAS #9375	\$1,089.99
039377	1150 DOM MOD FLOW GAS #9377	\$1,089.99
03R138	ROCH MOD FLOW 1-3/8	\$600.99
051000	1000 BILLET DOM GAS 4 BBL	\$1,401.99
051000-BT 051000-BTCS	1000 AEROSOL BILLET 4 BBBL BLOW THRU STD BOWLS 1000 AEROSOL BILLET BT DUAL NEEDLE & SEAT BOWLS	\$1,401.99 \$1,816.99
051100	1100 BILLET DOM GAS 4 BBL	\$1,401.99
051100-BT	1100 AEROSOL BILLET WITH STANDARD BOWLS BT	\$1,401.99
051100-BTCS	1100 BILLET DOM GAS 4BBL DUAL N&S BOWLS	\$1,816.99
051100-BTMC	1100 BILLET DOM GAS 4 BBL MEGA BOWLS	\$2,550.99
051200	1200 BILLET DOM GAS 4 BBL	\$1,349.99 \$1,713.00
051400 051400-BTCS	1400 BILLET DOM GAS 4 BBL 1400 DOM GAS 4BBL	\$1,713.99 \$2,129.99
051500	1500 BILLET DOM GAS 4 BBL	\$2,025.99
052100	1000 GAS SPLIT DOMI	Call
052110	SPLIT DOMINATOR GAS 2 BBL	\$1,089.99
0521200	1200 SPLIT DOM 2 BBL GAS	\$1,089.99
0521400	SPLIT DOMINATOR GAS	\$1,297.99
0521500 052550	1500 SPLIT DOM 2 BBL GAS 550 AEROSOL BILLET 2 BBL	\$1,349.99 \$725.99
052550-BT	550 2BBL BLOW THRU	\$935.00
052750	750 BILLET GAS 2 BBL	\$725.99
052750-BT	750 BILLET GAS 2BBL BLOW THRU	\$780.99
052800	800 BILLET GAS 2 BBL	\$725.99
052800-BT	800 BILLET GAS 2BBL BLOW THRU	\$935.00
052890	890 2BBL W 1-3/4 BASE GAS	\$933.99
052900	900 BILLET GAS 2 BBL	\$777.99

0541090-VS	052940	940 2BBL MAX FLO W/1-3/4 BASE	\$1,049.99
9641100 190 CPM MAY FLOW GAS \$1,7135 964120 120 CPM A150 MAY FLO \$2,6405 964121 50 D 2BBL GAS MAY FLOW \$777.6 964121 50 D 2BBL GAS MAY FLOW \$777.6 964550 50 ARROSOL BILLET \$1,103.5 96450 70 ARROSOL BILLET \$1,103.5 96470 70 ARROSOL BILLET \$2,00 ARROSOL BILLET \$2,00 ARROSOL BILLET 96470 70 ARROSOL BILLET \$2,00 ARROSOL BILLET 96480 70 ARROSOL BILLET \$2,0 ARROSOL BILLET 96480 70 A			\$908.99
19411200 1200 CFF# 4159 MAX FLOW 37775 1941121 1950 258EL GAS MAX FLOW 37775 1941121 1950 258EL GAS MAX FLOW 37715 1941121 1			\$1,089.99
954412 950 28BL GAS MAX FLOW 951757 95048590 150 ARROSOL BILLET 4 BBL BT 1 151,141,5 954550-BT 150 ARROSOL BILLET 4 BBL BT 1 151,141,5 954550-BT 150 ARROSOL BILLET 4 BBL BT 1 151,141,5 95450-BT 150 ARROSOL BILLET 4 BBL CAS BT STD BOWLS 1 3935,5 954550-BT 150 ARROSOL BILLET 4 BBL CAS BT STD BOWLS 1 3935,5 954750 1 750 ARROSOL BILLET 6 GAS BT STD BOWLS 1 31,141,5 954767 1 750 ARROSOL BILLET 6 GAS BT STD BOWLS 1 31,141,5 954779 1 750 ARROSOL BILLET 6 GAS BT STD BOWLS 1 31,141,5 954779 1 750 ARROSOL BILLET 6 GAS BT STD BOWLS 1 31,141,5 954779 1 750 ARROSOL BILLET 6 GAS BT STD BOWLS 1 31,141,5 954779 1 750 ARROSOL BILLET 6 GAS BT STD BOWLS 1 31,141,5 954779 1 750 ARROSOL BILLET 6 GAS BT STD BOWLS 1 31,141,5 954779 1 750 ARROSOL BILLET 6 GAS BT STD BOWLS 1 31,141,5 954779 1 750 ARROSOL BILLET 6 GAS BT STD BOWLS 1 31,141,5 954779 1 750 ARROSOL BILLET 6 GAS BT STD BOWLS 1 31,141,5 954779 1 750 ARROSOL BILLET 6 GAS BT STD BOWLS 1 31,141,5 954779 1 750 ARROSOL BILLET 6 GAS BT STD BOWLS 1 31,141,5 954779 1 800 ARROSOL BILLET 6 GAS BT STD BOWLS 1 31,141,5 954800 BT 6 900 ARROSOL BILLET 6 GAS BBL BT W STD BOWLS 1 31,141,141,141,141,141,141,141,141,141,1			
S94500 S90 AEROSOL BILLET 49BL BT \$1,143.0			\$2,649.99
Season			\$1,193.00
9595-98			\$1,141.99
05450-VS			\$883.99
594750 759 AEROSOL BILLET GAS 4 BBL 51,1415 51,1415 54750-BTCS 759 AEROSOL BILLET GAS 4 BBL BT W STD BOWLS 51,1415 54750-BTCS 759 AEROSOL BILLET GAS 4 BBL WSUPER PRO BOWLS 51,557 504779 759 MAX FLOW GAS 51,050 53,050 54779 759 MAX FLOW GAS 51,050 54779 759 MAX FLOW GAS 51,050 54779 759 MAX FLOW GAS 51,050 54779 750 MBL 1-39 MAX FLOW GAS 51,050 54770			\$935.00
054750-BT			\$883.99
054750-DTCS			
59479 750 MAX FLOW CAS - 11/16 BASE \$393.5 594781 850 MAX FLOW CAS \$1,089.5 594783 850 TRIPLEX CAS \$1,089.5 594783 850 TRIPLEX CAS \$1,089.5 594780 750 4 BBL 1-34 BASE MAX \$386.5 594800 800 ARROSOL BILLET CAS 4 BBL \$1,141.5 594800-BTCS 800 ARROSOL BILLET CAS 4 BBL BT W STD BOWLS \$1,141.5 594800-BTCS 800 ARROSOL BILLET CAS 4 BBL BT W STD BOWLS \$1,575.5 594800-BTCS 800 ARROSOL BILLET CAS 4 BBL BT W STD BOWLS \$1,595.5 594800-BTCS 800 ARROSOL BILLET CAS 4 BBL BT W STD BOWLS \$1,193.5 594800-BTCS 850 ARROSOL BILLET CAS 4 BBL BT W STD BOWLS \$1,193.5 594800-BTCS 850 ARROSOL BILLET CAS 4 BBL BT W STD BOWLS \$1,193.5 594800-BTCS 850 ARROSOL BILLET CAS 4 BBL BT W STD BOWLS \$1,193.5 594800-BT 900 ARROSOL BILLET CAS 4 BBL BT W STD BOWLS \$1,193.5 594800-BT 900 ARROSOL BILLET CAS 4 BBL BT W STD BOWLS \$1,193.5 594800-BT 900 ARROSOL BILLET CAS 4 BBL BT W STD BOWLS \$1,193.5 594800-BT 900 ARROSOL BILLET CAS 4 BBL BT W STD BOWLS \$1,193.5 594800-BT 900 ARROSOL BILLET CAS 4 BBL BT W STD BOWLS \$1,600.5 5950499 750 HP 1-194 BASE CAS MAX FLOW \$985.5 5950499 750 HP 1-194 BASE CAS MAX FLOW \$985.5 5950499 750 HP 1-194 BASE CAS MAX FLOW \$1,41.5 5950813 1000 HP 4 BBL BASE CAS MAX FLOW \$1,41.5 5950815 1000 HP 4 BBL BASE CAS MAX FLOW \$1,41.5 59508174 BILLET UMOTOR CRAFT \$1,24.5 59508175 BILLET HOTOR CRAFT \$1,24.5 59508175 BILLET HOTOR CRAFT \$1,24.5 59508176 1000 HP 4 BBL BASE CAS MAX FLOW \$1,41.5 595081712 RODE HAN FLOW HATE CAS BE SERVED \$1,45.5 595081714 BILLET UMOTOR CRAFT \$1,45.5 595081714 BILLET UMOTOR CRAFT \$1,24.5 59508175 BILLET HOTOR CRAFT \$1,24.5 59508176 BILLET HOTOR CRAFT \$1,24.5 59508177 BILLET HOTOR CRAFT \$1,24.5 59508171 BILLET UMOTOR CRAFT \$1,24.5 59508171			\$1,141.98 \$1,557.99
954781 \$50 MAX FLOW GAS \$1,005 954793 750 4 BBL 1-34 BASE MAX \$386,5 954799 750 4 BBL 1-34 BASE MAX \$386,5 954790 800 AEROSOL BILLET GAS 4 BBL \$1,141,5 954800-BT 900 AEROSOL BILLET GAS 4 BBL BT WI STD BOWLS \$1,141,5 954800-BT 900 AEROSOL BILLET GAS 4 BBL BT WI STD BOWLS \$1,141,5 954800-BT 900 AEROSOL BILLET GAS 4 BBL BT WI STD BOWLS \$1,145,5 954800-BT 900 AEROSOL BILLET GAS 4 BBL BT WI STD BOWLS \$1,193,5 954800-BT 950 AEROSOL BILLET GAS 4 BBL BT WI STD BOWLS \$1,193,5 954800-BT 950 AEROSOL BILLET GAS 4 BBL BT WI STD BOWLS \$1,193,5 954900-BT 900 AEROSOL BILLET GAS 4 BBL BT WI STD BOWLS \$1,193,5 954900-BT 900 AEROSOL BILLET GAS 4 BBL BT WI STD BOWLS \$1,193,5 954900-BT 900 AEROSOL BILLET GAS 4 BBL BT WI STD BOWLS \$1,193,5 954900-BT 900 AEROSOL BILLET GAS 4 BBL BT WI STD BOWLS \$1,193,5 954900-BT 900 AEROSOL BILLET GAS 4 BBL BT WI STD BOWLS \$1,193,5 954900-BT 900 AEROSOL BILLET GAS 4 BBL BT WI STD BOWLS \$1,193,5 954900-BT 900 AEROSOL BILLET GAS 4 BBL BT WI STD BOWLS \$1,193,5 954900-BT 900 AEROSOL BILLET GAS 4 BBL BT WI STD BOWLS \$1,193,5 954900-BT 900 AEROSOL BILLET GAS 4 BBL BT WI STD BOWLS \$1,193,5 954900-BT 900 AEROSOL BILLET GAS 4 BBL BT WI STD BOWLS \$1,193,5 954900-BT 900 AEROSOL BILLET GAS 4 BBL BT WI STD BOWLS \$1,193,5 954900-BT 900 AEROSOL BILLET GAS 4 BBL BT WI STD BOWLS \$1,193,5 954900-BT 900 AEROSOL BILLET GAS 4 BBL BT WI STD BOWLS \$1,193,5 954900-BT 900 AEROSOL BILLET GAS 4 BBL BT WI STD BOWLS \$1,193,5 954900-BT 900 AEROSOL BILLET GAS 4 BBL BT WI STD BOWLS \$1,193,5 954900-BT 900 AEROSOL BILLET GAS 4 BBL BT WI STD BOWLS \$1,193,5 954900-BT 900 AEROSOL BILLET GAS 4 BBL BT WI STD BOWLS \$1,193,5 954900-BT 900 AEROSOL BILLET GAS 4 BBL BT WI STD BOWLS \$1,193,5 954900-BT 900 AEROSOL BILLET GAS 4 BBL BT WI STD BOWLS \$1,193,5 954900-BT 900 AEROSOL BILLET GAS ABBL BT WI STD BOWLS \$1,193,5 954900-BT 900 AEROSOL BAS ABBL BT WI STD BOWLS			\$933.99
584788 750 4 BBL 1-34 BASE MAX	054781	850 MAX FLOW GAS	\$1,089.99
594900 800 ARROSOL BILET CAS 4 BBL T W STD BOWLS \$1,1415	054783	850 TRIPLEX GAS	\$1,025.99
55490-BT			\$886.99
054800-BTCS 800 ARCSGO, GAS 4BBL \$1,955 054800 800 VAC SEC GAS 4BBL \$1,935 054850 800 ARCSGO, BILLET GAS 4BBL ST W STD BOWLS \$1,193 054850-BTCS 850 ARROSO, BILLET GAS 4BBL ST W STD BOWLS \$1,193 054900-DTCS 850 ARROSO, BILLET GAS 4BBL ST W STD BOWLS \$1,193 054900-BT 900 ARROSO, BILLET GAS 4BBL ST W STD BOWLS \$1,193 054900-BT 900 ARROSO, BILLET GAS 4BBL ST W STD BOWLS \$1,193 057448 330 2 BBL MAN FLOW GAS \$7,71 057448 330 2 BBL MAN FLOW GAS \$37,50 0580499-P 750 1-14" BASE CAS MAX FLOW \$385,50 05802913 100 0-14" ASSE PARAGOUC SHEAR \$380,50 0580213 100 14" ASSE PARAGOUC SHEAR \$380,50 0580214 150 ULTRA HP \$1,243 0580215 150" BULET MOTORCKAFT \$380 0580160 BLLET GOCH 1-1/2 2 BBL \$39,39 0580174 BULLET WOTORCKAFT \$39,49 05CR00 800 2BBL W4412 CORG GAS \$3,149 05CR00 800 2BBL W4412 CORG GAS \$3,149 <td></td> <td></td> <td>\$1,141.99</td>			\$1,141.99
59.5890/S 50.04C SEC GAS 4BBL 5.986.5			
September Sept			
Season			\$1,193.99
054890 054800 054800 054800 054800 054900 054800 054800 054900 054800 054800 054900 054800 054800 054900 054800 054800 054900 054800 054800 054800 054900 054800 0			\$1,193.99
064900-BTCS	054850-BTCS		\$1,609.99
054906-BTCS			\$1,193.99
197448			\$1,193.99
1580496			\$1,609.99
1591-34" BASE PARABOLIC SHEAR \$985.5			
1000 HP 4 BBL GAS MAX FLOW 51,149.55 558082 1050 ULTRA HP 51,249.55 658M150 1.50° BILLET MOTORCRAFT 5829.55 658M150 BILLET ROCH 1-1/2 2 BBL 5829.55 658B1150 BILLET ROCH 1-1/2 2 BBL 5829.55 656B1144 BILLET UPPRAFT 5893.45 656290 390 2BBL W4412 CORE GAS 531,499.55 6562940 940 2BBL W2* GAS 51,1499.55 640 2BBL W3* GAS 51,1499.55 640			
1550 ULTRA HP			\$1,141.99
SEB150 BILLET ROCH 1-1/2 2 BBL \$829.5			\$1,249.99
SBU144 SULET UPDRAFT \$934.5	05BM150	1.50" BILLET MOTORCRAFT	\$830.99
SEC890 \$90 2BBL W412 CORE GAS \$934.5			\$829.99
SEC\$140 940 ZBBL W.2" CAS \$1,149.9 \$11,49.9 \$68.1 \$1,149.9 \$68.1 \$1,149.9 \$68.1 \$1,149.9 \$10.0 \$1,149.1 \$10.0 \$1,149.1 \$10.0 \$1,149.1 \$10.0 \$1,149.1 \$10.0 \$1,149.1 \$10.0 \$1,149.1 \$10.0 \$1,149.1 \$10.0 \$1,149.1 \$10.0 \$1,149.1 \$1,1			\$934.99
SERTI2 ROCH MAX FLOW 1-1/2 \$684.9			\$934.99 \$1.149.99
100-14			\$1,149.99 \$684.99
1000101			\$16.25
100710-CS			\$41.60
102418-46 TO 93	100710-CS		\$209.99
102418-CS			\$1.37
1040BBC			\$1.37
1040BBC6			\$29.99
1040BBC6-CS			
1040SBC MANDREL ONLY SB CHEVY \$49.9 1040SBC6 MANDREL 6" SB CHEVY \$99.9 1040SBC6-CS MANDREL 6" SB CHEVY KIT \$124.9 1050SBF MANDREL ONLY SBF \$49.9 1050SBF6 MANDREL ONLY SBF \$99.9 1050SBF6-CS MANDREL ONLY SB CHRYSLER \$124.9 1060-MP MANDREL ONLY SB CHRYSLER \$49.9 112-14 350 BASEPLATE ASSY \$101.9 112-16 600 BASEPLATE ASSY 4 BBL \$167.9 112-18-A 550-800 BASEPLATE ASSY 4 LC \$137.9 112-18-G 650-800 4 BBL BASEPLATE GAS \$137.9 112-19-A 850 4BBL BASE ASSY ALC \$137.9 112-19-A 850 4BBL BASE ASSY ALC \$148.9 112-19-G 850 4BBL BASE ASSY COMPLETE***add Thin Shafts \$148.9 112-20-A 650-800 BILLET RED BASEPLATE ASSY ALC \$167.9 112-21-G 650-800 BILLET RED BASEPLATE ASSY GAS \$167.9 112-21-G 650-800 BILLET RED BASEPLATE ASSY ALC \$177.9 112-21-G 650-800 BILLET RED 4BBL BASE ASSY GAS \$167.9			\$99.99 \$124.99
1040SBC6 MANDREL 6" SB CHEVY \$99.3 1040SBC6-CS MANDREL 6" SB CHEVY KIT \$124.9 1050SBF MANDREL ONLY SBF \$49.9 1050SBF6 MANDREL 6" SBF KIT \$124.9 1050SBF6-CS MANDREL 6" SBF KIT \$124.9 1060-MP MANDREL ONLY SB CHRYSLER \$49.9 112-14 350 BASEPLATE ASSY 4 BBL \$167.9 112-16-6 600 BASEPLATE ASSY 4 BBL \$167.9 112-18-A 550-800 BASEPLATE ASSY ALC \$137.9 112-18-G 550-800 4 BBL BASEPLATE GAS \$137.9 112-19-A 850 4BBL BASE ASSY ALC*** add Thin Shafts \$148.9 112-19-A 850 4BBL BASE ASSY GAS*** add Thin Shafts \$148.9 112-20-A 850 4BBL BASE ASSY GOMPLETE*** add Thin Shafts \$148.9 112-20-A 650-800 BILLET RED BASEPLATE ASSY ALC \$167.9 112-21-A 850 BILLET RED 4BBL BASE ASSY GAS \$167.9 112-21-A 850 BILLET RED 4BBL BASE ASSY GAS \$167.9 112-21-A 850 BILLET RED 4BBL BASE ASSY GAS \$167.9 112-21-A 850 BILLET RED 4BBL BASE ASSY GAS \$167.9 112-21-B 850 BILLET RED 4BB			\$49.99
1050SBF			\$99.99
1050SBF6 MANDREL 6" SBF KIT \$99.9 1050SBF6-CS MANDREL 6" SBF KIT \$124.9 1060-MP MANDREL ONLY SB CHRYSLER \$49.9 112-14 350 BASEPLATE ASSY \$101.9 112-16 600 BASEPLATE ASSY 4 BBL \$167.9 112-18-A 650-800 BASEPLATE ASSY ALC \$137.9 112-18-G 650-800 4 BBL BASEPLATE GAS \$137.9 112-18-VS 650-800 4 BBL BASEPLATE VAC SE \$137.9 112-19-A 850 4BBL BASE ASSY ALC*** add Thin Shafts \$148.9 112-19-G 850 4BBL BASE ASSY COMPLETE***add Thin Shafts \$148.9 112-2 500 2BBL BASE ASSY COMPLETE***add Thin Shafts \$101.9 112-20-A 650-800 BILLET RED BASEPLATE ASSY ALC \$167.9 112-20-G 650-800 BILLET RED 4BBL BASEPLATE ASSY GAS \$167.9 112-21-G 850 BILLET RED 4BBL BASE ASSY GAS \$177.9 112-21-G 850 BILLET RED 4BBL BASE ASSY ALC \$177.9 112-23 390 4BBL BASE ASSY COMPLETE***add Thin Shafts \$149.9 112-4 500 2BBL BASE ASSY COMPLETE***add Thin Shafts \$149.9 112-	1040SBC6-CS	MANDREL 6" SB CHEVY KIT	\$124.99
1050SBF6-CS			\$49.99
1060-MP MANDREL ONLY SB CHRYSLER \$49.9 112-14 350 BASEPLATE ASSY \$101.9 112-16 600 BASEPLATE ASSY 4 BBL \$167.9 112-18-A 650-800 BASEPLATE ASSY ALC \$137.9 112-18-G 650-800 4 BBL BASEPLATE GAS \$137.9 112-19-W 650-800 4 BBL BASEPLATE VAC SE \$137.9 112-19-A 850 4BBL BASE ASSY ALC*** add Thin Shafts \$148.9 112-19-G 850 4BBL BASE ASSY COMPLETE***add Thin Shafts \$148.9 112-2 500 2BBL BASE ASSY COMPLETE***add Thin Shafts \$101.9 112-20-A 650-800 BILLET RED 4BBL BASEPLATE ASSY ALC \$167.9 112-20-G 650-800 BILLET RED 4BBL BASEPLATE ASSY ALC \$167.9 112-21-A 850 BILLET RED 4BBL BASE ASSY GAS \$167.9 112-21-B 850 BILLET RED 4BBL BASE ASSY GAS \$167.9 112-21-C 850 BILLET RED 4BBL BASE ASSY GAS \$167.9 112-21-B 850 BILLET RED 4BBL BASE ASSY GAS \$167.9 112-21-C 850 BILLET RED 4BBL BASE ASSY GAS \$167.9 112-21-B 850 BILLET RED 4BBL BASE ASSY GAS \$167.9 112-21-C 850 BILBASE ASSY COMPLETE***add Thin Shafts \$1			\$99.99
112-14 350 BASEPLATE ASSY \$101.9 112-16 600 BASEPLATE ASSY 4 BBL \$167.9 112-18-A 650-800 BASEPLATE ASSY ALC \$137.9 112-18-G 650-800 4 BBL BASEPLATE GAS \$137.9 112-18-VS 650-800 4 BBL BASEPLATE VAC SE \$137.9 112-19-A 850 4BBL BASE ASSY ALC*** add Thin Shafts \$148.9 112-19-G 850 4BBL BASE ASSY GAS***add Thin Shafts \$148.9 112-2 500 2BBL BASE ASSY COMPLETE***add Thin Shafts \$101.9 112-20-A 650-800 BILLET RED BASEPLATE ASSY ALC \$167.9 112-20-G 650-800 BILLET RED 4BBL BASEPLATE ASSY GAS \$167.9 112-21-A 850 BILLET RED 4BBL BASEPLATE ASSY ALC \$177.9 112-21-G 850 BILLET RED 4BBL BASE ASSY GAS \$177.9 112-23 390 4BBL BASE ASSY COMPLETE***add Thin Shafts \$148.9 112-4 500 2BBL BASE ASSY 1-3/4 ***add Thin Shafts \$148.9 112-9 1-11/16 BASEPLATE COMPLETE ASSY \$149.9 112-9 1-11/16 BASEPLATE COMPLETE ASSY \$147.9 114.JE JET EXTENSION (SMALL JET) \$6.9 120-6 PNUEMATIC JET 3310021 \$1.3			\$124.99 \$40.00
112-16 600 BASEPLATE ASSY 4 BBL \$167.9 112-18-A 650-800 BASEPLATE ASSY ALC \$137.9 112-18-G 650-800 4 BBL BASEPLATE GAS \$137.9 112-19-W 650-800 4 BBL BASE ASSY ALC*** add Thin Shafts \$148.9 112-19-G 850 4BBL BASE ASSY GAS****add Thin Shafts \$148.9 112-19-G 850 4BBL BASE ASSY COMPLETE***add Thin Shafts \$101.9 112-20-A 650-800 BILLET RED BASEPLATE ASSY ALC \$167.9 112-20-G 650-800 BILLET RED 4BBL BASEPLATE ASSY GAS \$167.9 112-21-A 850 BILLET RED 4BBL BASE ASSY GAS \$177.9 112-21-G 850 BILLET RED 4BBL BASE ASSY GAS \$177.9 112-23 390 4BBL BASE ASSY COMPLETE***add Thin Shafts \$148.9 112-4 500 2BBL BASE ASSY 1-3/4 ***add Thin Shafts \$148.9 112-49 650 2 BBL BASE ASSY HG HOLLEY \$202.9 112-9 1-11/16 BASEPLATE COMPLETE ASSY \$147.9 114-9 1-11/16 BASEPLATE COMPLETE ASSY \$147.9 115JE 1/4-32 JET EXTENSION SS SLIP ON \$12.9 115JE 1/4-32 JET EXTENSION (SMALL JET) \$6.9 120-6 PNUEMATIC JET - BLANK \$1.3 <td></td> <td></td> <td></td>			
112-18-A 650-800 BASEPLATE ASSY ALC \$137.9 112-18-G 650-800 4 BBL BASEPLATE GAS \$137.9 112-18-VS 650-800 4 BBL BASEPLATE VAC SE \$137.9 112-19-A 850 4BBL BASE ASSY ALC*** add Thin Shafts \$148.9 112-19-G 850 4BBL BASE ASSY GAS***add Thin Shafts \$148.9 112-2 500 2BBL BASE ASSY COMPLETE***add Thin Shafts \$101.9 112-20-A 650-800 BILLET RED BASEPLATE ASSY ALC \$167.9 112-21-A 850 BILLET RED 4BBL BASEPLATE ASSY GAS \$167.9 112-21-A 850 BILLET RED 4BBL BASEPLATE ASSY ALC \$177.9 112-21-G 850 BILLET RED 4BBL BASE ASSY GAS \$177.9 112-23 390 4BBL BASE ASSY COMPLETE***add Thin Shafts \$148.9 112-4 500 2BBL BASE ASSY COMPLETE***add Thin Shafts \$148.9 112-49 650 2 BBL BASE ASSY 1-3/4 ***add Thin Shafts \$148.9 112-9 1-11/16 BASEPLATE COMPLETE ASSY \$147.9 114-9 1-11/16 BASEPLATE COMPLETE ASSY \$147.9 115JE 1/4-32 JET EXTENSION (SMALL JET) \$6.9 120-6 PNUEMATIC JET -BLANK \$1.3 120-6-021 PNUEMATIC JET 3310021			\$167.99
112-18-G 650-800 4 BBL BASEPLATE GAS \$137.9 112-18-VS 650-800 4 BBL BASEPLATE VAC SE \$137.9 112-19-A 850 4BBL BASE ASSY ALC*** add Thin Shafts \$148.9 112-19-G 850 4BBL BASE ASSY GAS***add Thin Shafts \$148.9 112-2 500 2BBL BASE ASSY COMPLETE***add Thin Shafts \$101.9 112-20-A 650-800 BILLET RED BASEPLATE ASSY ALC \$167.9 112-21-Q 650-800 BILLET RED 4BBL BASEPLATE ASSY GAS \$167.9 112-21-A 850 BILLET RED 4BBL BASEPLATE ASSY ALC \$177.9 112-21-G 850 BILLET RED 4BBL BASE ASSY GAS \$177.9 112-23 390 4BBL BASE ASSY COMPLETE***add Thin Shafts \$148.9 112-4 500 2BBL BASE ASSY 1-3/4 ***add Thin Shafts \$148.9 112-49 650 2 BBL BASE ASSY- PKG HOLLEY \$202.9 112-9 1-11/16 BASEPLATE COMPLETE ASSY \$147.9 114JE JET EXTENSION SS SLIP ON \$12.9 115JE 1/4-32 JET EXTENSION (SMALL JET) \$6.9 120-6 PNUEMATIC JET - BLANK \$1.3 120-6-021 PNUEMATIC JET 3310021 \$1.3			\$137.99
112-19-A 850 4BBL BASE ASSY ALC*** add Thin Shafts \$148.9 112-19-G 850 4BBL BASE ASSY GAS***add Thin Shafts \$148.9 112-2 500 2BBL BASE ASSY COMPLETE***add Thin Shafts \$101.9 112-20-A 650-800 BILLET RED BASEPLATE ASSY ALC \$167.9 112-20-G 650-800 BILLET RED 4BBL BASEPLATE ASSY GAS \$167.9 112-21-A 850 BILLET RED 4BBL BASEPLATE ASSY ALC \$177.9 112-21-G 850 BILLET RED 4BBL BASE ASSY GAS \$177.9 112-23 390 4BBL BASE ASSY COMPLETE***add Thin Shafts \$148.9 112-4 500 2BBL BASE ASSY 1-3/4 ***add Thin Shafts \$148.9 112-9 1-11/16 BASEPLATE COMPLETE ASSY \$202.9 112-9 1-11/16 BASEPLATE COMPLETE ASSY \$147.9 114JE JET EXTENSION SS SLIP ON \$12.9 115JE 1/4-32 JET EXTENSION (SMALL JET) \$6.9 120-6 PNUEMATIC JET - BLANK \$1.3 120-6-021 PNUEMATIC JET 3310021 \$1.3			\$137.99
112-19-G 850 4BBL BASE ASSY GAS***add Thin Shafts \$148.9 112-2 500 2BBL BASE ASSY COMPLETE***add Thin Shafts \$101.9 112-20-A 650-800 BILLET RED BASEPLATE ASSY ALC \$167.9 112-20-G 650-800 BILLET RED 4BBL BASEPLATE ASSY GAS \$167.9 112-21-A 850 BILLET RED 4BBL BASEPLATE ASSY ALC \$177.9 112-21-G 850 BILLET RED 4BBL BASE ASSY GAS \$177.9 112-23 390 4BBL BASE ASSY COMPLETE***add Thin Shafts \$148.9 112-4 500 2BBL BASE ASSY 1-3/4 ***add Thin Shafts \$148.9 112-49 650 2 BBL BASE ASSY- PKG HOLLEY \$202.9 112-9 1-11/16 BASEPLATE COMPLETE ASSY \$147.9 114JE JET EXTENSION SS SLIP ON \$12.9 115JE 1/4-32 JET EXTENSION (SMALL JET) \$6.9 120-6 PNUEMATIC JET - BLANK \$1.3 120-6-021 PNUEMATIC JET 3310021 \$1.3	112-18-VS		\$137.99
112-2 500 2BBL BASE ASSY COMPLETE***add Thin Shafts \$101.9 112-20-A 650-800 BILLET RED BASEPLATE ASSY ALC \$167.9 112-20-G 650-800 BILLET RED 4BBL BASEPLATE ASSY GAS \$167.9 112-21-A 850 BILLET RED 4BBL BASEPLATE ASSY ALC \$177.9 112-21-G 850 BILLET RED 4BBL BASE ASSY GAS \$177.9 112-23 390 4BBL BASE ASSY COMPLETE***add Thin Shafts \$148.9 112-4 500 2BBL BASE ASSY 1-3/4 ***add Thin Shafts \$148.9 112-49 650 2 BBL BASE ASSY- PKG HOLLEY \$202.9 112-9 1-11/16 BASEPLATE COMPLETE ASSY \$147.9 114JE JET EXTENSION SS SLIP ON \$12.9 115JE 1/4-32 JET EXTENSION (SMALL JET) \$6.9 120-6 PNUEMATIC JET - BLANK \$1.3 120-6-021 PNUEMATIC JET 3310021 \$1.3			\$148.99
112-20-A 650-800 BILLET RED BASEPLATE ASSY ALC \$167.9 112-20-G 650-800 BILLET RED 4BBL BASEPLATE ASSY GAS \$167.9 112-21-A 850 BILLET RED 4BBL BASEPLATE ASSY ALC \$177.9 112-21-G 850 BILLET RED 4BBL BASE ASSY GAS \$177.9 112-23 390 4BBL BASE ASSY COMPLETE***add Thin Shafts \$148.9 112-4 500 2BBL BASE ASSY 1-3/4 ***add Thin Shafts \$148.9 112-49 650 2 BBL BASE ASSY- PKG HOLLEY \$202.9 112-9 1-11/16 BASEPLATE COMPLETE ASSY \$147.9 114JE JET EXTENSION SS SLIP ON \$12.9 115JE 1/4-32 JET EXTENSION (SMALL JET) \$6.9 120-6 PNUEMATIC JET - BLANK \$1.3 120-6-021 PNUEMATIC JET 3310021 \$1.3			\$148.99
112-20-G 650-800 BILLET RED 4BBL BASEPLATE ASSY GAS \$167.9 112-21-A 850 BILLET RED 4BBL BASEPLATE ASSY ALC \$177.9 112-21-G 850 BILLET RED 4BBL BASE ASSY GAS \$177.9 112-23 390 4BBL BASE ASSY COMPLETE***add Thin Shafts \$148.9 112-4 500 2BBL BASE ASSY 1-3/4 ***add Thin Shafts \$148.9 112-49 650 2 BBL BASE ASSY- PKG HOLLEY \$202.9 112-9 1-11/16 BASEPLATE COMPLETE ASSY \$147.9 114JE JET EXTENSION SS SLIP ON \$12.9 115JE 1/4-32 JET EXTENSION (SMALL JET) \$6.9 120-6 PNUEMATIC JET - BLANK \$1.3 120-6-021 PNUEMATIC JET 3310021 \$1.3	112-2		Į \$101.99
112-21-A 850 BILLET RED 4BBL BASEPLATE ASSY ALC \$177.9 112-21-G 850 BILLET RED 4BBL BASE ASSY GAS \$177.9 112-23 390 4BBL BASE ASSY COMPLETE***add Thin Shafts \$148.9 112-4 500 2BBL BASE ASSY 1-3/4 ***add Thin Shafts \$148.9 112-49 650 2 BBL BASE ASSY- PKG HOLLEY \$202.9 112-9 1-11/16 BASEPLATE COMPLETE ASSY \$147.9 114JE JET EXTENSION SS SLIP ON \$12.9 115JE 1/4-32 JET EXTENSION (SMALL JET) \$6.9 120-6 PNUEMATIC JET - BLANK \$1.3 120-6-021 PNUEMATIC JET 3310021 \$1.3	112-20-Δ		\$167.00
112-21-G 850 BILLET RED 4BBL BASE ASSY GAS \$177.9 112-23 390 4BBL BASE ASSY COMPLETE***add Thin Shafts \$148.9 112-4 500 2BBL BASE ASSY 1-3/4 ***add Thin Shafts \$148.9 112-49 650 2 BBL BASE ASSY- PKG HOLLEY \$202.9 112-9 1-11/16 BASEPLATE COMPLETE ASSY \$147.9 114JE JET EXTENSION SS SLIP ON \$12.9 115JE 1/4-32 JET EXTENSION (SMALL JET) \$6.9 120-6 PNUEMATIC JET - BLANK \$1.3 120-6-021 PNUEMATIC JET 3310021 \$1.3		650-800 BILLET RED BASEPLATE ASSY ALC	
112-4 500 2BBL BASE ASSY 1-3/4 ***add Thin Shafts \$148.9 112-49 650 2 BBL BASE ASSY- PKG HOLLEY \$202.9 112-9 1-11/16 BASEPLATE COMPLETE ASSY \$147.9 114JE JET EXTENSION SS SLIP ON \$12.9 115JE 1/4-32 JET EXTENSION (SMALL JET) \$6.9 120-6 PNUEMATIC JET - BLANK \$1.3 120-6-021 PNUEMATIC JET 3310021 \$1.3	112-20-G	650-800 BILLET RED BASEPLATE ASSY ALC 650-800 BILLET RED 4BBL BASEPLATE ASSY GAS	\$167.99
112-49 650 2 BBL BASE ASSY- PKG HOLLEY \$202.9 112-9 1-11/16 BASEPLATE COMPLETE ASSY \$147.9 114JE JET EXTENSION SS SLIP ON \$12.9 115JE 1/4-32 JET EXTENSION (SMALL JET) \$6.9 120-6 PNUEMATIC JET - BLANK \$1.3 120-6-021 PNUEMATIC JET 3310021 \$1.3	112-20-G 112-21-A	650-800 BILLET RED BASEPLATE ASSY ALC 650-800 BILLET RED 4BBL BASEPLATE ASSY GAS 850 BILLET RED 4BBL BASEPLATE ASSY ALC	\$167.99 \$177.99
112-9 1-11/16 BASEPLATE COMPLETE ASSY \$147.9 114JE JET EXTENSION SS SLIP ON \$12.9 115JE 1/4-32 JET EXTENSION (SMALL JET) \$6.9 120-6 PNUEMATIC JET - BLANK \$1.3 120-6-021 PNUEMATIC JET 3310021 \$1.3	112-20-G 112-21-A 112-21-G	650-800 BILLET RED BASEPLATE ASSY ALC 650-800 BILLET RED 4BBL BASEPLATE ASSY GAS 850 BILLET RED 4BBL BASEPLATE ASSY ALC 850 BILLET RED 4BBL BASE ASSY GAS	\$167.99 \$177.99 \$177.99
114JE JET EXTENSION SS SLIP ON \$12.9 115JE 1/4-32 JET EXTENSION (SMALL JET) \$6.9 120-6 PNUEMATIC JET - BLANK \$1.3 120-6-021 PNUEMATIC JET 3310021 \$1.3	112-20-G 112-21-A 112-21-G 112-23 112-4	650-800 BILLET RED BASEPLATE ASSY ALC 650-800 BILLET RED 4BBL BASEPLATE ASSY GAS 850 BILLET RED 4BBL BASEPLATE ASSY ALC 850 BILLET RED 4BBL BASE ASSY GAS 390 4BBL BASE ASSY COMPLETE***add Thin Shafts 500 2BBL BASE ASSY 1-3/4 ***add Thin Shafts	\$167.99 \$177.99 \$177.99 \$148.99
115JE 1/4-32 JET EXTENSION (SMALL JET) \$6.9 120-6 PNUEMATIC JET - BLANK \$1.3 120-6-021 PNUEMATIC JET 3310021 \$1.3	112-20-G 112-21-A 112-21-G 112-23 112-4 112-49	650-800 BILLET RED BASEPLATE ASSY ALC 650-800 BILLET RED 4BBL BASEPLATE ASSY GAS 850 BILLET RED 4BBL BASEPLATE ASSY ALC 850 BILLET RED 4BBL BASE ASSY GAS 390 4BBL BASE ASSY COMPLETE***add Thin Shafts 500 2BBL BASE ASSY 1-3/4 ***add Thin Shafts 650 2 BBL BASE ASSY- PKG HOLLEY	\$167.99 \$177.99 \$177.99 \$148.99 \$148.99 \$202.99
120-6 PNUEMATIC JET - BLANK \$1.3 120-6-021 PNUEMATIC JET 3310021 \$1.3	112-20-G 112-21-A 112-21-G 112-23 112-4 112-49 112-9	650-800 BILLET RED BASEPLATE ASSY ALC 650-800 BILLET RED 4BBL BASEPLATE ASSY GAS 850 BILLET RED 4BBL BASEPLATE ASSY ALC 850 BILLET RED 4BBL BASE ASSY GAS 390 4BBL BASE ASSY COMPLETE***add Thin Shafts 500 2BBL BASE ASSY 1-3/4 ***add Thin Shafts 650 2 BBL BASE ASSY-PKG HOLLEY 1-11/16 BASEPLATE COMPLETE ASSY	\$167.99 \$177.99 \$177.99 \$148.99 \$148.99 \$202.99
120-6-021 PNUEMATIC JET 3310021 \$1.3	112-20-G 112-21-A 112-21-G 112-23 112-4 112-49 112-9 114JE	650-800 BILLET RED BASEPLATE ASSY ALC 650-800 BILLET RED 4BBL BASEPLATE ASSY GAS 850 BILLET RED 4BBL BASEPLATE ASSY ALC 850 BILLET RED 4BBL BASE ASSY GAS 390 4BBL BASE ASSY COMPLETE***add Thin Shafts 500 2BBL BASE ASSY 1-3/4 ***add Thin Shafts 650 2 BBL BASE ASSY-PKG HOLLEY 1-11/16 BASEPLATE COMPLETE ASSY JET EXTENSION SS SLIP ON	\$167.95 \$177.95 \$177.95 \$148.95 \$148.95 \$202.95 \$147.95
	112-20-G 112-21-A 112-21-G 112-23 112-4 112-49 112-9 114JE 115JE	650-800 BILLET RED BASEPLATE ASSY ALC 650-800 BILLET RED 4BBL BASEPLATE ASSY GAS 850 BILLET RED 4BBL BASEPLATE ASSY ALC 850 BILLET RED 4BBL BASE ASSY GAS 390 4BBL BASE ASSY COMPLETE***add Thin Shafts 500 2BBL BASE ASSY 1-3/4 ***add Thin Shafts 650 2 BBL BASE ASSY-PKG HOLLEY 1-11/16 BASEPLATE COMPLETE ASSY JET EXTENSION SS SLIP ON 1/4-32 JET EXTENSION (SMALL JET)	\$167.99 \$167.99 \$177.99 \$177.99 \$148.99 \$148.99 \$202.99 \$147.99 \$6.99
VIII VIII VIII VIII VIII VIII VIII VII	112-20-G 112-21-A 112-21-G 112-23 112-4 112-49 112-9 114JE 115JE 120-6	650-800 BILLET RED BASEPLATE ASSY ALC 650-800 BILLET RED 4BBL BASEPLATE ASSY GAS 850 BILLET RED 4BBL BASEPLATE ASSY ALC 850 BILLET RED 4BBL BASE ASSY GAS 390 4BBL BASE ASSY COMPLETE***add Thin Shafts 500 2BBL BASE ASSY 1-3/4 ***add Thin Shafts 650 2 BBL BASE ASSY-PKG HOLLEY 1-11/16 BASEPLATE COMPLETE ASSY JET EXTENSION SS SLIP ON 1/4-32 JET EXTENSION (SMALL JET) PNUEMATIC JET - BLANK	\$167.99 \$177.99 \$177.99 \$148.99 \$148.99 \$202.99 \$147.99

120-6-040	PNUEMATIC JET 3310 040	\$1.37
120-6-040	PNUEMATIC JET 3310 040 PNUEMATIC JET 3310 042	\$1.37
120-6-055	PNUEMATIC JET 3310055	\$1.37
120-6-067	PNUEMATIC JET 3310067	\$1.37
121WV	ONE WAY VALVE-BELT DRIVE	\$79.99
1220	1/2-20 O RING PORT PLUG BLOW THRU NFS	\$4.99
122HP-101 TO 250	JET - BLANK-SCREW IN	\$3.99
122HP-101 TO 250 130-1CS	JET .101 LARGE SCREW IN .130 NEEDLE & SEAT	\$3.99 \$20.99
1301	1" 4BBL OPEN SPACER (ALUM)	\$52.99
1302	2" 4BBL OPEN SPACER (ALUM)	\$63.99
1303	1" 4BBL 4 HOLE SPACER (ALUM)	\$42.99
1304	2BBL TO 4BBL ADAPTOR UNIVERSAL (ALUM)	\$26.99
1305	2BBL TO 4BBL ADAPTOR 890 (ALUM)	\$53.99
1306	1" DOMI OPEN SPACER (ALUM)	\$53.99
1307-CS 1308-CS	HOLLEY® 2BBL/USE 1310-CS 1" 2BBL TO 2BBL PHENOLIC SPACER	\$93.99 \$42.99
1309-CS	2BB SPLIT DOM TO 4150 SLIDER	\$173.99
1310-CS	2-4 SLIDER BILLET ALUM W/EXIT RADIUS	\$115.99
1311-CS	2-4 SLIDE ROCH W/ EXIT RADIUS KIT	\$115.99
1312-CS	2-4 SLIDER 890 PHENOLIC KIT (OBSL USE 1334)	\$135.99
1313	1" DOMI 4-HOLE SPACER 2.00"(ALUM)	\$52.99
1314	1" DOMI 4-HOLE SPACER 2.125"(ALUM)	\$104.99
1315 1316-CS	1" DOMI OPEN PHENOLIC SPACER 2BBL TO 4150 SIDEWAYS MOUNT(ALUM)	\$104.99 \$139.99
1317-CS	2BBL TO 4130 SIDEWAYS MOONT(ALUM) 2BBL TO 4BBL QJ PHENOLIC ADPT	\$104.99
1318-CS	2" 4BBL OPEN PHENOLIC SPACER	\$83.99
1319-CS	2" 4BBL 4-HOLE PHENOLIC SPACER	\$83.99
1321-CS	3" CARB STUD KIT	\$6.99
1322	1/2" DOMI OPEN PHENOLIC SPACER	\$32.99
1322-1	4" PHENOLIC SPACER DOM OPEN - CUSTOM MADE	\$100.00
1323	1/2" DOMI 4-HOLE PHENOLIC SPACER	\$32.99
1323-1 1324	1/2" ADPT 4150 CARB TO 4500 INTAKE BLK CARB STUD KIT 2"	\$123.4 ⁴ \$6.99
1325	CARB STUD KIT 2-1/2"	\$6.99
1326	1" 4BBL OPEN PHENOLIC SPACER	\$83.99
1327	1/2" 4BBL 4-HOLE PHENOLIC SPACER	\$36.99
1328	1/2" 4BBL OPEN PHENOLIC SPACER	\$36.99
1329	2" 4BBL 4-HOLE SPACER (ALUM)	\$63.99
1331 1334 CS	2BBL 2" 2 HOLE PHENOLIC SPACER	\$83.99
1334-CS 1335	2-4 SLIDER KIT FOR 890W/ EXIT RADIS 1" 4BBL 4-HOLE PHENOLIC SPACER	\$142.99 \$83.99
1336	2BBL 2" TO 1-3/4" CARB SPACER-ADAPTOR	\$0.00
1337	1" DOM 4 HOLE PHENOLIC SPACER	\$73.99
1338	4BBL 4 HOLE 5 DEG ANGLE SPACER-850-PHENOLIC	\$83.99
1339	4BBL 4 HOLE 5 DEG ANGLE SPACER-750-PHENOLIC	\$83.99
1340	1" 4BBL PHENOLIC SPACER , TAPERED,	\$0.00
1340-CS	1" 4BBL PHENOLIC SPACER, TAPERED	\$79.99
1341	1/2" 2BBL PHENOLIC SPACER 4150/2300 HOLLEY® AIR CLEANER GASKET-RUBBER	\$79.00 \$5.30
1406 1407	GASKET-DOMINATOR AIR HORN-RUBBER	\$5.33 \$6.63
1420BRST	C&S CUSTOM AIR CLEANER STUD	\$14.99
1440	14 X 4 AIR FILTER ELEMENT (K&N)	\$52.00
1441	14X 4 AIR FILTER ELEMENT	\$44.99
1442	ALUM. AIR CLNR TOP ONLY 14 X 4 (USE WITH 1443)	\$15.99
1443	ALUM. AIR CLNR BOTTOM-14"(USE WITH 1442)	\$20.99
1444 1445 CS	14 X 4 AIR FILTER (HOLLEY)	\$50.99
1445-CS 1446-CS	5-1/8 FLANGE 14X4 DROP BASE AIR CLEANER WASHABLE 5-1/8 FLANGE 14 X 6 DROP BASE AIR CLEANER ASSY	\$73.99 \$83.99
1447-CS	7-5/16 FLANGE 16X4 AIR CLEANER ASSY	\$154.98
1449	14" TOP-FLOW ELEMENT	\$71.99
1461	14X6 AIR FILTER ELEMENT	\$58.99
1462	16X4 WASHABLE AIR FILTER ELEMENT	\$88.99
1467	16 X4 NOTCHED ELEMENT ONLY	\$94.99
1477	7-5/16 FLANGE CUSTOM DROP AIR CLEANER ASSY	\$177.99
1478 1479	16" ALUMINUM TOP/ BOTTOM ONLY-NOTCHED 16" UNMODIFIED TOP/BOTTOM ONLY	\$88.99 \$99.99
1480	AIR FILTER OIL 12OZ. AEROSOL	\$99.99
1483	AIR CLEANER TOP & BTM-SPLIT DOM	\$81.99
1488	SPUN ALUMINUM CARB COVER DOM	\$41.99
149-40A	POWERVALVE-ROCHESTER	\$3.32
1490	O-RINGED BILLET CARB COVER	\$41.99
1491-OR	O-RING FOR ROCH A/C ADAPTOR	\$6.83
1492 1493	DOM O-RING AIR CLEANER SPACER (SURE-SEAL) 2/4 BBL 1/2" O-RING AIR CLEAN SPACER	\$47.99 \$14.99
1494	2 BBL O-RING SPACER-350	\$14.99
	2 DDE O TIMO OF MOER GOO	Ψ20.93

1497	2/4 BBL 1" O-RING HAT/ FILTER SPACER 4150	\$41.99
1497-1	2-4 BBL 1/2" O-RING CARB HAT SPACER 4150	\$36.99
1497-3	2-4BBL 3" O-RINGED CARB HAT SPACER 4150	\$79.99
1497-OR	O-RING .159	\$4.55
1498	DOMI O-RING HAT 1/2" SPACER BLOW THRU	\$99.99
1498-1	DOM O-RING HAT SPACER 1" BLOW THRU	\$149.99
1498-2	DOM O-RING HAT SPACER 2" BLOW THRU	\$0.00
150-1CS	.150 NEEDLE & SEAT	\$19.99
156-1CS	.156 NEEDLE & SEAT	\$19.99
15R40-CS	IDLE MIXTURE SCREW SET	\$7.99
167-70BUNA	O-RING DOMI BLOW THRU HAT-EVPA HAT	\$5.50
16R420K	FLOAT-BRASS	\$14.99
16R420K-CS	BRASS FLOAT ASSY	\$20.99
16R429K	FLOAT	\$13.69
16R451A	FLOAT NITROPHYL	\$16.99
16R451A-N	FLOAT- NITROPHYL-NOTCHED	\$19.99
16R451A-PRO	FLOAT-C&S NITROPHYL FOR SUPER PRO FUEL BOWL	\$24.99
16R463AK	FLOAT-SIDE HUNG BRASS	\$12.9
16R587A	DURACON FLOAT	\$13.99
170-1CS	.170 STAINLESS N & S	\$24.9
18R133	.120 NEEDLE & SEAT	\$13.69
18R135AK	.110 NEEDLE & SEAT	\$16.99
18R135AK-CS	.110 NEEDLE & SEAT ASSY	\$19.99
18R297	.130 NEEDLE & SEAT ASSY (RUBBER)	\$21.99
18R797AH	.130 NEEDLE & SEAT-STEEL	\$19.99
18R800	.140 BOTTOM FEED NEEDLE AND SEAT	\$26.99
1901-CS	SEC CONN ROD (DRAG LINK) ASSY	\$16.99
1902-CS	SEC DRAG LINK KIT	\$16.99
1930	CUSTOM 4500 ADAPTOR TO 4150	\$200.00
1933	2 TO 4 BBL ADAPTOR	\$30.99
1937	2 TO 2 BBL ADAPTOR	\$26.99
		·
1947	ROCH CARB TO MANIFOLD GASKET	\$3.50
1948	2BBL TO MANIFOLD GASKET 350	\$3.50
1949	2BBL TO MANIFOLD GASKET 500	\$3.50
1950	2BBL TO MANIFOLD GASKET 890	\$3.50
1954	4BBL TO MANIFOLD GSKT OPEN	\$3.50
1955	4BBL TO MANI GASKET 4 HOLE	\$3.50
1956	QUADRAJET MANIFOLD GASKET	\$3.50
1957	DOMINATOR GASKET 4 HOLE MANIFOLD	\$3.50
1958	DOM TO MANIFOLD GASKET -OPEN	\$3.50
1959	GASKET, SPLIT DOM TO 4150 PHENOLIC SPACER	\$5.99
		·
2010SB	2.010 STAINLESS BUTTERFLY	\$19.99
202L	BELT 202	\$24.00
21-740	ROCH BRASS FLOAT	\$13.6
21-740A	ROCH-2BBL FLOAT- (USE 21-760A)	\$13.69
21-760A	ROCHESTER NITROPHYL FLOAT	\$14.99
2106	DOM STUD KIT FOR AIR CLEANER	\$8.15
2150-CS	NYLON FUEL FILTER & ASSY-REUSEABLE	\$52.99
2150-FS	FUEL FILTER SCREEN- ONLY	\$13.9
2150-OR	O-RING FOR 2150 FUEL FILTER	\$3.29
2150F	FOAM FILTER FOR FUEL FILTER	\$13.20
2180TP	THROTTLE PLATE 2.180 (C&S)	\$13.9
225L	BELT 225	\$24.0
22R40	1/4-32 HOLLEY® JET BLANK (.029)	\$3.29
22R40-18 TO 136	JET- HOLLEY® STYLE	\$3.29
23R258K	PUMP DISCHARGE NEEDLE VALVE	\$1.3
23R468K	PUMP INTAKE CHECK VALVE (UMBRELLA)	\$3.30
240L	BELT 240	\$24.0
255L	BELT 255	\$24.0
25R591-10A	1.0 POWERVALVE	\$11.99
25R591-10A-CS	1.0 POWERVALVE ASSY	\$14.9
25R591-25A	2.5 POWERVALVE	\$11.9
25R591-25A-CS	2.5 POWERVALVE 2.5 POWERVALVE ASSY	\$14.99
25R591-35A	3.5 POWERVALVE	\$11.99
25R591-35A-CS	3.5 POWERVALVE ASSY	\$14.99
25R591-45A	4.5 POWERVALVE	\$11.99
25R591-45A-CS	4.5 POWERVAVLE ASSY	\$14.99
25R591-50A	5.0 POWERVALVE	\$11.9
25R591-50A-CS	5.0 POWERVALVE ASSY	\$14.9
_	o s power yat ye	\$11.9
25R591-65A	6.5 POWERVALVE	U 11.3
25R591-65A-CS	6.5 POWERVALVE ASSY	\$14.99
25R591-65A-CS 25R591-85A	6.5 POWERVALVE ASSY 8.5 POWERVALVE	\$14.99 \$11.99
25R591-65A-CS 25R591-85A 25R591-85A-CS	6.5 POWERVALVE ASSY 8.5 POWERVALVE 8.5 POWERVALVE ASSY	\$14.99 \$11.99 \$14.99
25R591-65A-CS 25R591-85A	6.5 POWERVALVE ASSY 8.5 POWERVALVE	\$11.99 \$11.99 \$14.99 \$39.00 \$20.00

25R595-35A	3.5 HI-FLOW SPECIAL FLOW POWERVALVE	\$16.99
25R595-35A 25R595-35A-CS	3.5 HI-FLOW POWERVALVE 3.5 HI-FLOW POWERVALVE ASSY	\$16.99 \$19.99
25R595-45A	4.5 HI-FLOW POWERVALVE	\$16.99
25R595-45A-CS	4.5 HI-FLOW POWERVALVE ASSY	\$19.99
25R595-55A	5.5 HI-FLOW POWER VALVE	\$16.99
25R595-55A-CS	5.5 HI-FLOW POWERVALVE ASSY	\$19.99
25R595-65A	6.5 HI-FLOW POWERVALVE	\$16.99
25R595-65A-CS	6.5 HI-FLOW POWERVALVE ASSY	\$19.99
25R595-85A 25R595-85A-CS	8.5 HI-FLOW POWERVALVE 8.5 HI-FLOW POWERVALVE ASSY	\$16.99
25R595-85A-CS 25R620K	POWERVALVE PLUG	\$19.99 \$6.76
26-68	JET TOOL- HOLLEY®	\$16.00
26114	BIG EYE FUEL BOWL MOD	\$99.99
262-70BUNA	O-RING HP DOMI BLOW THRU HAT	\$5.33
270L	BELT 270	\$24.05
285L	BELT 285	\$24.05
300L	BELT 300	\$24.05
31-526	ROCH NEEDLE & SEAT	\$10.66
31-537	ROCH NEEDLE & SEAT	\$10.66
31-580	NEEDLE & SEAT ASSY (.119)	\$10.66
31-581 31-681	NEEDLE & SEAT ASSY NEEDLE & SEAT/ MOTORCRAFT	\$10.66 \$10.66
31-686	NEEDLE & SEAT/PROGRESSIVE 2BBL	\$10.66
31-693	NEEDLE & SEAT ASSY (.119)	\$10.66
31-696	ROCH N&S (.120) ORIFICE SMALL THREAD	\$13.46
31R138	E-85 ROCHESTER CARBURETOR	\$673.99
322L	SMALL BLOCK BELT-322	\$24.05
3310PJK-CS	PNEUMATIC JET KIT SET OF 4	\$12.35
34-7CS	NEEDLE AND SEAT HARDWARE KIT	\$8.99
345L	BIG BLOCK BELT 345	\$24.05
34R2183-AK	30CC PUMP COVER	\$7.48
34R2183-CS	30CC PUMP ASSY	\$22.99
34R2774-CS	50CC PUMP ASSY	\$38.99
34R2774AK	50CC PUMP COVER	\$7.48
35C890 35R1074AK	890 2BBL MAX-FLO E-85 50CC DIAPHRAGM	\$1,150.49 \$6.99
35R342AK	30CC DIAPHRAGM	\$6.99
367L	36.7" GILMER DRIVE BELT	\$24.05
38R569K	SPRING, 30CC	\$1.37
38R1375K	SPRING, PUMP DIA, RETURN 30 CC	\$2.90
38512BO-CS	STUD KIT C&S BLOW THRU CARBS	\$59.99
38512BO-CS 390L	STUD KIT C&S BLOW THRU CARBS BELT 390L	
390L 39R160K	BELT 390L N&S ADJUSTING NUT	\$18.50 \$1.37
390L 39R160K 4000-HO	BELT 390L N&S ADJUSTING NUT C&S BELT DRIVE PUMP ONLY ALC- NEW STYLE	\$18.50 \$1.37 \$399.99
390L 39R160K 4000-HO 4000-MR	BELT 390L N&S ADJUSTING NUT C&S BELT DRIVE PUMP ONLY ALC- NEW STYLE REBUILD KIT GAS 4000 BELT DRIVE	\$18.50 \$1.37 \$399.99 \$69.99
390L 39R160K 4000-HO 4000-MR 4000-RU	BELT 390L N&S ADJUSTING NUT C&S BELT DRIVE PUMP ONLY ALC- NEW STYLE REBUILD KIT GAS 4000 BELT DRIVE REBUILD AND UPDATE 4000 PUMP	\$18.50 \$1.37 \$399.99 \$69.99 \$199.99
390L 39R160K 4000-HO 4000-MR 4000-RU 4000A-BD	BELT 390L N&S ADJUSTING NUT C&S BELT DRIVE PUMP ONLY ALC- NEW STYLE REBUILD KIT GAS 4000 BELT DRIVE REBUILD AND UPDATE 4000 PUMP BELT DRIVE BRACKET FOR 4000-HO ALCOHOL	\$18.50 \$1.37 \$399.99 \$69.99 \$199.99 \$83.99
390L 39R160K 4000-HO 4000-MR 4000-RU 4000A-BD 4000A-MR	BELT 390L N&S ADJUSTING NUT C&S BELT DRIVE PUMP ONLY ALC- NEW STYLE REBUILD KIT GAS 4000 BELT DRIVE REBUILD AND UPDATE 4000 PUMP BELT DRIVE BRACKET FOR 4000-HO ALCOHOL BELT DRIVE FUEL PUMP MINOR REB KIT ALCOHOL	\$18.50 \$1.37 \$399.99 \$69.99 \$199.99 \$83.99 \$69.99
390L 39R160K 4000-HO 4000-MR 4000-RU 4000A-BD 4000A-MR 4001-2.3LFORD	BELT 390L N&S ADJUSTING NUT C&S BELT DRIVE PUMP ONLY ALC- NEW STYLE REBUILD KIT GAS 4000 BELT DRIVE REBUILD AND UPDATE 4000 PUMP BELT DRIVE BRACKET FOR 4000-HO ALCOHOL BELT DRIVE FUEL PUMP MINOR REB KIT ALCOHOL BELT DRIVE MOUNTING KIT 2.3L FORD	\$18.50 \$1.37 \$399.99 \$69.99 \$199.99 \$83.99 \$69.99
390L 39R160K 4000-HO 4000-MR 4000-RU 4000A-BD 4000A-MR	BELT 390L N&S ADJUSTING NUT C&S BELT DRIVE PUMP ONLY ALC- NEW STYLE REBUILD KIT GAS 4000 BELT DRIVE REBUILD AND UPDATE 4000 PUMP BELT DRIVE BRACKET FOR 4000-HO ALCOHOL BELT DRIVE FUEL PUMP MINOR REB KIT ALCOHOL	\$18.50 \$1.37 \$399.99 \$69.99 \$199.99 \$83.99 \$69.99 \$0.00
390L 39R160K 4000-HO 4000-MR 4000-RU 4000A-BD 4000A-MR 4001-2.3LFORD 4001-BBC	BELT 390L N&S ADJUSTING NUT C&S BELT DRIVE PUMP ONLY ALC- NEW STYLE REBUILD KIT GAS 4000 BELT DRIVE REBUILD AND UPDATE 4000 PUMP BELT DRIVE BRACKET FOR 4000-HO ALCOHOL BELT DRIVE FUEL PUMP MINOR REB KIT ALCOHOL BELT DRIVE MOUNTING KIT 2.3L FORD C&S BELT DRIVE PUMP KIT BBC	\$18.50 \$1.37 \$399.99 \$69.99 \$199.99 \$83.99 \$69.99 \$0.00 \$149.99
390L 39R160K 4000-HO 4000-MR 4000-RU 4000A-BD 4000A-MR 4001-2.3LFORD 4001-BBC 4001-BERT	BELT 390L N&S ADJUSTING NUT C&S BELT DRIVE PUMP ONLY ALC- NEW STYLE REBUILD KIT GAS 4000 BELT DRIVE REBUILD AND UPDATE 4000 PUMP BELT DRIVE BRACKET FOR 4000-HO ALCOHOL BELT DRIVE FUEL PUMP MINOR REB KIT ALCOHOL BELT DRIVE MOUNTING KIT 2.3L FORD C&S BELT DRIVE PUMP KIT BBC C&S BELT DRIVE FUEL PUMP - BERT	\$18.50 \$1.37 \$399.99 \$69.99 \$199.99 \$83.99 \$69.99 \$0.00 \$149.99 \$149.99
390L 39R160K 4000-HO 4000-MR 4000-RU 4000A-BD 4000A-MR 4001-2.3LFORD 4001-BBC 4001-BERT 4001-BERT2	BELT 390L N&S ADJUSTING NUT C&S BELT DRIVE PUMP ONLY ALC- NEW STYLE REBUILD KIT GAS 4000 BELT DRIVE REBUILD AND UPDATE 4000 PUMP BELT DRIVE BRACKET FOR 4000-HO ALCOHOL BELT DRIVE FUEL PUMP MINOR REB KIT ALCOHOL BELT DRIVE MOUNTING KIT 2.3L FORD C&S BELT DRIVE PUMP KIT BBC C&S BELT DRIVE FUEL PUMP - BERT MT AND DRIVE KIT -FUEL PUMP & AIR PUMP	\$18.50 \$1.37 \$399.99 \$69.99 \$199.99 \$83.99 \$0.00 \$149.99 \$149.99 \$400.99
390L 39R160K 4000-HO 4000-MR 4000-RU 4000A-BD 4000A-MR 4001-2.3LFORD 4001-BBC 4001-BERT 4001-BERT2 4001-BERT3 4001-BM 4001-BMC	BELT 390L N&S ADJUSTING NUT C&S BELT DRIVE PUMP ONLY ALC- NEW STYLE REBUILD KIT GAS 4000 BELT DRIVE REBUILD AND UPDATE 4000 PUMP BELT DRIVE BRACKET FOR 4000-HO ALCOHOL BELT DRIVE FUEL PUMP MINOR REB KIT ALCOHOL BELT DRIVE MOUNTING KIT 2.3L FORD C&S BELT DRIVE PUMP KIT BBC C&S BELT DRIVE FUEL PUMP - BERT MT AND DRIVE KIT -FUEL PUMP & AIR PUMP MOUNT/DRIVE BLOCK MT KIT SBC MOUNT AND DRIVE KIT BLOCK MT BBC	\$18.50 \$1.37 \$399.99 \$69.99 \$199.99 \$83.99 \$0.00 \$149.99 \$4400.99 \$4400.39 \$149.99
390L 39R160K 4000-HO 4000-MR 4000-RU 4000A-BD 4000A-BD 4001-2.3LFORD 4001-BBC 4001-BERT 4001-BERT2 4001-BERT3 4001-BM 4001-BMC 4001-CHRY	BELT 390L N&S ADJUSTING NUT C&S BELT DRIVE PUMP ONLY ALC- NEW STYLE REBUILD KIT GAS 4000 BELT DRIVE REBUILD AND UPDATE 4000 PUMP BELT DRIVE BRACKET FOR 4000-HO ALCOHOL BELT DRIVE FUEL PUMP MINOR REB KIT ALCOHOL BELT DRIVE MOUNTING KIT 2.3L FORD C&S BELT DRIVE PUMP KIT BBC C&S BELT DRIVE FUEL PUMP - BERT MT AND DRIVE KIT -FUEL PUMP & AIR PUMP MOUNT/DRIVE BLOCK MT KIT SBC MOUNT AND DRIVE KIT BLOCK MT BBC C&S BELT DRIVE PUMP KIT MOPAR	\$18.50 \$1.37 \$399.99 \$69.99 \$199.99 \$83.99 \$0.00 \$149.99 \$4400.99 \$4400.39 \$149.99 \$149.99
390L 39R160K 4000-HO 4000-MR 4000-RU 4000A-BD 4000A-MR 4001-2.3LFORD 4001-BBC 4001-BERT 4001-BERT2 4001-BERT3 4001-BM 4001-CHRY 4001-LM	BELT 390L N&S ADJUSTING NUT C&S BELT DRIVE PUMP ONLY ALC- NEW STYLE REBUILD KIT GAS 4000 BELT DRIVE REBUILD AND UPDATE 4000 PUMP BELT DRIVE BRACKET FOR 4000-HO ALCOHOL BELT DRIVE FUEL PUMP MINOR REB KIT ALCOHOL BELT DRIVE MOUNTING KIT 2.3L FORD C&S BELT DRIVE PUMP KIT BBC C&S BELT DRIVE FUEL PUMP - BERT MT AND DRIVE KIT -FUEL PUMP & AIR PUMP MOUNT/DRIVE BLOCK MT KIT SBC MOUNT AND DRIVE KIT BLOCK MT BBC C&S BELT DRIVE PUMP KIT MOPAR C&S BELT DRIVE PUMP KIT MOPAR C&S BELT DRIVE PUMP KIT MOPAR	\$18.50 \$1.37 \$399.99 \$69.99 \$199.99 \$83.99 \$0.00 \$149.99 \$4400.39 \$149.99 \$149.99
390L 39R160K 4000-HO 4000-MR 4000-RU 4000A-BD 4000A-MR 4001-2.3LFORD 4001-BBC 4001-BERT 4001-BERT2 4001-BERT3 4001-BM 4001-CHRY 4001-LM 4001-SBC	BELT 390L N&S ADJUSTING NUT C&S BELT DRIVE PUMP ONLY ALC- NEW STYLE REBUILD KIT GAS 4000 BELT DRIVE REBUILD AND UPDATE 4000 PUMP BELT DRIVE BRACKET FOR 4000-HO ALCOHOL BELT DRIVE FUEL PUMP MINOR REB KIT ALCOHOL BELT DRIVE MOUNTING KIT 2.3L FORD C&S BELT DRIVE PUMP KIT BBC C&S BELT DRIVE FUEL PUMP - BERT MT AND DRIVE KIT -FUEL PUMP & AIR PUMP MOUNT/DRIVE BLOCK MT KIT SBC MOUNT AND DRIVE KIT BLOCK MT BBC C&S BELT DRIVE PUMP KIT MOPAR C&S BELT DRIVE PUMP KIT MOPAR C&S BELT DRIVE PUMP KIT H.O. C&S BELT DRIVE PUMP KIT SB CHEV	\$18.50 \$1.37 \$399.99 \$69.99 \$199.99 \$83.99 \$0.00 \$149.99 \$4400.39 \$149.99 \$149.99 \$149.99
390L 39R160K 4000-HO 4000-MR 4000-RU 4000A-BD 4000A-MR 4001-2.3LFORD 4001-BBC 4001-BERT 4001-BERT2 4001-BERT3 4001-BM 4001-CHRY 4001-LM 4001-SBC 4001-SBC	BELT 390L N&S ADJUSTING NUT C&S BELT DRIVE PUMP ONLY ALC- NEW STYLE REBUILD KIT GAS 4000 BELT DRIVE REBUILD AND UPDATE 4000 PUMP BELT DRIVE BRACKET FOR 4000-HO ALCOHOL BELT DRIVE FUEL PUMP MINOR REB KIT ALCOHOL BELT DRIVE MOUNTING KIT 2.3L FORD C&S BELT DRIVE PUMP KIT BBC C&S BELT DRIVE FUEL PUMP - BERT MT AND DRIVE KIT -FUEL PUMP & AIR PUMP MOUNT/DRIVE BLOCK MT KIT SBC MOUNT AND DRIVE KIT BLOCK MT BBC C&S BELT DRIVE PUMP KIT MOPAR C&S BELT DRIVE PUMP KIT MOPAR C&S BELT DRIVE PUMP KIT SB CHEV C&S BELT DRIVE PUMP KIT SB CHEV C&S BELT DRIVE PUMP KIT SB FORD	\$18.50 \$1.37 \$399.99 \$69.99 \$199.99 \$83.99 \$0.00 \$149.99 \$4400.39 \$149.99 \$149.99 \$149.99 \$149.99
390L 39R160K 4000-HO 4000-MR 4000-RU 4000A-BD 4000A-MR 4001-2.3LFORD 4001-BBC 4001-BERT 4001-BERT2 4001-BERT3 4001-BM 4001-CHRY 4001-CHRY 4001-SBC 4001-SBC 4001-SBF	BELT 390L N&S ADJUSTING NUT C&S BELT DRIVE PUMP ONLY ALC- NEW STYLE REBUILD KIT GAS 4000 BELT DRIVE REBUILD AND UPDATE 4000 PUMP BELT DRIVE BRACKET FOR 4000-HO ALCOHOL BELT DRIVE FUEL PUMP MINOR REB KIT ALCOHOL BELT DRIVE MOUNTING KIT 2.3L FORD C&S BELT DRIVE PUMP KIT BBC C&S BELT DRIVE FUEL PUMP - BERT MT AND DRIVE KIT -FUEL PUMP & AIR PUMP MOUNT/DRIVE BLOCK MT KIT SBC MOUNT AND DRIVE KIT BLOCK MT BBC C&S BELT DRIVE PUMP KIT MOPAR C&S BELT DRIVE PUMP KIT MOPAR C&S BELT DRIVE PUMP KIT SB CHEV C&S BELT DRIVE PUMP KIT SB FORD C&S BELT DRIVE PUMP KIT SB FORD C&S BELT DRIVE PUMP KIT SB FORD	\$18.50 \$1.37 \$399.99 \$69.99 \$199.99 \$83.99 \$69.99 \$0.00 \$149.99 \$4400.39 \$4400.39 \$149.99 \$149.99 \$149.99
390L 39R160K 4000-HO 4000-MR 4000-RU 4000A-BD 4000A-MR 4001-2.3LFORD 4001-BBC 4001-BERT 4001-BERT2 4001-BERT3 4001-BM 4001-CHRY 4001-CHRY 4001-SBC 4001-SBC 4001-SBF 4001-SBF 4001-SBF	BELT 390L N&S ADJUSTING NUT C&S BELT DRIVE PUMP ONLY ALC- NEW STYLE REBUILD KIT GAS 4000 BELT DRIVE REBUILD AND UPDATE 4000 PUMP BELT DRIVE BRACKET FOR 4000-HO ALCOHOL BELT DRIVE FUEL PUMP MINOR REB KIT ALCOHOL BELT DRIVE MOUNTING KIT 2.3L FORD C&S BELT DRIVE PUMP KIT BBC C&S BELT DRIVE FUEL PUMP - BERT MT AND DRIVE KIT -FUEL PUMP & AIR PUMP MOUNT/DRIVE BLOCK MT KIT SBC MOUNT AND DRIVE KIT BLOCK MT BBC C&S BELT DRIVE PUMP KIT MOPAR C&S BELT DRIVE PUMP KIT MOPAR C&S BELT DRIVE PUMP KIT SB CHEV C&S BELT DRIVE PUMP KIT SB CHEV C&S BELT DRIVE PUMP KIT SB FORD C&S BELT DRIVE PUMP MTG KIT SB PONTIAC RON'S® SB BELT DRIVE FUEL PUMP SIZE "O"	\$18.50 \$1.37 \$399.99 \$69.99 \$199.99 \$83.99 \$0.00 \$149.99 \$4400.39 \$149.99 \$149.99 \$149.99 \$149.99 \$149.99 \$149.99 \$149.99
390L 39R160K 4000-HO 4000-MR 4000-RU 4000A-BD 4000A-MR 4001-2.3LFORD 4001-BBC 4001-BERT 4001-BERT2 4001-BERT3 4001-BM 4001-CHRY 4001-CHRY 4001-SBC 4001-SBC 4001-SBF	BELT 390L N&S ADJUSTING NUT C&S BELT DRIVE PUMP ONLY ALC- NEW STYLE REBUILD KIT GAS 4000 BELT DRIVE REBUILD AND UPDATE 4000 PUMP BELT DRIVE BRACKET FOR 4000-HO ALCOHOL BELT DRIVE FUEL PUMP MINOR REB KIT ALCOHOL BELT DRIVE MOUNTING KIT 2.3L FORD C&S BELT DRIVE PUMP KIT BBC C&S BELT DRIVE FUEL PUMP - BERT MT AND DRIVE KIT -FUEL PUMP & AIR PUMP MOUNT/DRIVE BLOCK MT KIT SBC MOUNT AND DRIVE KIT BLOCK MT BBC C&S BELT DRIVE PUMP KIT MOPAR C&S BELT DRIVE PUMP KIT MOPAR C&S BELT DRIVE PUMP KIT SB CHEV C&S BELT DRIVE PUMP KIT SB FORD C&S BELT DRIVE PUMP KIT SB FORD C&S BELT DRIVE PUMP KIT SB FORD	\$18.50 \$1.37 \$399.99 \$69.99 \$199.99 \$83.99 \$0.00 \$149.99 \$4400.99 \$4400.39 \$149.99 \$149.99 \$149.99 \$149.99 \$149.99 \$149.99 \$149.99 \$149.99
390L 39R160K 4000-HO 4000-MR 4000-RU 4000A-BD 4000A-MR 4001-2.3LFORD 4001-BBC 4001-BERT 4001-BERT2 4001-BERT3 4001-BM 4001-CHRY 4001-CHRY 4001-SBC 4001-SBC 4001-SBF 4001-SBF 4001-SBP 4002 4002BT-10	BELT 390L N&S ADJUSTING NUT C&S BELT DRIVE PUMP ONLY ALC- NEW STYLE REBUILD KIT GAS 4000 BELT DRIVE REBUILD AND UPDATE 4000 PUMP BELT DRIVE BRACKET FOR 4000-HO ALCOHOL BELT DRIVE FUEL PUMP MINOR REB KIT ALCOHOL BELT DRIVE MOUNTING KIT 2.3L FORD C&S BELT DRIVE PUMP KIT BBC C&S BELT DRIVE FUEL PUMP - BERT MT AND DRIVE KIT -FUEL PUMP & AIR PUMP MOUNT/DRIVE BLOCK MT KIT SBC MOUNT AND DRIVE KIT BLOCK MT BBC C&S BELT DRIVE PUMP KIT MOPAR C&S BELT DRIVE PUMP KIT MOPAR C&S BELT DRIVE PUMP KIT SB CHEV C&S BELT DRIVE PUMP KIT SB FORD C&S BELT DRIVE PUMP KIT SB FORD C&S BELT DRIVE PUMP MTG KIT SB PONTIAC RON'S® SB BELT DRIVE FUEL PUMP SIZE "O" RON'S® TWIN GEAR OUTLET FITTING	\$18.50 \$1.37 \$399.99 \$69.99 \$199.99 \$83.99 \$0.00 \$149.99 \$149.99 \$149.99 \$149.99 \$149.99 \$149.99 \$149.99 \$149.99 \$149.99 \$149.99 \$149.99 \$149.99 \$149.99
390L 39R160K 4000-HO 4000-MR 4000-RU 4000A-BD 4000A-MR 4001-2.3LFORD 4001-BBC 4001-BERT 4001-BERT2 4001-BERT3 4001-BM 4001-CHRY 4001-CHRY 4001-SBC 4001-SBC 4001-SBF 4001-SBF 4001-SBP 4002 4002BT-10 4002BT-12	BELT 390L N&S ADJUSTING NUT C&S BELT DRIVE PUMP ONLY ALC- NEW STYLE REBUILD KIT GAS 4000 BELT DRIVE REBUILD AND UPDATE 4000 PUMP BELT DRIVE BRACKET FOR 4000-HO ALCOHOL BELT DRIVE FUEL PUMP MINOR REB KIT ALCOHOL BELT DRIVE MOUNTING KIT 2.3L FORD C&S BELT DRIVE PUMP KIT BBC C&S BELT DRIVE FUEL PUMP - BERT MT AND DRIVE KIT -FUEL PUMP & AIR PUMP MOUNT/DRIVE BLOCK MT KIT SBC MOUNT AND DRIVE KIT BLOCK MT BBC C&S BELT DRIVE PUMP KIT MOPAR C&S BELT DRIVE PUMP KIT MOPAR C&S BELT DRIVE PUMP KIT H.O. C&S BELT DRIVE PUMP KIT SB CHEV C&S BELT DRIVE PUMP KIT SB FORD C&S BELT DRIVE PUMP MTG KIT SB PONTIAC RON'S® SB BELT DRIVE FUEL PUMP SIZE "O" RON'S® TWIN GEAR OUTLET FITTING RON'S® INLET FITTING #2 PUMP	\$18.50 \$1.37 \$399.99 \$69.99 \$199.99 \$83.99 \$69.99 \$0.00 \$149.99 \$149.99 \$149.99 \$149.99 \$149.99 \$149.99 \$149.99 \$149.99 \$149.99 \$149.99 \$149.99 \$149.99 \$149.99
390L 39R160K 4000-HO 4000-MR 4000-RU 4000A-BD 4000A-MR 4001-2.3LFORD 4001-BBC 4001-BERT 4001-BERT2 4001-BERT3 4001-BM 4001-CHRY 4001-CHRY 4001-SBC 4001-SBF 4001-SBF 4001-SBF 4002 4002BT-10 4002BTFR 4003 4004	BELT 390L N&S ADJUSTING NUT C&S BELT DRIVE PUMP ONLY ALC- NEW STYLE REBUILD KIT GAS 4000 BELT DRIVE REBUILD AND UPDATE 4000 PUMP BELT DRIVE BRACKET FOR 4000-HO ALCOHOL BELT DRIVE FUEL PUMP MINOR REB KIT ALCOHOL BELT DRIVE MOUNTING KIT 2.3L FORD C&S BELT DRIVE PUMP KIT BBC C&S BELT DRIVE FUEL PUMP - BERT MT AND DRIVE KIT -FUEL PUMP & AIR PUMP MOUNT/DRIVE BLOCK MT KIT SBC MOUNT AND DRIVE KIT BLOCK MT BBC C&S BELT DRIVE PUMP KIT MOPAR C&S BELT DRIVE PUMP KIT MOPAR C&S BELT DRIVE PUMP KIT H.O. C&S BELT DRIVE PUMP KIT SB CHEV C&S BELT DRIVE PUMP KIT SB FORD C&S BELT DRIVE PUMP KIT SB PONTIAC RON'S® SB BELT DRIVE FUEL PUMP SIZE "O" RON'S® TWIN GEAR OUTLET FITTING RON'S® TLANGE MOUNT RON'S® BB BELT DRIVE FUEL PUMP "0-1/2" RONS® BELT DRIVE PUMP SIZE "1"	\$18.50 \$1.37 \$399.99 \$69.99 \$199.99 \$83.99 \$0.00 \$149.99 \$149.99 \$4400.39 \$149.99 \$149.99 \$149.99 \$149.99 \$149.99 \$149.99 \$149.99 \$149.99 \$Call Call Call
390L 39R160K 4000-HO 4000-MR 4000-RU 4000A-BD 4000A-MR 4001-2.3LFORD 4001-BBC 4001-BERT 4001-BERT2 4001-BERT3 4001-BM 4001-CHRY 4001-CHRY 4001-SBC 4001-SBF 4001-SBF 4001-SBF 4002 4002BT-10 4002BTFR 4003 4004 4004BTGP	BELT 390L N&S ADJUSTING NUT C&S BELT DRIVE PUMP ONLY ALC- NEW STYLE REBUILD KIT GAS 4000 BELT DRIVE REBUILD AND UPDATE 4000 PUMP BELT DRIVE BRACKET FOR 4000-HO ALCOHOL BELT DRIVE FUEL PUMP MINOR REB KIT ALCOHOL BELT DRIVE MOUNTING KIT 2.3L FORD C&S BELT DRIVE PUMP KIT BBC C&S BELT DRIVE FUEL PUMP - BERT MT AND DRIVE KIT -FUEL PUMP & AIR PUMP MOUNT/DRIVE BLOCK MT KIT SBC MOUNT AND DRIVE KIT BLOCK MT BBC C&S BELT DRIVE PUMP KIT MOPAR C&S BELT DRIVE PUMP KIT MOPAR C&S BELT DRIVE PUMP KIT H.O. C&S BELT DRIVE PUMP KIT SB CHEV C&S BELT DRIVE PUMP KIT SB FORD C&S BELT DRIVE PUMP KIT SB PONTIAC RON'S® SB BELT DRIVE FUEL PUMP SIZE "O" RON'S® TWIN GEAR OUTLET FITTING RON'S® BELT DRIVE FUEL PUMP "0-1/2" RONS® BELT DRIVE PUMP SIZE "1" RON'S® BELT DRIVE PUMP SIZE "1" RON'S® BELT DRIVE PUMP SIZE "1"	\$18.50 \$1.37 \$399.99 \$69.99 \$199.99 \$83.99 \$0.00 \$149.99 \$149.99 \$149.99 \$149.99 \$149.99 \$149.99 \$149.99 \$149.99 \$149.99 \$149.90
390L 39R160K 4000-HO 4000-MR 4000-RU 4000A-BD 4000A-MR 4001-2.3LFORD 4001-BBC 4001-BERT 4001-BERT2 4001-BERT3 4001-BM 4001-CHRY 4001-CHRY 4001-SBC 4001-SBF 4001-SBF 4001-SBF 4002 4002BT-10 4002BTFR 4003 4004 4004BTGP 4005BT-16	BELT 390L N&S ADJUSTING NUT C&S BELT DRIVE PUMP ONLY ALC- NEW STYLE REBUILD KIT GAS 4000 BELT DRIVE REBUILD AND UPDATE 4000 PUMP BELT DRIVE BRACKET FOR 4000-HO ALCOHOL BELT DRIVE FUEL PUMP MINOR REB KIT ALCOHOL BELT DRIVE MOUNTING KIT 2.3L FORD C&S BELT DRIVE PUMP KIT BBC C&S BELT DRIVE FUEL PUMP - BERT MT AND DRIVE KIT -FUEL PUMP & AIR PUMP MOUNT/DRIVE KIT-BERT- AIR PUMP MOUNT/DRIVE BLOCK MT KIT SBC MOUNT AND DRIVE KIT BLOCK MT BBC C&S BELT DRIVE PUMP KIT MOPAR C&S BELT DRIVE PUMP KIT SB CHEV C&S BELT DRIVE PUMP KIT SB CHEV C&S BELT DRIVE PUMP KIT SB FORD C&S BELT DRIVE PUMP KIT SB PONTIAC RON'S® SB BELT DRIVE FUEL PUMP SIZE "O" RON'S® TWIN GEAR OUTLET FITTING RON'S® BB BELT DRIVE FUEL PUMP "0-1/2" RON'S® BELT DRIVE PUMP SIZE "1" RON'S® BELT DRIVE PUMP SIZE "1" RON'S® TWIN GEAR INLET FITTING	\$18.50 \$1.37 \$399.99 \$69.99 \$199.99 \$83.99 \$0.00 \$149.99 \$440.99 \$440.39 \$149.99 \$149.99 \$149.99 \$149.99 \$149.99 \$149.99 \$149.99 \$149.99 \$149.99 \$149.99 \$149.99
390L 39R160K 4000-HO 4000-HO 4000-RU 4000-RU 4000A-BD 4000A-MR 4001-2.3LFORD 4001-BBC 4001-BERT 4001-BERT2 4001-BERT3 4001-BM 4001-CHRY 4001-CHRY 4001-SBC 4001-SBF 4001-SBF 4001-SBF 4002 4002BT-10 4002BT-12 4002BTFR 4003 4004 4004BTGP 4005BT-16 4005BTGP	BELT 390L N&S ADJUSTING NUT C&S BELT DRIVE PUMP ONLY ALC- NEW STYLE REBUILD KIT GAS 4000 BELT DRIVE REBUILD AND UPDATE 4000 PUMP BELT DRIVE BRACKET FOR 4000-HO ALCOHOL BELT DRIVE FUEL PUMP MINOR REB KIT ALCOHOL BELT DRIVE MOUNTING KIT 2.3L FORD C&S BELT DRIVE PUMP KIT BBC C&S BELT DRIVE FUEL PUMP - BERT MT AND DRIVE KIT -FUEL PUMP & AIR PUMP MOUNT/DRIVE KIT-BERT- AIR PUMP MOUNT/DRIVE BLOCK MT KIT SBC C&S BELT DRIVE PUMP KIT BBC C&S BELT DRIVE PUMP KIT BOC C&S BELT DRIVE PUMP KIT SB CHEV C&S BELT DRIVE PUMP KIT SB FORD C&S BELT DRIVE PUMP MTG KIT SB PONTIAC RON'S® SB BELT DRIVE FUEL PUMP SIZE "O" RON'S® TWIN GEAR OUTLET FITTING RON'S® BBELT DRIVE FUEL PUMP "0-1/2" RONS® FLANGE MOUNT RON'S® BBELT DRIVE FUEL PUMP "0-1/2" RON'S® BBELT DRIVE PUMP SIZE "1" RON'S® BELT DRIVE PUMP SIZE "1" RON'S® TWIN GEAR INLET FITTING RON'S® TWIN GEAR INLET FITTING	\$18.50 \$1.37 \$399.99 \$69.99 \$199.99 \$83.99 \$0.00 \$149.99 \$149.99 \$400.39 \$149.99 \$149.99 \$149.99 \$149.99 \$149.99 \$149.99 \$149.99 \$Call Call Call Call Call Call Call Cal
390L 39R160K 4000-HO 4000-HO 4000-RU 4000-RU 4000A-BD 4000A-MR 4001-2.3LFORD 4001-BBC 4001-BERT 4001-BERT2 4001-BERT3 4001-BM 4001-CHRY 4001-CHRY 4001-SBC 4001-SBF 4001-SBF 4001-SBF 4002 4002BT-10 4002BT-12 4002BTFR 4003 4004 4004BTGP 4005BTGP 4006BTGP	BELT 390L N&S ADJUSTING NUT C&S BELT DRIVE PUMP ONLY ALC- NEW STYLE REBUILD KIT GAS 4000 BELT DRIVE REBUILD AND UPDATE 4000 PUMP BELT DRIVE BRACKET FOR 4000-HO ALCOHOL BELT DRIVE FUEL PUMP MINOR REB KIT ALCOHOL BELT DRIVE FUEL PUMP MINOR REB KIT ALCOHOL BELT DRIVE FUEL PUMP FIT BBC C&S BELT DRIVE PUMP KIT BBC C&S BELT DRIVE FUEL PUMP - BERT MT AND DRIVE KIT-FUEL PUMP & AIR PUMP MOUNT/DRIVE BLOCK MT KIT SBC MOUNT AND DRIVE KIT BLOCK MT BBC C&S BELT DRIVE PUMP KIT MOPAR C&S BELT DRIVE PUMP KIT NOPAR C&S BELT DRIVE PUMP KIT SB CHEV C&S BELT DRIVE PUMP KIT SB FORD C&S BELT DRIVE PUMP KIT SB PONTIAC RON'S® SB BELT DRIVE FUEL PUMP SIZE "O" RON'S® TWIN GEAR OUTLET FITTING RON'S® BB BELT DRIVE FUEL PUMP "0-1/2" RON'S® BBLT DRIVE FUEL PUMP SIZE "1" RON'S® BELT DRIVE PUMP SIZE "1" RON'S® TWIN GEAR INLET FITTING RON'S® TWIN GEAR PUMP #1-1/2 (PUMP ONLY) RON'S® TWIN GEAR PUMP #2 (COMPLETE)	\$18.50 \$1.37 \$399.99 \$69.99 \$199.99 \$83.99 \$0.00 \$149.99 \$149.99 \$400.39 \$149.99 \$149.99 \$149.99 \$149.99 \$149.99 \$149.99 \$149.99 \$Call Call Call Call Call Call Call Cal
390L 39R160K 4000-HO 4000-HO 4000-RU 4000-RU 4000A-BD 4000A-MR 4001-2.3LFORD 4001-BBC 4001-BERT 4001-BERT2 4001-BERT3 4001-BM 4001-CHRY 4001-CHRY 4001-SBC 4001-SBF 4001-SBF 4001-SBF 4002 4002BT-10 4002BT-12 4002BTFR 4003 4004 4004BTGP 4005BTGP 4006BTGP 4006BTGP 4006BTGP	BELT 390L N&S ADJUSTING NUT C&S BELT DRIVE PUMP ONLY ALC- NEW STYLE REBUILD KIT GAS 4000 BELT DRIVE REBUILD AND UPDATE 4000 PUMP BELT DRIVE BRACKET FOR 4000-HO ALCOHOL BELT DRIVE FUEL PUMP MINOR REB KIT ALCOHOL BELT DRIVE MOUNTING KIT 2.3L FORD C&S BELT DRIVE FUEL PUMP KIT BBC C&S BELT DRIVE FUEL PUMP - BERT MT AND DRIVE KIT -FUEL PUMP & AIR PUMP MOUNT/DRIVE KIT-BERT- AIR PUMP MOUNT/DRIVE BLOCK MT KIT SBC MOUNT AND DRIVE KIT BLOCK MT BBC C&S BELT DRIVE PUMP KIT MOPAR C&S BELT DRIVE PUMP KIT HO. C&S BELT DRIVE PUMP KIT SB CHEV C&S BELT DRIVE PUMP KIT SB FORD C&S BELT DRIVE PUMP KIT SB FORD C&S BELT DRIVE PUMP KIT SB PONTIAC RON'S® SB BELT DRIVE FUEL PUMP SIZE "O" RON'S® TWIN GEAR OUTLET FITTING RON'S® TLANGE MOUNT RON'S® BELT DRIVE FUEL PUMP "0-1/2" RON'S® BELT DRIVE PUMP SIZE "1" RON'S® BELT DRIVE FUEL PUMP SIZE "1" RON'S® BELT DRIVE PUMP SIZE "1" RON'S® BELT DRIVE FUEL PUMP PONLY) RON'S® TWIN GEAR INLET FITTING RON'S® TWIN GEAR INLET FITTING RON'S® TWIN GEAR PUMP #1-1/2 (PUMP ONLY) RON'S® TWIN GEAR PUMP #1-1/2 (PUMP ONLY) RON'S® TWIN GEAR PUMP #2 (COMPLETE)	\$18.50 \$1.37 \$399.99 \$69.99 \$199.99 \$83.99 \$0.00 \$149.99 \$149.99 \$400.99 \$149.99 \$149.99 \$149.99 \$149.99 \$149.99 \$149.99 \$Call Call Call Call Call Call Call Cal
390L 39R160K 4000-HO 4000-HO 4000-MR 4000-RU 4000A-BD 4000A-MR 4001-2.3LFORD 4001-BBC 4001-BERT 4001-BERT2 4001-BERT3 4001-BM 4001-CHRY 4001-CHRY 4001-SBC 4001-SBC 4001-SBF 4001-SBF 4002 4002BT-10 4002BT-12 4002BTFR 4003 4004 4004BTGP 4005BTGP 4010-2	BELT 390L N&S ADJUSTING NUT C&S BELT DRIVE PUMP ONLY ALC- NEW STYLE REBUILD KIT GAS 4000 BELT DRIVE REBUILD AND UPDATE 4000 PUMP BELT DRIVE BRACKET FOR 4000-HO ALCOHOL BELT DRIVE FUEL PUMP MINOR REB KIT ALCOHOL BELT DRIVE MOUNTING KIT 2.3L FORD C&S BELT DRIVE PUMP KIT BBC C&S BELT DRIVE FUEL PUMP - BERT MT AND DRIVE KIT -FUEL PUMP & AIR PUMP MT AND DRIVE KIT -FUEL PUMP & AIR PUMP MOUNT/DRIVE BLOCK MT KIT SBC MOUNT AND DRIVE KIT BLOCK MT BBC C&S BELT DRIVE PUMP KIT MOPAR C&S BELT DRIVE PUMP KIT SB CHEV C&S BELT DRIVE PUMP KIT SB CHEV C&S BELT DRIVE PUMP KIT SB FORD C&S BELT DRIVE PUMP KIT SB PONTIAC RON'S® SB BELT DRIVE FUEL PUMP SIZE "O" RON'S® TWIN GEAR OUTLET FITTING RON'S® BB BELT DRIVE FUEL PUMP "0-1/2" RON'S® BELT DRIVE PUMP SIZE "1" RON'S® BB BELT DRIVE FUEL PUMP "0-1/2" RON'S® BELT DRIVE GAR (PUMP ONLY) RON'S® TWIN GEAR PUMP #1-1/2 (PUMP ONLY)	\$18.50 \$1.37 \$399.99 \$69.99 \$199.99 \$83.99 \$0.00 \$149.99 \$149.99 \$4400.39 \$149.99 \$149.99 \$149.99 \$149.99 \$149.99 \$149.99 \$Call Call Call Call Call Call Call Cal
390L 39R160K 4000-HO 4000-HO 4000-MR 4000-RU 4000A-BD 4000A-MR 4001-2.3LFORD 4001-BBC 4001-BERT 4001-BERT2 4001-BERT3 4001-BM 4001-CHRY 4001-LM 4001-SBC 4001-SBF 4001-SBF 4002 4002BT-10 4002BT-12 4002BTFR 4003 4004 4004BTGP 4006BTGP 4010-SBC-CS	BELT 390L N&S ADJUSTING NUT C&S BELT DRIVE PUMP ONLY ALC- NEW STYLE REBUILD KIT GAS 4000 BELT DRIVE REBUILD KIT GAS 4000 PUMP BELT DRIVE BRACKET FOR 4000-HO ALCOHOL BELT DRIVE FUEL PUMP MINOR REB KIT ALCOHOL BELT DRIVE MOUNTING KIT 2.3L FORD C&S BELT DRIVE PUMP KIT BBC C&S BELT DRIVE FUEL PUMP - BERT MT AND DRIVE KIT -FUEL PUMP & AIR PUMP MT AND DRIVE KIT-BERT- AIR PUMP MOUNT/DRIVE BLOCK MT KIT SBC C&S BELT DRIVE PUMP KIT BBC C&S BELT DRIVE PUMP KIT BLOCK MT BBC C&S BELT DRIVE PUMP KIT H.O. C&S BELT DRIVE PUMP KIT SB CHEV C&S BELT DRIVE PUMP KIT SB CORD C&S BELT DRIVE PUMP KIT SB FORD C&S BELT DRIVE PUMP WIT SB FORD C&S BELT DRIVE FUEL PUMP SIZE "O" RON'S® TWIN GEAR OUTLET FITTING RON'S® BELT DRIVE PUMP SIZE "I" RON'S® TWIN GEAR PUMP #1-1/2 (PUMP ONLY) RON'S® TWIN GEAR PUMP #2 (COMPLETE) RON'S® TWIN GEAR PUMP #2 (COMPLETE) RON'S® TWIN GEAR PUMP #2 (COMPLETE) RON'S® SBC DRAG MOUNT ONLY FOR BELT DRIVE PUMP RON'S® SBC DRAG MOUNT ONLY FOR BELT DRIVE PUMP	\$18.50 \$1.37 \$399.99 \$69.99 \$199.99 \$83.99 \$0.00 \$149.99 \$149.99 \$4400.39 \$149.99 \$149.99 \$149.99 \$149.99 \$149.99 \$149.99 \$Call Call Call Call Call Call Call Cal
390L 39R160K 4000-HO 4000-HO 4000-MR 4000-RU 4000A-BD 4000A-MR 4001-2.3LFORD 4001-BBC 4001-BERT 4001-BERT2 4001-BERT3 4001-BM 4001-CHRY 4001-CHRY 4001-SBC 4001-SBC 4001-SBF 4001-SBF 4002 4002BT-10 4002BT-12 4002BTFR 4003 4004 4004BTGP 4005BTGP 4010-2	BELT 390L N&S ADJUSTING NUT C&S BELT DRIVE PUMP ONLY ALC- NEW STYLE REBUILD KIT GAS 4000 BELT DRIVE REBUILD AND UPDATE 4000 PUMP BELT DRIVE BRACKET FOR 4000-HO ALCOHOL BELT DRIVE FUEL PUMP MINOR REB KIT ALCOHOL BELT DRIVE MOUNTING KIT 2.3L FORD C&S BELT DRIVE PUMP KIT BBC C&S BELT DRIVE FUEL PUMP - BERT MT AND DRIVE KIT -FUEL PUMP & AIR PUMP MT AND DRIVE KIT -FUEL PUMP & AIR PUMP MOUNT/DRIVE BLOCK MT KIT SBC MOUNT AND DRIVE KIT BLOCK MT BBC C&S BELT DRIVE PUMP KIT MOPAR C&S BELT DRIVE PUMP KIT SB CHEV C&S BELT DRIVE PUMP KIT SB CHEV C&S BELT DRIVE PUMP KIT SB FORD C&S BELT DRIVE PUMP KIT SB PONTIAC RON'S® SB BELT DRIVE FUEL PUMP SIZE "O" RON'S® TWIN GEAR OUTLET FITTING RON'S® BB BELT DRIVE FUEL PUMP "0-1/2" RON'S® BELT DRIVE PUMP SIZE "1" RON'S® BB BELT DRIVE FUEL PUMP "0-1/2" RON'S® BELT DRIVE GAR (PUMP ONLY) RON'S® TWIN GEAR PUMP #1-1/2 (PUMP ONLY)	\$59.99 \$18.50 \$1.37 \$399.99 \$69.99 \$199.99 \$83.99 \$69.99 \$0.00 \$149.99 \$400.39 \$149.99 \$149.99 \$149.99 \$149.99 \$149.99 \$Call Call Call Call Call Call Call Cal

4011-3	RON'S® SBC SLOT MOUNT FOR BELT DRIVE PUMP	Call
4011-4	RON'S® BB CHRYSLER MTG BRKT FOR BELT DRIVE PUMP	Call
4011-5	RON'S® MTG BRKT BBF HIGH MOUNT	Call
4011-7	RON'S® SB CHRYSLER MTG BRKT FOR BELT DRIVE PUMP	Call
4013	C&S CRANK MANDREL BB CHEVY	\$68.99
4013-1L	RON'S® EXTRA LONG SMALL BLOCK MANDREL/BELT DRIVE PUMP	Call
4014	C&S CRANK MANDREL SB CHEVY	\$54.99
4014-1L	RON'S® EXTRA LONG BB MANDREL/ BELT DRIVE PUMP	Call
4015	C&S CRANK MANDREL FORD	\$68.99
4016	C&S CRANK MANDREL MOPAR	\$89.99
4018	2-1/2" CRANK V-BELT PULLEY	\$34.99
4019	RON'S® 18 TOOTH CRANK PULLEY-ALUM AND OLD STYLE C&S	Çall
4020	16 TOOTH CRANK PULLEY C&S	\$39.99
4021	32 TOOTH PUMP PULLEY	\$39.99
4022	24 TOOTH PULLEY-C&S-3-1/8	\$39.99
4023	36 TOOTH PULLEY RONS	\$39.99
4023-AP	36 TOOTH MODIFIED RON'S PULLEY	\$54.00
4024	14 TOOTH CRANK-GILMER PULLEY 1"	\$64.99
4032-1	RON'S® FOOTBALL MOUNT BRACKET	Call
4037	RON'S® ADJ STRAP BELT DRIVE MOUNT	Call
4042	RON'S® SLTD/PUMP/DR/COMP	Call
4045	RON'S® DRIVE SPUD ENDERLY BBF	Call
4046	RON'S® DRIVE SPUD SPACER ENDERLY BBF	Call
4109	RON'S® FUEL PUMP CRANK PULLEY	Call
4120-BBF	6 VALVE BB FORD GAS PUMP	\$78.99
4120B	6 VALVE MECH PUMP GAS BBC	\$78.99
4120B-HD	6 VALVE MECH PUMP GAS BBC	\$156.99
4120B-HD-R	6 VALVE MECH PUMP HD GAS REBUILD	\$72.99
4120B-R	6 VALVE MECH PUMP GAS REBUILD	
		\$72.99
4120F	SBF/WINDSOR MECH PUMP	\$78.99
4120F-R	SBF/WINDSOR FORD MECH PUMP GAS REBUILD	\$72.99
4120M-HD	MOPAR 6 VALVE MECH PUMP GAS HD	\$249.99
4120M-HD-R	MOPAR 6 VALVE MECH PUMP HD GAS REBUILD	\$72.99
4120S	6 VALVE MECH PUMP GAS	\$78.99
4120S-HD	6 VALVE MECH PUMP GAS HEAVY DUTY (120 GPM)	\$156.99
4120S-HD-R	6 VALVE MECH PUMP HD GAS REBUILD	\$72.99
4120S-R	6 VALVE MECH PUMP GAS REBUILD	\$72.99
4150-G/A CONV.	MOD GAS 4150 TO ALC.	\$390.99
4150-HDWE	4150 HARDWARE KIT- GAS	\$29.99
4150-HDWE-2	4150 HARDWARE KIT- ALCOHOL	\$29.99
4150-SPAS	WOT SWITCH W/ SIDE PLATE 4150 HP 2 HOLE	\$51.99
41R218K	PUMP CAM	\$5.99
41R254AK	FAST IDLE CAM & PLATE ASSY.	\$12.35
41R290K	PUMP CAM	\$5.99
41R330K	PUMP CAM 30CC PINK	\$5.99
41R336K	PUMP CAM	\$5.99
41R427	PUMP CAM	\$5.99
41R466K	PUMP CAM	\$5.99
41R627	PUMP CAM (MACHINED)	\$5.99
41R643K	DOM PUMP CAMS GOLD	\$5.99
41R664K	5OCC PUMP CAM BROWN	\$5.99
4230B	6 VALVE MECH PUMP BBC ALC.	\$182.99
4230B-HD	6 VALVE MECH PUMP ALC HEAVY DU	\$239.99
4230B-HD-R	6 VALVE MECH PUMP ALC BBC	\$72.99
4230B-R	6 VALVE MECH PUMP ALC BBC	\$72.99
4230F	WINDSOR MECH PUMP ALC	\$208.99
4230F-R	WINDSOR FORD MECH PUMP ALC REBUILD	\$72.99
4230M-HD	6 VALVE MECH PUMP MOPAR HEAVY ALC	\$249.99
4230M-HD-R	6 VALVE MECH PUMP MOPAR ALC	\$72.99
4230M-R	6 VALVE MECH PUMP MOPAR ALC	\$72.99
4230S	6 VALVE MECH PUMP ALC	\$182.99
4230S-HD		
4230S-HD 4230S-HD-R	6 V MECH PUMP ALC HEAVY DUTY (230 GPM) 6 VALVE MECH PUMP ALC REBUILD	\$240.99
		\$72.99
4230S-R	6 VALVE MECH PUMP ALC	\$72.99
4301	LIGHT FUEL PUMP ROD	\$49.99
4301-E	FUEL PUMP ROD ENDS	\$0.00
4302	LIGHT FUEL PUMP ROD 1/16	\$49.99
4303	C&S ULTRA BLACK PUMP	\$150.00
43R205K	THROTTLE CONNECTING ROD 3310	\$1.95
43R505K	THROTTLE CONNECTING ROD	\$1.95
43R601K	SEC CONN ROD (DRAG LINK)	\$1.95
4400	METHANOL SPECIFIC GRAVITY CHECK KIT	\$110.49
4400-E	E85 FUEL TEST KIT	\$38.99
4402	REBUILD KIT FOR 6 VALVE PUMP 120GPH	\$41.00
4403	REBUILD KIT FOR 4230 MECH PUMPS	\$83.99

### ### ### ### ### ### ### ### ### ##	4404-G	PRESS SENS BYPASS REBUILD KIT	\$35.00
	4412	AIRHORN (CHOKE TOWER)	\$26.52
SPEES SERVE FUEL BYPASS AGS \$7.20			\$19.99
S901-91			
PRESS SENS BYPASS GREEN DIAFHRAMI ALC			
## ## ## ## ## ## ## ## ## ## ## ## ##			
### SERULLD A PRESS SENS FLUE BYPASS 3810 0 ### SERULLD A PRESS SENS FLUE BYPASS 3810 0 ### SERULLD A PRESS SENS SENS BYPASS 3410 0 ### SERULLD A PRESS SENS SENS BYPASS 3410 0 ### SERULLD A PRESS SENS SENS BYPASS 3410 0 ### SERULLD A PRESS SENS SENS BYPASS 3410 0 ### SERULLD A PRESS SENS SENS BYPASS 3410 0 ### SERULLD A PRESS SENS SENS BYPASS 3410 0 ### SERULLD A PRESS SENS SENS BYPASS 3410 0 ### SERULLD A PRESS SENS SENS BYPASS 3410 0 ### SERULLD A PRESS SENS SENS BYPASS 3410 0 ### SERULLD A PRESS SENS SENS BYPASS 3410 0 ### SERULLD A PRESS SENS SENS BYPASS 3410 0 ### SERULLD A PRESS SENS SENS BYPASS 3410 0 ### SERULLD A PRESS SENS SENS BYPASS 3410 0 ### SERULLD A PRESS SENS SENS BYPASS 3410 0 ### SERULLD A PRESS SENS BYPASS SENS BYPASS 3410 0 ### SERULLD A PRESS SENS BYPASS SENS BYPASS SENS BYPASS 3410 0 ### SERULLD A PRESS SENS BYPASS SE			
SERUIL DA PRESS SENS BYPASS \$41.00		 	
SECURITY	4502-50-G	PRESS. SENS. FUEL BYPASS	\$81.99
## # # # # # # # # # # # # # # # # # #	4502-50-R	REBUILD A PRESS SENS BYPASS	\$41.99
MECHANICAL PAYASS 1/2 BALL VAL. \$137.09	4502-72-R	REBUILD A PRESS SENS BYPASS	\$41.99
MECHANICAL BYRASS I/2 BALL VAL			\$83.99
SPACES STATES S			
4503LAC			
STATES S			
2 BBL MECHANICAL BYPASS MSEY FOR ALCOHOL \$1928. 4506.5			
MECH BYPASS WOFTTINGS, SLIDER LOG \$200.00 \$200.00 \$200.00 \$270.00		 	
MECH BYPASS DOM. WFITTINGS. SLIDER LOG \$279.06			
102 MECH BYPASS SILDER LOG WICAS FUEL BOWLS \$290.00			\$279.99
MECH. BYPASS ASSY-DOM WISLIDER \$200.06	4507	1/2" MECHANICAL BYPASS W/O LOG	\$150.99
12° BLUE BYPASS A12 PSI BOOST REFERENCED \$20.08.28	4508-CS	1/2" MECH BYPASS SLIDER LOG W/C&S FUEL BOWLS	\$299.99
	4509-S		\$299.99
4911 334* HIGH FLOW BOOST REFERENCED BYPASS \$249.99 4512 12* BLUE BYPASS BOOST REFERENCED 58 BEAT \$0.00 4516.5			\$208.99
127			\$35.99
4515-S DUAL PRESSURE BYPASS WISLIDER 4150 S188 DUAL PRESSURE BYPASS DOM-METHANOL S467-98 4516-S DUAL PRESSURE BYPASS WISLIDER DOM S466-98 4548AA ROCKER ARM BB S19.88 S19.88 S458107K BOOSTER STR LEG 390 S5.33 4587-16K BOOSTER FARE \$30 2 BBL S5.33 4587-16K BOOSTER FARE \$30 2 BBL S5.33 4587-16K BOOSTER PASS WISLIDER S5.33 4587-16K BOOSTER PASS S0 2 BBL S5.33 4587-16K BOOSTER STAILER (140 ID) S5.33 4587-16K BOOSTER STAILER (140 ID) S5.33 4587-16K BOOSTER DEPORTER BERTER SSAILER S5.33 4587-16K BOOSTER DEPORTER BERTER SSAILER S5.33 4587-16K BOOSTER DEPORTER BERTER SSAILER S5.33 4587-16K BOOSTER BERTER SSAI			
March Dual Pressure ByPass Wisilder - DOM \$466.95			· ·
4516-S DUAL PRESSURE BYPASS WISIDER -DOM \$46085 \$19.88 \$			
464PA		1	·
SS.33			
48R11BK BOOSTER 7449 350 2 BBL \$5.33 45R14BK \$50 BOOSTER \$5.33 45R154K BOOSTER STAIGHT LEG (140 ID) \$5.33 45R166K \$80 BOOSTER POPLEG \$5.33 45R266K 750 BOOSTER POPLEG \$5.33 45R291K ANNULAR BOOSTER \$5.33 45R286K 750 BOOSTER B SERIES \$5.33 4602 2 BBL FUEL LOG NON SLIDER \$4.98 4604-CS 48BL SLIDER FUEL LOG FOR CSS BOWLS \$100.98 4604-CS 48BL SLIDER FUEL LOG-STD BOWLS \$100.98 4605-S DOMINATOR SLIDER FUEL LOG-STD BOWLS \$100.98 4605-S DOMINATOR SLIDER FUEL LOG-STD BOWLS \$109.98 4605-S DOMINATOR SLIDER FUEL LOG-STD BOWLS \$109.98 4606-B 48BL SRREEL LOG-DUAL QUAD \$78.99 4607 3.2 FUEL LOG-STREET ROD \$46.98 4700 1 OT, FUEL LUBE \$16.98 4701 1 QT, C&S 25% ALC, 75% GAS BLENDING FLUID \$20.96 4704 1 GALLON FUEL LUBE \$1.96 4705 1 GAL C&S 25% ALC, 75% GAS B		 	
48R148K \$00 BOOSTER \$5.33 48R154K BOOSTER STAIGHT LEG (.140 ID) \$5.33 48R166K 850 BOOSTER DEPLEG \$5.33 48R206K 750 BOOSTER DEPLEG \$5.33 48R206K 750 BOOSTER P WENTUR! MACHINED \$5.33 48R206K 750 BOOSTER P WENTUR! MACHINED \$5.33 48R206K 750 BOOSTER SERIES \$5.33 48R206K 750 BOOSTER SERIES \$5.33 48R206K 750 BOOSTER B SERIES \$5.33 48R04-CS 4BBL SLIDER FUEL LOG-FOR C&S BOWLS \$109.99 4804-S 4BBL SLIDER FUEL LOG-STD BOWLS \$109.99 4805-S-1 DOMINATOR SLIDER FUEL LOG-STD BOWLS \$109.99 4805-S-1 DOMINATOR SLIDER FUEL LOG-STD BOWLS \$109.99 4805-S-1 DOMINATOR SLIDER FUEL LOG-STD BOWLS \$109.99 4806 4BBL BARREL LOG-DUAL QUAD \$78.99 4807 3-2 FUEL LOG-STREET ROD \$46.99 4700 1 QT. FUEL LUBE \$6.99 4700 1 QT. FUEL LUBE \$6.99 4704 1 QALLON FUEL LUBE \$6.99 4704 1 QALLON FUEL LUBE \$5.19 4705 1 QAL C&S 25% ALC. 75% GAS BLENDING FLUID \$20.99 4706 1 QAL CAS 25% ALC. 75% GAS BLENDING FLUID \$5.99 5-239-243-CS BUNA CAP ASSEMBLY \$7.99 500-PS SHAFT, PUMP NEW STYLE \$54.99 500-PS SHAFT, PUMP BELT DRIVE FUEL \$54.99 500-PS SHAFT, PUMP BELT DRIVE FUEL \$54.99 500-PS SHAFT, PUMP NEW STYLE \$54.99 500124 ADAPTOR, C&S METHANOL INJECTION KIT \$80.99 514776 600 4BB BAL FLOW ALC \$86.99 514776 600 4BB BAL FLOW ALC \$86.99 514777 600 4BB BAL FLOW ALC \$86.99 514779 750 4BB BAL FLOW ALC \$86.99 514779 750 4BB BAL FLOW ALC \$86.99 514779 750 4BB BAL FLOW ALC \$86.99 514777 600 4BB BAL FLOW ALC \$86.99 514778 750 4BB BAL FLOW ALC \$86.99 514779 750 4BB			
48R168K 850 BOOSTER PROPLEG \$5.33 45R206K 750 BOOSTER VENTURI MACHINED \$5.33 45R296K 750 BOOSTER VENTURI MACHINED \$5.33 45R296K 750 BOOSTER B SERIES \$5.33 45R296K 750 BOOSTER B SERIES \$5.33 4602 2 BBL FUEL LOG NON SLIDER \$4.89 4604-CS 4BBL SLIDER FUEL LOG FOR C&S BOWLS \$109.99 4604-CS 4BBL SLIDER FUEL LOG FOR C&S BOWLS \$109.99 4604-S 4BBL SLIDER FUEL LOG-STD BOWLS \$109.99 4605-S DOMINATOR SLIDER FUEL LOG-STD BOWLS \$109.99 4605-S-1 DOMINATOR SLIDER FUEL LOG-STD BOWLS \$109.99 4606-S 4BBL BARREL LOG-DUAL QUAD \$78.99 4606 4BBL BARREL LOG-DUAL QUAD \$78.99 4700 1QT. FUEL LUBE \$10.99 4700 1QT. FUEL LUBE \$1.99 4701 1QT. C&S 25% ALC. 75% GAS BLENDING FLUID \$20.99 4704 1GALLON FUEL LUBE \$5.19 4705 1GAL C&S 25% ALC. 75% GAS BLENDING FLUID \$5.99 4706 1GAL C&S 25% ALC. 75% GAS BLENDING FLUID \$5.99 500-PS 51AFT, PUMP BELT DRIVE FUEL \$5.49 500-PS 51AFT, PUMP BELT DRIVE FUEL \$5.49 500-PS 51AFT, PUMP RW STYLE \$5.49 5000-HO C&S BELT DRIVE FUEL \$5.49 50123 C&S METHANOL INJECTION KIT \$80.99 513310 750 V.S. 4 BBL ALC BAL FLOW 514776 500 2BBL ALC BAL FLOW 514777 500 2BBL ALC BAL FLOW 514779 750 4BBL BAL FLOW ALC 514779 750 4BBL BAL FLOW ALC 514779 750 4BBL BAL FLOW ALC 514777 650 4BBL BAL FLOW ALC 514777 550 4BBL BAL FLOW ALC 514777 550 4BBL BAL FLOW ALC 514779 750 4BBL BAL FLOW ALC 514779 750 4BBL BAL FLOW ALC 514779 750 4BBL BAL FLOW ALC 514777 650 4BBL BAL FLOW ALC 514779 750			\$5.33
49R290K 750 BOOSTER VENTURI MACHINED 55.33 49R291K ANNULAR BOOSTER	45R154K	BOOSTER STAIGHT LEG (.140 ID)	\$5.33
49R291K ANNULAR BOOSTER \$5.33 45R296K 750 BOOSTER B SERIES \$5.33 4604-CS 4BBL SLIDER FUEL LOG FOR C&S BOWLS \$10.99 4604-S 4BBL SLIDER FUEL LOG-STD BOWLS \$10.99 4605-S DOMINATOR SLIDER FUEL LOG-STD BOWLS \$10.99 4605-S-1 DOMINATOR SLIDER LOG-STD BOWLS \$10.99 4605-S-1 DOMINATOR SLIDER LOG-STD BOWLS \$10.99 4606-S-1 DOMINATOR SLIDER LOG-STD BOWLS \$10.99 4606-S-1 DOMINATOR SLIDER LOG-STD BOWLS \$10.99 4607 3-2 FUEL LOG-STREET ROD \$78.99 4607 3-2 FUEL LOG-STREET ROD \$16.99 4700 1 OT. FUEL LUBE \$16.99 4701 1 OT. C&S 25% ALC. 75% GAS BLENDING FLUID \$16.99 4704 1 GALLON FUEL LUBE \$1.99 4705 1 GALC &S 25% ALC. 75% GAS BLENDING FLUID \$5.99 4706 1 GALC &S 25% ALC. 75% GAS BLENDING FLUID \$5.99 500-PS SHAFT, PUMP BELT DRIVE FUEL \$54.99 500-PS SHAFT, PUMP BELT DRIVE FUEL	45R165K	850 BOOSTER DROPLEG	\$5.33
45R296K 750 BOOSTER B SERIES \$5.33 4602 2 2 BBL FUEL LOG NON SLIDER \$48.95 4604-CS 4BBL SLIDER FUEL LOG FOR 6&S BOWLS \$10.99 4604-CS 4BBL SLIDER FUEL LOG FOR 6&S BOWLS \$10.99 4604-S 4BBL SLIDER FUEL LOG STD BOWLS \$10.99 4605-S DOMINATOR SLIDER FUEL LOG-STD BOWLS \$10.99 4606-S DOMINATOR SLIDER FUEL LOG-STD BOWLS \$10.99 4606 4BBL BARREL LOG-DUAL QUAD \$78.99 4607 3-2 FUEL LOG-STRET ROD \$78.99 4607 3-2 FUEL LOG-STRET ROD \$46.99 47701 10.7. C&S 25% ALC. 75% GAS BLENDING FLUID \$20.99 47701 10.7. C&S 25% ALC. 75% GAS BLENDING FLUID \$20.99 47705 1 GAL C&S 25% ALC. 75% GAS BLENDING FLUID \$5.99 4706 1 GAL C&S 25% ALC. 75% GAS BLENDING FLUID \$5.99 4707 1 GAL C&S 25% ALC. 75% GAS BLENDING FLUID \$5.99 4708 50.0-PS 1 BUNA CAP ASSEMBLY \$7.99 50.0-PS 1 SHAFT, PUMP BELT DRIVE FUEL \$54.99 50.0-PS 1 SHAFT, PUMP NEW STYLE \$54.99 50.0-PS 1 SHAFT, PUMP SLID TRIVE FUEL \$54.99 50.0-PS 1 SHAFT, PUMP NEW STYLE \$54.99 50.0-PS 1 SHAFT, PUMP SLID RIVE FUEL \$54.	45R206K	750 BOOSTER VENTURI MACHINED	\$5.33
4602 2 BBL FUEL LOG NON SLIDER \$48.99 4604-CS 4BBL SLIDER FUEL LOG-FOR C&S BOWLS \$109.98 4604-S 4BBL SLIDER FUEL LOG-STD BOWLS \$109.99 4605-S DOMINATOR SLIDER FUEL LOG-STD BOWLS \$109.99 4606-S-1 DOMINATOR SLIDER FUEL LOG-STD BOWLS \$109.99 4606 4BBL BARREL LOG-DUAL QUAD \$78.99 4607 3-2 FUEL LOG-STREET ROD \$46.98 4700 1 T. FUEL LUBE \$16.99 4701 1 QT. C&S 25% ALC. 75% GAS BLENDING FLUID \$20.99 4704 1 GALLON FUEL LUBE \$51.99 4705 1 GAL C&S 25% ALC. 75% GAS BLENDING FLUID \$51.99 5-239-243-CS BUNA CAP ASSEMBLY \$7.99 500-PS SHAFT, PUMP BELT DRIVE FUEL \$64.99 500-PS SHAFT, PUMP BEW STYLE \$54.99 500-PS SHAFT, PUMP BEW STYLE \$54.99 500-PS SHAFT, PUMP BEW STYLE \$69.99 500123 CAS METHANOL INJECTION KIT \$80.99 514412 500 2BBL ALC BAL FLOW \$86.99 5144776			\$5.33
4604-CS			
4604-S 4BBL SLIDER FUEL LOG-STD BOWLS \$109.99 4605-S DOMINATOR SLIDER FUEL LOG-STD BOWLS \$109.99 4605-S-1 DOMINATOR SLIDER LOG-FOR C&S BOWLS \$109.99 4606 4BBL BARREL LOG-DUAL QUAD \$78.99 4607 3-2-FUEL LOG-STREET ROD \$46.99 4607 3-2-FUEL LOG-STREET ROD \$46.99 4700 1 QT. FUEL LUBE \$16.99 4701 1 QT. C&S 25% ALC. 75% GAS BLENDING FLUID \$20.99 4704 1 GALLON FUEL LUBE \$51.99 4705 1 GAL C&S 25% ALC. 75% GAS BLENDING FLUID \$51.99 4706 1 GAL C&S 25% ALC. 75% GAS BLENDING FLUID \$59.99 5-239-243-CS BUNA CAP ASSEMBLY \$7.99 5-239-243-CS BUNA CAP ASSEMBLY \$7.99 500-PS SHAFT, PUMP BELT DRIVE FUEL \$54.99 500-PS SHAFT, PUMP BELT DRIVE FUEL \$54.99 500-PS SHAFT, PUMP NEW STYLE \$54.99 500-DS SHAFT, PUMP NEW STYLE \$54.99 500-DS C&S BEIT DRIVE FUEL PUMP 1500HP \$485.00 500123 C&S METHANOL INJECTION KIT \$499.00 500124 ADAPTOR, C&S METHANOL INJECTION KIT \$80.99 513310 750 V.S. 4 BBL ALC BAL FLOW \$880.99 514716 600 4 BBL BAL FLOW ALC \$814.99 514777 650 4BBL BAL FLOW ALC \$814.99 514779 750 4BBL BAL FLOW ALC \$814.99 514779 750 4BBL BAL FLOW ALC \$814.99 514748 350 2BBL ALC BAL FLOW \$986.99 514748 350 2BBL ALC CARB \$788.99 514412 500 2BBL ALC CARB \$788.99 514748 350 2BBL ALC CARB \$788.99 514748 350 2BBL ALC CARB \$788.99 514777 650 4BBL BAL FLOW ALC \$849.99 514779 750 4BBL BAL FLOW ALC \$876.99 514777 650 4BBL BAL FLOW ALC \$849.99 514779 750 4BBL BAL FLOW ALC \$849.99 514779 750 4BBL BAL FLOW ALC \$849.99 514779 750 4BBL BAL FLOW ALC \$849.99 514777 650 4BBL BAL FLOW ALC \$876.99 514777 650 4BBL BAL FLOW ALC \$849.99 514779 750 4BBL BAL FLOW ALC \$849.99 514777 650 4BBL BAL FLOW ALC \$849.99 514779 750 4BBL MOD FLOW ALC \$969.99 514799 750 4BBL MOD FL			*
4605-S DOMINATOR SLIDER FUEL LOG-STD BOWLS \$109.99 4605-S-1 DOMINATOR SLIDER LOG FOR C&S BOWLS \$109.99 4606 4BBL BARREL LOG-DUAL QUAD \$78.99 4607 3-2 FUEL LOG-STREET ROD \$46.99 4700 1 QT. FUEL LUBE \$16.99 4701 1 OT. C&S 25% ALC. 75% GAS BLENDING FLUID \$20.98 4704 1 GALLON FUEL LUBE \$51.99 4705 1 GAL C&S 25% ALC. 75% GAS BLENDING FLUID \$59.99 5239-243-CS BUNA CAP ASSEMBLY \$7.98 500-PS SHAFT, PUMP BELT DRIVE FUEL \$54.99 500-PS1 SHAFT, PUMP NEW STYLE \$54.99 500-PS1 SHAFT, PUMP NEW STYLE \$54.99 500123 C&S METHANOL INJECTION KIT \$499.00 500124 ADAPTOR, C&S METHANOL INJECTION KIT \$80.99 514412 500 2BBL ALC BAL FLOW \$885.99 514776 600 4 BBL BAL FLOW ALC \$846.99 514779 750 4BBL BAL FLOW ALC \$846.99 51618S AIR CLEANER STUD 516 (CENTER) \$4.99 517448			
4805-S-1 DOMINATOR SLIDER LOG FOR C&S BOWLS \$109.92 4806 48BL BARREL LOG-DUAL QUAD \$78.93 4807 3-2 FUEL LOG-STREET ROD \$46.93 4700 1 QT. FUEL LUBE \$16.99 4701 1 OT. C&S 25% ALC. 75% GAS BLENDING FLUID \$20.99 4704 1 GALLON FUEL LUBE \$51.99 4705 1 GAL C&S 25% ALC. 75% GAS BLENDING FLUID \$59.99 5-239-243-CS BUNA CAP ASSEMBLY \$7.99 500-PS SHAFT, PUMP BELT DRIVE FUEL \$54.99 500-PS SHAFT, PUMP NEW STYLE \$54.99 500-PS SHAFT, PUMP NEW STYLE \$54.99 500-PS SHAFT, PUMP NEW STYLE \$54.99 500123 C&S BELT DRIVE FUEL PUMP 1500HP \$485.00 500124 ADAPTOR, C&S METHANOL INJECTION KIT \$80.99 513310 750 V.S. 4 BBL ALC BAL FLOW \$513310 750 V.S. 4 BBL ALC BAL FLOW \$514777 600 4 BBL BAL FLOW ALC \$14779 750 4 BBL BAL FLOW ALC \$816.99 514779 750 4 BBL BAL FLOW ALC \$816.99 517448 350 2BBL ALC CARB \$768.99 5180507 390H 4 BBL ALC CARB \$768.99 533310 750 V.S. 4 BBL ALC CARB \$768.99 514414 ROCH BAL FLOW BLC \$816.99 537479 750 4 BBL BAL FLOW ALC \$816.99 5375 534777 550 4 BBL ALC CARB \$768.99 533310 750 V.S. 4 BBL ALC CARB \$768.99 533310 750 V.S. 4 BBL ALC CARB \$768.99 534779 750 4 BBL BAL FLOW ALC \$849.99 534779 750 4 BBL BAL FLOW ALC \$869.99 534779 750 4 BBL BALC MOD FLOW \$934.99 534779 750 4 BBL MOD FLOW ALC \$869.99 534779 750 4 BBL ALC MOD FLOW \$934.99 534779 750 4 BBL MOD FLOW ALC \$869.99 534779 550 4 BBL MOD FLOW ALC \$869.99 534789 750 4 BBL ALC MOD FLOW \$1,000.99 534789 534789 536425 650 2 BBL MOD FLOW ALC \$966.99 536925 5369			
4606 4BBL BARREL LOG-DUAL QUAD \$78.99 4607 3-2 FUEL LOG-STREET ROD \$46.99 4700 1 OT. FUEL LUBE \$16.99 4701 1 OT. C&S 25% ALC. 75% GAS BLENDING FLUID \$20.99 4704 1 GALLON FUEL LUBE \$51.99 4705 1 GAL C&S 25% ALC. 75% GAS BLENDING FLUID \$59.99 4706 1 GALCAS 25% ALC. 75% GAS BLENDING FLUID \$59.99 4707 1 GALCAS 25% ALC. 75% GAS BLENDING FLUID \$59.99 500-PS BUNA CAP ASSEMBLY \$7.99 500-PS SHAFT, PUMP BELT DRIVE FUEL \$54.99 500-PS1 SHAFT, PUMP NEW STYLE \$54.99 500-PO1 C&S BELT DRIVE FUEL PUMP 1500HP \$485.00 500123 CAS METHANOL INJECTION KIT \$499.00 500124 ADAPTOR, C&S METHANOL INJECTION KIT \$80.99 513310 750 V.S. 4 BBL ALC BAL FLOW \$560.99 514412 500 2BBL ALC BAL FLOW \$560.99 514776 600 4 BBL BAL FLOW ALC \$816.99 514777 650 4BBL BAL FLOW ALC \$816.99 514779 750 4BBL BAL FLOW ALC \$816.99 51618S AIR CLEANER STUD 5/16 (CENTER) \$4.99 517448 350 2BBL ALC CARB \$768.99 5180507 390HP 4BBL ALC BAL FLOW \$150.00 533310 750 V.S. 4 BBL ALC CARB \$768.99 518114 ROCH BAL FLOW HALC \$160.00 518114 ROCH BAL FLOW HALC \$160.00 518114 ROCH BAL FLOW ALC \$876.99 514779 750 4BBL BAL FLOW ALC \$876.99 514779 750 4BBL BAL FLOW ALC \$876.99 5180507 390HP 4BBL ALC BAL FLOW \$160.00 534781 800 BBL ALC CARB \$768.99 534777 650 4BBL ALC OND FLOW \$934.99 534777 650 4BBL ALC MOD FLOW \$785.99 534779 750 4BBL BAL FLOW ALC \$876.99 534779 750 4BBL BAL FLOW ALC \$869.99 534779 750 4BBL BALD FLOW ALC \$869.99 534789 750 4BBL MOD FLOW ALC \$869.99 534759 1050 DOM MOD FLOW ALC \$869.99 53475 1050 DOM MOD ALC-6BBL			
4607 3-2 FUEL LOG-STREET ROD \$46.99 4700 1 QT. FUEL LUBE \$16.99 4701 1 QT. C&S 25% ALC. 75% GAS BLENDING FLUID \$20.99 4704 1 GALLON FUEL LUBE \$51.99 4705 1 GAL C&S 25% ALC. 75% GAS BLENDING FLUID \$59.99 4706 1 GAL C&S 25% ALC. 75% GAS BLENDING FLUID \$59.99 4706 1 GAL C&S 25% ALC. 75% GAS BLENDING FLUID \$59.99 500-PS SHAFT, PUMP BELT DRIVE FUEL \$54.99 500-PS SHAFT, PUMP NEW STYLE \$54.99 500-PS1 SHAFT, PUMP NEW STYLE \$54.99 514412 SD0 2BBL ALC BAL FLOW \$56.99 514776 SD0 2BBL ALC BAL FLOW ALC \$84.99 514776 SD0 4BBL BAL FLOW ALC \$84.99 514779 T50 4BBL BAL FLOW ALC \$84.99 517448 350 2BBL ALC CARB \$768.99 517448 350			
4700 1 QT. FUEL LUBE \$16.99 4701 1 QT. C&S 25% ALC. 75% GAS BLENDING FLUID \$20.99 4704 1 GALLON FUEL LUBE \$51.99 4705 1 GAL C&S 25% ALC. 75% GAS BLENDING FLUID \$59.99 5-239-243-CS BUNA CAP ASSEMBLY \$7.99 500-PS SHAFT, PUMP BELT DRIVE FUEL \$54.99 500-PS1 SHAFT, PUMP NEW STYLE \$54.99 500-HO C&S BELT DRIVE FUEL PUMP 1500HP \$485.00 500123 C&S METHANOL INJECTION KIT \$499.00 500124 ADAPTOR, C&S METHANOL INJECTION KIT \$80.99 514412 500 2BBL ALC BAL FLOW \$869.99 514776 600 4 BBL BAL FLOW ALC \$816.99 514779 750 4BBL BAL FLOW ALC \$876.99 514779 750 4BBL BAL FLOW ALC \$876.99 5180507 390H P 4BBL ALC BAL FLOW \$1,601.00 5180507 390H P 4BBL ALC BAL FLOW ALC \$876.99 533310 750 V.S. 4 BBL ALC MOD FLOW \$1,601.00 584114 ROCH BAL FLOW 11/4 ALCOHOL \$64.93 534779 750 4BBL MOD FLOW ALC \$986.99 534781			
4704 1 GALLON FUEL LUBE \$51.99 4705 1 GAL C&S 25% ALC. 75% GAS BLENDING FLUID \$59.99 5-239-243-CS BUNA CAP ASSEMBLY \$7.99 500-PS SHAFT, PUMP BELT DRIVE FUEL \$54.99 500-PS1 SHAFT, PUMP NEW STYLE \$54.99 500-PS1 SHAFT, PUMP NEW STYLE \$54.99 5000-HO C&S BELT DRIVE FUEL PUMP 1500HP \$485.00 500123 C&S METHANOL INJECTION KIT \$499.00 500124 ADAPTOR, C&S METHANOL INJECTION KIT \$80.99 513310 750 V.S. 4 BBL ALC BAL FLOW \$768.99 514472 500 2BBL ALC BAL FLOW \$768.99 514776 600 4 BBL BAL FLOW ALC \$816.99 514779 750 4BBL BAL FLOW ALC \$849.99 51618S AIR CLEANER STUD 5/16 (CENTER) \$4.99 517448 350 2BBL ALC CARB \$768.99 5180507 390HP 4BBL ALC BAL FLOW \$1,601.00 518114 ROCH BAL FLOW 1-1/4 ALCOHOL \$649.99 533310 750 V.S. 4 BBL ALC. MOD FLOW \$34.99 534412 5			\$16.99
4705 1 GAL C&S 25% ALC. 75% GAS BLENDING FLUID \$59.99 5-239-243-CS BUNA CAP ASSEMBLY \$7.99 500-PS SHAFT, PUMP BELT DRIVE FUEL \$54.99 500-PS1 SHAFT, PUMP NEW STYLE \$54.99 5000-HO C&S BELT DRIVE FUEL PUMP 1500HP \$485.00 500123 C&S METHANOL INJECTION KIT \$499.00 500124 ADAPTOR, C&S METHANOL INJECTION KIT \$80.99 513310 750 V.S. 4 BBL ALC BAL FLOW \$850.99 514412 500 2BBL ALC BAL FLOW \$768.99 514776 600 4 BBL BAL FLOW ALC \$816.99 514777 650 4BBL BAL FLOW ALC \$876.99 514779 750 4BBL BAL FLOW ALC \$876.99 51618S AIR CLEANER STUD 5/16 (CENTER) \$4.99 517448 330 2BBL ALC CARB \$768.99 5180507 390HP 4BBL ALC BAL FLOW \$1,601.00 518114 ROCH BAL FLOW 1-1/4 ALCOHOL \$649.99 534772 650 4BBL MOD FLOW ALC \$93.99 534773 650 4BBL MOD FLOW ALC \$960.99 534781 850 MOD FLOW ALC W/O CHOKE \$1,090.99 534789	4701	1 QT. C&S 25% ALC. 75% GAS BLENDING FLUID	\$20.99
5-239-243-CS BUNA CAP ASSEMBLY \$7.99 500-PS SHAFT, PUMP BELT DRIVE FUEL \$54.99 500-PS1 SHAFT, PUMP NEW STYLE \$54.99 5000-HO C&S BELT DRIVE FUEL PUMP 1500HP \$485.00 500123 C&S METHANOL INJECTION KIT \$499.00 500124 ADAPTOR, C&S METHANOL INJECTION KIT \$80.99 513310 750 V.S. 4 BBL ALC BAL FLOW \$568.99 514776 600 4 BBL BAL FLOW ALC \$816.99 514779 650 4BBL BAL FLOW ALC \$849.99 514779 750 4BBL BAL FLOW ALC \$876.89 51618S AIR CLEANER STUD 5/16 (CENTER) \$4.99 517448 350 2BBL ALC GARB \$768.99 5180507 390HP 4BBL ALC BAL FLOW \$1,601.00 518114 ROCH BAL FLOW 1-1/4 ALCOHOL \$649.99 533310 750 V.S. 4 BBL MOD FLOW \$96.99 534412 500 2BBL ALC MOD FLOW \$96.99 534777 650 4BBL MOD FLOW ALC \$96.99 534781 850 MOD FLOW ALC W/O CHOKE \$96.99 534789 750 4BBL MOD FL	4704	1 GALLON FUEL LUBE	\$51.99
500-PS SHAFT, PUMP BELT DRIVE FUEL \$54.99 500-PS1 SHAFT, PUMP NEW STYLE \$54.99 5000-HO C&S BELT DRIVE FUEL PUMP 1500HP \$485.00 500123 C&S METHANOL INJECTION KIT \$499.00 500124 ADAPTOR, C&S METHANOL INJECTION KIT \$80.99 513310 750 V.S. 4 BBL ALC BAL FLOW \$850.99 514412 500 2BBL ALC BAL FLOW \$768.99 514776 600 4 BBL BAL FLOW ALC \$816.99 514777 650 4BBL BAL FLOW ALC \$849.99 514779 750 4BBL BAL FLOW ALC \$876.99 51618S AIR CLEANER STUD 5/16 (CENTER) \$4.99 517448 350 2BBL ALC CARB \$768.99 5180507 390HP 4BBL ALC BAL FLOW \$1,601.00 518114 ROCH BAL FLOW 1-1/4 ALCOHOL \$649.99 534712 500 2BBL ALC. MOD FLOW \$393.49 534779 750 4BBL MOD FLOW ALC \$986.99 534781 850 MOD FLOW ALC \$986.99 534781 850 MOD FLOW ALC \$986.99 534789 750 4BBL MOD FLO ALC OHOKE<	4705	1 GAL C&S 25% ALC. 75% GAS BLENDING FLUID	\$59.99
500-PS1 SHAFT, PUMP NEW STYLE \$54.99 5000-HO C&S BELT DRIVE FUEL PUMP 1500HP \$485.00 500123 C&S METHANOL INJECTION KIT \$499.00 500124 ADAPTOR, C&S METHANOL INJECTION KIT \$80.99 513310 750 V.S. 4 BBL ALC BAL FLOW \$850.99 514412 500 2BBL ALC BAL FLOW \$768.99 514776 600 4 BBL BAL FLOW ALC \$816.99 514777 650 4BBL BAL FLOW ALC \$849.99 514779 750 4BBL BAL FLOW ALC \$876.99 51618S AIR CLEANER STUD 5/16 (CENTER) \$4.99 517448 350 2BBL ALC CARB \$768.99 5180507 390HP 4BBL ALC BAL FLOW \$1,601.00 518114 ROCH BAL FLOW 1-1/4 ALCOHOL \$649.99 533310 750 V.S. 4 BBL ALC. MOD FLOW \$934.99 534777 650 4BBL MOD FLOW ALC \$986.99 534779 750 4BBL MOD FLOW ALC \$986.99 534781 850 MOD FLOW ALC W/O CHOKE \$1,090.99 534789 750 4BBL 1 3/4 B ALC MOD FLOW \$1,090.99 536425 <td< td=""><td></td><td></td><td>\$7.99</td></td<>			\$7.99
5000-HO C&S BELT DRIVE FUEL PUMP 1500HP \$485.00 500123 C&S METHANOL INJECTION KIT \$499.00 500124 ADAPTOR, C&S METHANOL INJECTION KIT \$80.98 513310 750 V.S. 4 BBL ALC BAL FLOW \$850.99 514412 500 2BBL ALC BAL FLOW \$768.99 514776 600 4 BBL BAL FLOW ALC \$816.99 514777 650 4BBL BAL FLOW ALC \$849.99 514779 750 4BBL BAL FLOW ALC \$876.99 51618S AIR CLEANER STUD 5/16 (CENTER) \$4.99 51744B 350 2BBL ALC CARB \$768.98 5180507 390HP 4BBL ALC BAL FLOW \$1,601.00 51R114 ROCH BAL FLOW 1-1/4 ALCOHOL \$649.99 533310 750 V.S. 4 BBL ALC. MOD FLOW \$934.99 534777 650 4BBL MOD FLOW ALC \$986.99 534789 750 4BBL MOD FLOW ALC \$1,090.99 534789 750 4BBL MOD FLOW ALC \$1,090.99 536425 650 2BBL MOD FLO ALCOHOL \$986.99 539375 1050 DOM MOD ALC-4BBL \$1,193.99			
500123 C&S METHANOL INJECTION KIT \$499.00 500124 ADAPTOR, C&S METHANOL INJECTION KIT \$80.99 513310 750 V.S. 4 BBL ALC BAL FLOW \$850.98 514412 500 2BBL ALC BAL FLOW \$768.99 514776 600 4 BBL BAL FLOW ALC \$816.99 514777 650 4BBL BAL FLOW ALC \$876.99 514779 750 4BBL BAL FLOW ALC \$876.99 51618S AIR CLEANER STUD 5/16 (CENTER) \$4.99 517448 350 2BBL ALC CARB \$768.99 5180507 390HP 4BBL ALC BAL FLOW \$1,601.00 518114 ROCH BAL FLOW 1-1/4 ALCOHOL \$649.99 533310 750 V.S. 4 BBL ALC. MOD FLOW \$795.99 534777 650 4BBL MOD FLOW ALC \$986.99 534781 850 MOD FLOW ALC \$961.99 534789 750 4BBL 13/4 B ALC MOD FLOW \$1,090.99 536425 650 2BBL MOD FLO ALCOHOL \$986.99 539375 1050 DOM MOD ALC-4BBL \$1,193.99		,	
500124 ADAPTOR, C&S METHANOL INJECTION KIT \$80.99 513310 750 V.S. 4 BBL ALC BAL FLOW \$850.99 514412 500 2BBL ALC BAL FLOW \$768.99 514776 600 4 BBL BAL FLOW ALC \$816.99 514777 650 4BBL BAL FLOW ALC \$849.98 514779 750 4BBL BAL FLOW ALC \$876.99 51618S AIR CLEANER STUD 5/16 (CENTER) \$4.99 517448 350 2BBL ALC CARB \$768.99 5180507 390HP 4BBL ALC BAL FLOW \$1,601.00 51R114 ROCH BAL FLOW 1-1/4 ALCOHOL \$649.99 533310 750 V.S. 4 BBL ALC. MOD FLOW \$934.99 534412 500 2BBL ALC. MOD FLOW \$795.99 534777 650 4BBL MOD FLOW ALC \$986.99 534781 850 MOD FLOW ALC W/O CHOKE \$1,090.99 534789 750 4BBL 1 3/4 B ALC MOD FLOW \$1,090.99 539375 1050 DOM MOD ALC-4BBL \$1,193.99	15000 HO		\$485.00
513310 750 V.S. 4 BBL ALC BAL FLOW \$850.99 514412 500 2BBL ALC BAL FLOW \$768.99 514776 600 4 BBL BAL FLOW ALC \$816.99 514777 650 4BBL BAL FLOW ALC \$849.99 514779 750 4BBL BAL FLOW ALC \$876.99 51618S AIR CLEANER STUD 5/16 (CENTER) \$4.99 51744B 350 2BBL ALC CARB \$768.98 5180507 390HP 4BBL ALC BAL FLOW \$1,601.00 51R114 ROCH BAL FLOW 1-1/4 ALCOHOL \$649.99 533310 750 V.S. 4 BBL ALC. MOD FLOW \$934.99 534412 500 2BBL ALC. MOD FLOW \$795.98 534777 650 4BBL MOD FLOW ALC \$961.99 534781 850 MOD FLOW ALC W/O CHOKE \$1,090.99 534789 750 4BBL 1 3/4 B ALC MOD FLOW \$1,090.99 536425 650 2BBL MOD FLO ALCOHOL \$986.99 539375 1050 DOM MOD ALC-4BBL \$1,193.99			¢400.00
514412 500 2BBL ALC BAL FLOW \$768.99 514776 600 4 BBL BAL FLOW ALC \$816.99 514777 650 4BBL BAL FLOW ALC \$849.99 514779 750 4BBL BAL FLOW ALC \$876.99 51618S AIR CLEANER STUD 5/16 (CENTER) \$4.99 517448 350 2BBL ALC CARB \$768.99 5180507 390HP 4BBL ALC BAL FLOW \$1,601.00 51R114 ROCH BAL FLOW 1-1/4 ALCOHOL \$649.99 533310 750 V.S. 4 BBL ALC. MOD FLOW \$934.99 534412 500 2BBL ALC. MOD FLOW \$795.99 534777 650 4BBL MOD FLOW ALC \$986.99 534781 850 MOD FLOW ALC \$961.99 534789 750 4BBL 1 3/4 B ALC MOD FLOW \$1,090.99 536425 650 2BBL MOD FLO ALCOHOL \$986.99 539375 1050 DOM MOD ALC-4BBL \$1,193.99	500123	C&S METHANOL INJECTION KIT	
514776 600 4 BBL BAL FLOW ALC \$816.99 514777 650 4BBL BAL FLOW ALC \$849.99 514779 750 4BBL BAL FLOW ALC \$876.99 51618S AIR CLEANER STUD 5/16 (CENTER) \$4.99 517448 350 2BBL ALC CARB \$768.99 5180507 390HP 4BBL ALC BAL FLOW \$1,601.00 51R114 ROCH BAL FLOW 1-1/4 ALCOHOL \$649.99 533310 750 V.S. 4 BBL ALC. MOD FLOW \$934.99 534412 500 2BBL ALC. MOD FLOW \$795.99 534777 650 4BBL MOD FLOW ALC \$986.99 534781 850 MOD FLOW ALC \$961.99 534789 750 4BBL 1 3/4 B ALC MOD FLOW \$1,090.99 536425 650 2BBL MOD FLO ALCOHOL \$986.99 539375 1050 DOM MOD ALC-4BBL \$1,193.99	500123 500124	C&S METHANOL INJECTION KIT ADAPTOR, C&S METHANOL INJECTION KIT	\$80.99
514777 650 4BBL BAL FLOW ALC \$849.99 514779 750 4BBL BAL FLOW ALC \$876.99 51618S AIR CLEANER STUD 5/16 (CENTER) \$4.99 517448 350 2BBL ALC CARB \$768.99 5180507 390HP 4BBL ALC BAL FLOW \$1,601.00 51R114 ROCH BAL FLOW 1-1/4 ALCOHOL \$649.99 533310 750 V.S. 4 BBL ALC. MOD FLOW \$934.99 534412 500 2BBL ALC. MOD FLOW \$795.99 534777 650 4BBL MOD FLOW ALC \$986.99 534779 750 4BBL MOD FLOW ALC \$961.99 534781 850 MOD FLOW ALC W/O CHOKE \$1,090.99 534789 750 4BBL 1 3/4 B ALC MOD FLOW \$1,090.99 536425 650 2BBL MOD FLO ALCOHOL \$986.99 539375 1050 DOM MOD ALC-4BBL \$1,193.99	500123 500124 513310	C&S METHANOL INJECTION KIT ADAPTOR, C&S METHANOL INJECTION KIT 750 V.S. 4 BBL ALC BAL FLOW	\$80.99 \$850.99
514779 750 4BBL BAL FLOW ALC \$876.99 51618S AIR CLEANER STUD 5/16 (CENTER) \$4.99 517448 350 2BBL ALC CARB \$768.99 5180507 390HP 4BBL ALC BAL FLOW \$1,601.00 51R114 ROCH BAL FLOW 1-1/4 ALCOHOL \$649.99 533310 750 V.S. 4 BBL ALC. MOD FLOW \$934.99 534412 500 2BBL ALC. MOD FLOW \$795.99 534777 650 4BBL MOD FLOW ALC \$986.99 534779 750 4BBL MOD FLOW ALC \$961.99 534781 850 MOD FLOW ALC W/O CHOKE \$1,090.99 534789 750 4BBL 1 3/4 B ALC MOD FLOW \$1,090.99 536425 650 2BBL MOD FLO ALCOHOL \$986.99 539375 1050 DOM MOD ALC-4BBL \$1,193.99	500123 500124 513310 514412	C&S METHANOL INJECTION KIT ADAPTOR, C&S METHANOL INJECTION KIT 750 V.S. 4 BBL ALC BAL FLOW 500 2BBL ALC BAL FLOW	\$80.99 \$850.99 \$768.99
517448 350 2BBL ALC CARB \$768.99 5180507 390HP 4BBL ALC BAL FLOW \$1,601.00 51R114 ROCH BAL FLOW 1-1/4 ALCOHOL \$649.99 533310 750 V.S. 4 BBL ALC. MOD FLOW \$934.99 534412 500 2BBL ALC. MOD FLOW \$795.99 534777 650 4BBL MOD FLOW ALC \$986.99 534779 750 4BBL MOD FLOW ALC \$961.99 534781 850 MOD FLOW ALC W/O CHOKE \$1,090.99 534789 750 4BBL 1 3/4 B ALC MOD FLOW \$1,090.99 536425 650 2BBL MOD FLO ALCOHOL \$986.99 539375 1050 DOM MOD ALC-4BBL \$1,193.99	500123 500124 513310 514412 514776	C&S METHANOL INJECTION KIT ADAPTOR, C&S METHANOL INJECTION KIT 750 V.S. 4 BBL ALC BAL FLOW 500 2BBL ALC BAL FLOW 600 4 BBL BAL FLOW ALC	\$80.99 \$850.99 \$768.99 \$816.99
5180507 390HP 4BBL ALC BAL FLOW \$1,601.00 51R114 ROCH BAL FLOW 1-1/4 ALCOHOL \$649.99 533310 750 V.S. 4 BBL ALC. MOD FLOW \$934.99 534412 500 2BBL ALC. MOD FLOW \$795.99 534777 650 4BBL MOD FLOW ALC \$986.99 534779 750 4BBL MOD FLOW ALC \$961.99 534781 850 MOD FLOW ALC W/O CHOKE \$1,090.99 534789 750 4BBL 1 3/4 B ALC MOD FLOW \$1,090.99 536425 650 2BBL MOD FLO ALCOHOL \$986.99 539375 1050 DOM MOD ALC-4BBL \$1,193.99	500123 500124 513310 514412 514776 514777	C&S METHANOL INJECTION KIT ADAPTOR, C&S METHANOL INJECTION KIT 750 V.S. 4 BBL ALC BAL FLOW 500 2BBL ALC BAL FLOW 600 4 BBL BAL FLOW ALC 650 4BBL BAL FLOW ALC	\$80.99 \$850.99 \$768.99 \$816.99 \$849.99
51R114 ROCH BAL FLOW 1-1/4 ALCOHOL \$649.99 533310 750 V.S. 4 BBL ALC. MOD FLOW \$934.99 534412 500 2BBL ALC. MOD FLOW \$795.99 534777 650 4BBL MOD FLOW ALC \$986.99 534779 750 4BBL MOD FLOW ALC \$961.99 534781 850 MOD FLOW ALC W/O CHOKE \$1,090.99 534789 750 4BBL 1 3/4 B ALC MOD FLOW \$1,090.99 536425 650 2BBL MOD FLO ALCOHOL \$986.99 539375 1050 DOM MOD ALC-4BBL \$1,193.99	500123 500124 513310 514412 514776 514777	C&S METHANOL INJECTION KIT ADAPTOR, C&S METHANOL INJECTION KIT 750 V.S. 4 BBL ALC BAL FLOW 500 2BBL ALC BAL FLOW 600 4 BBL BAL FLOW ALC 650 4BBL BAL FLOW ALC 750 4BBL BAL FLOW ALC	\$80.99 \$850.99 \$768.99 \$816.99 \$849.99
533310 750 V.S. 4 BBL ALC. MOD FLOW \$934.99 534412 500 2BBL ALC. MOD FLOW \$795.99 534777 650 4BBL MOD FLOW ALC \$986.99 534779 750 4BBL MOD FLOW ALC \$961.99 534781 850 MOD FLOW ALC W/O CHOKE \$1,090.99 534789 750 4BBL 1 3/4 B ALC MOD FLOW \$1,090.99 536425 650 2BBL MOD FLO ALCOHOL \$986.99 539375 1050 DOM MOD ALC-4BBL \$1,193.99	500123 500124 513310 514412 514776 514777 514779 51618S	C&S METHANOL INJECTION KIT ADAPTOR, C&S METHANOL INJECTION KIT 750 V.S. 4 BBL ALC BAL FLOW 500 2BBL ALC BAL FLOW 600 4 BBL BAL FLOW ALC 650 4BBL BAL FLOW ALC 750 4BBL BAL FLOW ALC AIR CLEANER STUD 5/16 (CENTER)	\$80.99 \$850.99 \$768.99 \$816.99 \$849.99 \$876.99
534412 500 2BBL ALC. MOD FLOW \$795.99 534777 650 4BBL MOD FLOW ALC \$986.99 534779 750 4BBL MOD FLOW ALC \$961.99 534781 850 MOD FLOW ALC W/O CHOKE \$1,090.99 534789 750 4BBL 1 3/4 B ALC MOD FLOW \$1,090.99 536425 650 2BBL MOD FLO ALCOHOL \$986.99 539375 1050 DOM MOD ALC-4BBL \$1,193.99	500123 500124 513310 514412 514776 514777 514779 51618S 517448 5180507	C&S METHANOL INJECTION KIT ADAPTOR, C&S METHANOL INJECTION KIT 750 V.S. 4 BBL ALC BAL FLOW 500 2BBL ALC BAL FLOW 600 4 BBL BAL FLOW ALC 650 4BBL BAL FLOW ALC 750 4BBL BAL FLOW ALC AIR CLEANER STUD 5/16 (CENTER) 350 2BBL ALC CARB 390HP 4BBL ALC BAL FLOW	\$80.99 \$850.99 \$768.99 \$816.99 \$849.99 \$876.99 \$4.99 \$768.99
534777 650 4BBL MOD FLOW ALC \$986.99 534779 750 4BBL MOD FLOW ALC \$961.99 534781 850 MOD FLOW ALC W/O CHOKE \$1,090.99 534789 750 4BBL 1 3/4 B ALC MOD FLOW \$1,090.99 536425 650 2BBL MOD FLO ALCOHOL \$986.99 539375 1050 DOM MOD ALC-4BBL \$1,193.99	500123 500124 513310 514412 514776 514777 514779 51618S 517448 5180507 51R114	C&S METHANOL INJECTION KIT ADAPTOR, C&S METHANOL INJECTION KIT 750 V.S. 4 BBL ALC BAL FLOW 500 2BBL ALC BAL FLOW 600 4 BBL BAL FLOW ALC 650 4BBL BAL FLOW ALC 750 4BBL BAL FLOW ALC AIR CLEANER STUD 5/16 (CENTER) 350 2BBL ALC CARB 390HP 4BBL ALC BAL FLOW ROCH BAL FLOW 1-1/4 ALCOHOL	\$80.99 \$850.99 \$768.99 \$816.99 \$849.99 \$876.99 \$1,601.00 \$649.99
534779 750 4BBL MOD FLOW ALC \$961.99 534781 850 MOD FLOW ALC W/O CHOKE \$1,090.99 534789 750 4BBL 1 3/4 B ALC MOD FLOW \$1,090.99 536425 650 2BBL MOD FLO ALCOHOL \$986.99 539375 1050 DOM MOD ALC-4BBL \$1,193.99	500123 500124 513310 514412 514776 514777 514779 51618S 517448 5180507 51R114 533310	C&S METHANOL INJECTION KIT ADAPTOR, C&S METHANOL INJECTION KIT 750 V.S. 4 BBL ALC BAL FLOW 500 2BBL ALC BAL FLOW 600 4 BBL BAL FLOW ALC 650 4BBL BAL FLOW ALC 750 4BBL BAL FLOW ALC AIR CLEANER STUD 5/16 (CENTER) 350 2BBL ALC CARB 390HP 4BBL ALC BAL FLOW ROCH BAL FLOW 1-1/4 ALCOHOL 750 V.S. 4 BBL ALC. MOD FLOW	\$80.99 \$850.99 \$768.99 \$816.99 \$849.99 \$4.99 \$768.99 \$1,601.00 \$649.99
534781 850 MOD FLOW ALC W/O CHOKE \$1,090.99 534789 750 4BBL 1 3/4 B ALC MOD FLOW \$1,090.99 536425 650 2BBL MOD FLO ALCOHOL \$986.99 539375 1050 DOM MOD ALC-4BBL \$1,193.99	500123 500124 513310 514412 514776 514777 514779 51618S 517448 5180507 51R114 533310 534412	C&S METHANOL INJECTION KIT ADAPTOR, C&S METHANOL INJECTION KIT 750 V.S. 4 BBL ALC BAL FLOW 500 2BBL ALC BAL FLOW 600 4 BBL BAL FLOW ALC 650 4BBL BAL FLOW ALC 750 4BBL BAL FLOW ALC AIR CLEANER STUD 5/16 (CENTER) 350 2BBL ALC CARB 390HP 4BBL ALC BAL FLOW ROCH BAL FLOW 1-1/4 ALCOHOL 750 V.S. 4 BBL ALC. MOD FLOW 500 2BBL ALC. MOD FLOW	\$80.99 \$850.99 \$768.99 \$816.99 \$849.99 \$4.99 \$768.99 \$1,601.00 \$649.99 \$934.99
534789 750 4BBL 1 3/4 B ALC MOD FLOW \$1,090.99 536425 650 2BBL MOD FLO ALCOHOL \$986.99 539375 1050 DOM MOD ALC-4BBL \$1,193.99	500123 500124 513310 514412 514776 514777 51618S 517448 5180507 51R114 533310 534412 534777	C&S METHANOL INJECTION KIT ADAPTOR, C&S METHANOL INJECTION KIT 750 V.S. 4 BBL ALC BAL FLOW 500 2BBL ALC BAL FLOW 600 4 BBL BAL FLOW ALC 650 4BBL BAL FLOW ALC 750 4BBL BAL FLOW ALC AIR CLEANER STUD 5/16 (CENTER) 350 2BBL ALC CARB 390HP 4BBL ALC BAL FLOW ROCH BAL FLOW 1-1/4 ALCOHOL 750 V.S. 4 BBL ALC. MOD FLOW 650 4BBL MOD FLOW ALC	\$80.99 \$850.99 \$768.99 \$816.99 \$849.99 \$44.99 \$768.99 \$1,601.00 \$649.99 \$934.99 \$986.99
536425 650 2BBL MOD FLO ALCOHOL \$986.99 539375 1050 DOM MOD ALC-4BBL \$1,193.99	500123 500124 513310 514412 514776 514777 514779 51618S 517448 5180507 51R114 533310 534412 534777	C&S METHANOL INJECTION KIT ADAPTOR, C&S METHANOL INJECTION KIT 750 V.S. 4 BBL ALC BAL FLOW 500 2BBL ALC BAL FLOW 600 4 BBL BAL FLOW ALC 650 4BBL BAL FLOW ALC 750 4BBL BAL FLOW ALC AIR CLEANER STUD 5/16 (CENTER) 350 2BBL ALC CARB 390HP 4BBL ALC BAL FLOW ROCH BAL FLOW 1-1/4 ALCOHOL 750 V.S. 4 BBL ALC. MOD FLOW 650 4BBL MOD FLOW ALC 750 4BBL MOD FLOW ALC	\$499.00 \$80.99 \$850.99 \$768.99 \$816.99 \$849.99 \$4.99 \$768.99 \$1,601.00 \$649.99 \$795.99 \$986.99
539375 1050 DOM MOD ALC-4BBL \$1,193.99	500123 500124 513310 514412 514776 514777 514779 51618S 517448 5180507 51R114 533310 534412 534777 534779	C&S METHANOL INJECTION KIT ADAPTOR, C&S METHANOL INJECTION KIT 750 V.S. 4 BBL ALC BAL FLOW 500 2BBL ALC BAL FLOW 600 4 BBL BAL FLOW ALC 650 4BBL BAL FLOW ALC 750 4BBL BAL FLOW ALC AIR CLEANER STUD 5/16 (CENTER) 350 2BBL ALC CARB 390HP 4BBL ALC BAL FLOW ROCH BAL FLOW 1-1/4 ALCOHOL 750 V.S. 4 BBL ALC. MOD FLOW 650 4BBL MOD FLOW ALC 650 4BBL MOD FLOW ALC 850 MOD FLOW ALC	\$80.99 \$850.99 \$768.99 \$816.99 \$849.99 \$4.99 \$1,601.00 \$649.99 \$934.99 \$986.99 \$1,090.99
	500123 500124 513310 514412 514776 514777 51618S 517448 5180507 51R114 533310 534412 534777 534779 534789	C&S METHANOL INJECTION KIT ADAPTOR, C&S METHANOL INJECTION KIT 750 V.S. 4 BBL ALC BAL FLOW 500 2BBL ALC BAL FLOW 600 4 BBL BAL FLOW ALC 650 4BBL BAL FLOW ALC 750 4BBL BAL FLOW ALC AIR CLEANER STUD 5/16 (CENTER) 350 2BBL ALC CARB 390HP 4BBL ALC BAL FLOW ROCH BAL FLOW 1-1/4 ALCOHOL 750 V.S. 4 BBL ALC. MOD FLOW 500 2BBL ALC. MOD FLOW 650 4BBL MOD FLOW ALC 850 MOD FLOW ALC 850 MOD FLOW ALC W/O CHOKE 750 4BBL 1 3/4 B ALC MOD FLOW	\$80.99 \$850.99 \$768.99 \$816.99 \$849.99 \$44.99 \$768.99 \$1,601.00 \$649.99 \$934.99 \$961.99 \$1,090.99
	500123 500124 513310 514412 514776 514777 514779 51618S 517448 5180507 51R114 533310 534412 534777 534779 534789 536425	C&S METHANOL INJECTION KIT ADAPTOR, C&S METHANOL INJECTION KIT 750 V.S. 4 BBL ALC BAL FLOW 500 2BBL ALC BAL FLOW 600 4 BBL BAL FLOW ALC 650 4BBL BAL FLOW ALC 750 4BBL BAL FLOW ALC AIR CLEANER STUD 5/16 (CENTER) 350 2BBL ALC CARB 390HP 4BBL ALC BAL FLOW ROCH BAL FLOW 1-1/4 ALCOHOL 750 V.S. 4 BBL ALC. MOD FLOW 500 2BBL ALC. MOD FLOW 650 4BBL MOD FLOW ALC 850 MOD FLOW ALC 850 MOD FLOW ALC W/O CHOKE 750 4BBL 1 3/4 B ALC MOD FLOW 660 2BBL MOD FLO ALCOHOL	\$80.99 \$850.99 \$768.99 \$816.99 \$849.99 \$876.99 \$4.99 \$1,601.00 \$649.99 \$934.99 \$961.99 \$1,090.99 \$986.99

551000	1000 BILLET DOM ALC 4BBL	\$1,503.99
551000-BTMC	1000 BILLET DOM ALC 4BBL C&S BOWLS	\$2,545.99
551100	1100 BILLET DOM ALC 4BBL	\$1,503.99
551100-BTMC	1100 BILLET DOM ALC 4BBL BLOW THRU MEGA BOWLS	\$2,545.00
551200	1200 AEROSOL BILLET ALC 4 BBL	\$1,453.99
551400	1400 BILLET DOM ALC 4BBL	\$1,922.99
551400-BTCS	1400 DOM BLOW THRU 4BBL	\$0.00
551400-BTMC	1400 DOM BILLET ALC BLOW THRU MEGA BOWLS	\$3,050.99
551500	1500 BILLET DOM ALC 4 BBL	\$2,650.99
552110	SPLIT DOMINATOR ALC 2BBL	\$1,141.99
5521500	SPLIT DOM 1500 ALC 2 BBL	\$1,351.99
552750	750 BILLET ALC 2BBL	\$821.99
552800	800 BILLET ALC 2BBL	\$778.99
552890	890 2BBL ALC W/1-3/4 BASE	\$1,142.99
552900	900 BILLET ALC 2BBL	\$830.99
5541000	1000 AEROSOL ALC 4BBL	\$1,244.99
554412	500 2BBL ALC MAX FLOW	\$830.99
554750	750 BILLET AEROSOL ALC	\$1,194.99
554750-BTCS	750 AEROSOL BILLET ALC 4BBL BT W/ SUPER PRO BOWLS	\$1,610.99
554750-BTMC	750 AEROSOL BILLET ALC 4BBL BT W/ MEGA BOWLS	\$1,892.99
554781	850 MAX FLO ALC 4BBL	\$1,194.99
554783	850 TRIPLEX ALC MAX 4BBL	\$1,044.99
554789	750 MAX FLOW 1 3/4 BASE ALC	\$886.99
554800	800 AEROSOL BILLET ALC 4BBL	\$1,194.99
554800-BTCS	800 AEROSOL BILLET ALC 4BBL BT W/ SUPER PRO BOWLS	\$1,610.99
554800-BTMC	800 AEROSOL BILLET ALC 4 BBL BT W/ MEGA BOWLS	\$1,892.99
554800VS	800 VAC SEC ALC 4BBL	\$1,017.99
554850	850 AEROSOL BILLET ALC 4BBL	\$1,244.99
554850-BTCS	850 AEROSOL BILLET ALC 4BBL BT W/ C&S BOWLS	\$1,660.99
554850-BTMC	850 AEROSOL BILLET ALC 4BBL BT W/ MEGA BOWLS	\$1,942.99
554900	900 AEROSOL BILLET ALC 4BBL	\$1,244.99
554900-BTCS	900 AEROSOL BILLET ALC 4BBL BT W/ SUPER PRO BOWLS	\$1,660.99
554900-BTMC	900 AEROSOL BILLET ALC 4BBL BT W/ MEGA BOWLS	\$1,999.99
557448	350 2BBL 1-11/16 BASE ALC MAX	\$830.99
5580496-P	750 1-3/4" PARABOLIC SHEAR	\$1,090.99
5580498	750HP 1-3/4 BASE ALC MAX FLO	\$1,090.99
5580535	750HP 4 BBL ALC MAX FLOW	\$1,012.99
55C890	890 2BBL ALC W/4412 CORE	\$1,090.99
55C890-1	890 2BBL ALC W/6425 CORE	\$1,090.99
55R112	1-1/2 ROCH 2BBL ALC MAX FLO	\$737.99
56-2	POWERVALVE-ROCHESTER	\$9.62
56-40	POWERVALVE-ROCHESTER	\$6.63
56-41	POWERVALVE-ROCHESTER	\$6.63
59R79-CS	FLOAT ASSY	\$6.63
59R91-CS	VENT BAFFLE SET	\$12.99
5R369K	30CC SCREW AND LOCKWASHER (GOLD)	\$1.37
5R552-4	FUEL BOWL SCREW 4" PRO BOWLS	
		\$5.00
5R552-HEX	FUEL BOWL SCREW HEX HEAD	\$0.00
5R552K	FUEL BOWL SCREW (LONG)2-1/2 - GOLD	\$3.99
5R552K-2	FUEL BOWL SCREW EXTRA LONG 3.25"	\$5.99
5R567K	THROTTLE BODY SCREW & LOCKWASHER	\$1.37
5R854K-CS	ACC NOZZLE SCREW SET GAS	\$24.99
62210	CHROME STEEL TOP/BOTTOM AIR CLEANER	\$20.39
63R74AK	30CC PUMP ARM	\$11.99
63R866K	50CC PUMP ARM	\$18.99
64920	THROTTLE LINKAGE BUSHING (SET OF 2)	\$7.97
70082	NOGO GAUGE VENTURI TOP 1.375	\$198.99
70083	NOG GAUGE TOP 1.375 & BOTTOM 1.687	\$301.99
70194	SINGLE SENSOR SYSTEM	\$209.99
70195	DUAL SENSOR SYSTEM	\$261.99
70196	DOUBLE AIR FUEL MONITOR-DOUBLE MONITOR	\$299.99
70198	WELD BUNG FOR O2 SENSOR	\$11.50
70198P	BUNG PLUG (FOR O2 SENSOR)	\$5.80
70199	OXYGEN SENSOR	\$41.00
7166	WEIAND 2-4 THROTTLE LINKAGE KIT	\$212.16
75400	FUEL SHUT-OFF VALVE-RON'S PUMP ONLY	CALL
75400-10-CS	FUEL SHUTOFF VALVE RON'S PUMP -10 COMPLETE	CALL
75400-8-CS	FUEL SHUTOFF VALVE RON'S PUMP -8 COMPLETE	CALL
7820	HELICOIL PER HOLE 7/8- 20	\$19.89
7R225K-CS	SIGHT PLUG SET	\$6.99
846	HOOK CLAMP FOR RON'S PUMP	CALL
850ABK	850 AIR BLEED KIT	\$5.33
8610	CARB CASE-HOWE-4150 CARB	\$41.99
8611	CARB CASE-HOWE-4130 CARB CARB CASE- DOMINATOR	\$51.99
8902ML	MICROSWITCH	\$13.99
8902NL 8902S		
8902S2	FUEL SOLENOID VALVE 890	\$66.30 \$105.30
1030232	SOLENOID VALVE	\$105.30

8C621-CS	GASKET-NEEDLE & SEAT-PAPER	\$4.62
8C621SN-CS	N&S NYLON GSKT ASSY	\$11.50
8C657N-CS	NYLON FUEL BOWL SCREW GSKT 8	\$11.50
8R1031K	THROTTLE BODY GASKET 1-11/16	\$4.55
8R1158K	THROTTLE BODY GASKET 1-3/4	\$4.55
8R1184K	FUEL INLET FILTER GASKET	\$2.02
8R1185K	INLET FITTING GASKET	\$2.02
8R1265K	BASE GASKET 650	\$4.55
8R1437	SEC MET PLATE GASKET	\$4.55
8R1597K	POWERVALVE GASKET PAPER	\$1.82
8R1697K	CHOKE VACCUM GASKET	\$2.67
8R1899 8R1907K	SEC. METERING PLATE GASKET METERING BLOCK GASKET	\$4.55 \$4.50
8R1907K-BRN	OLD HOLLEY BROWN METER BLOCK GASKET	\$2.67
8R1908K	SEC MET PLATE GASKET VAC SEC	\$4.55
8R1909	METERING BLOCK GASKET 6425	\$4.50
8R1910K	FUEL BOWL GASKET 6425	\$4.50
8R1911K	FUEL BOWL GASKET (NON STICK)	\$4.50
8R1911K-BRN	OLD HOLLEY® BROWN BOWL GASKET	\$2.67
8R1923Q	MTG BLOCK GASKET DOM 3 CIRCUI	\$4.55
8R540K	FUEL BOWL SIGHT PLUG GASKET	\$0.98
8R546K	FLOAT LEVEL PLUG GASKET	\$0.98
8R657-CS	STANDARD FUEL BOWL SCREW GASKET 8 PC	\$17.50
8R659K	GASKET VAC SEC POD	\$3.25
8R687K	BASE GASKET 390	\$3.25
8R700K	BASE GASKET 350	\$3.25
8R713K	THROTTLE BODY GASKET 1-9/16	\$3.25
8R715K	THROTTLE BODY GASKET 600 1-9/16	\$3.25
8R776K	N & S ADJ NUT GASKET-PAPER	\$1.30
8R777K	N & S LOCK SCREW GASKET-PAPER	\$1.30
8R777SN	N&S LOCK SCREW GASKET-NYLON	\$1.69
8R854K-CS	ACCELERATOR NOZZLE SCREW SET-ALCOHOL	\$13.52
8R966K	THROTTLE BODY GASKET 500	\$2.67
9R103K	PRIMARY THROTTLE PLATE	\$6.63
9R107K	THROTTLE PLATE	\$6.63
9R109	PRIMARY THROTTLE PLATE THROTTLE PLATE BLK	\$6.63
9R172K 9R173K	1-11/16 BASE THROTTLE PLATE	\$6.63 \$6.63
9R180K	1-3/4 THROTTLE PLATE TWO HOLE	\$6.63
9R180V	1-3/4 TWO HOLE THROTTLE PLATE	\$9.99
9R215K	THROTTLE PLATE	\$6.99
9R228K	THROTTLE PLATE/BUTTERFLY DOM	\$6.99
9R235K	1-3/4 THROTTLE PLATE	\$6.99
9R325K	1-3/4 SS PRIMARY THROTTLE PLATE	\$9.99
9R326K	1-3/4 SS THROTTLE PLATE	\$9.99
9R327K	PRIMARY THROTTLE PLATE	\$9.99
9R328K	SECONDARY THROTTLE PLATE	\$9.99
9R342	2.125 THROTTLE PLATE	\$9.99
9R354V	1.68050 SS THROTTLE PLATE	\$9.99
9R96K	SECONDARY THROTTLE PLATE	\$9.99
ALL36108	CATCH CAN CANISTER	\$88.39
ALL80210	0-15 PSI 1-1/2" GAUGE	\$29.99
ALL80210-32	FUEL PRESSURE GAUGE 0-15 1-1/2"	\$38.99
EV-TL-F	THROTTLE LINKAGE EXTREME FORD	\$0.00
EV-TL-F-CS	THROTTLE LINKAGE KIT- FORD	\$129.99
EV-TL-GM	THROTTLE LINKAGE KIT. GENERAL MOTORS	\$0.00
EV-TL-GM-CS	THROTTLE LINKAGE KIT- GENERAL MOTORS	\$129.99
EV-TL-SPRING EV-TL-SPRING-STI	BLACK SPRINGS (2) FOR THROTTLE BRACKET	\$10.00
	CHROME SPRINGS (2) FOR THROTTLE BRACKET-STIFF	\$12.00
EVPA-00 EVPA-OR-DOM-PRO	HAT CARB POLISHED ALUM "SPECIAL" CARBURETOR HAT DOMINATOR POLISHED "SPECIAL"	\$200.00 \$379.00
EVPA-OR-PRO	CARB HAT 4150 POLISHED O-RING "PRO"	\$280.00
G977	ROCH AIR CLEANER GASKET- PAPER	\$1.05
G977R	ROCH GASKET AIR CLEANER-RUBBER	\$1.37
H25-39	OFF ROAD NEEDLE AND SEAT	\$18.85
R21100N	SPLIT DOMI 2BBL REBUILD KIT	\$49.99
R2350N	350 2BBL REBUILD KIT GAS NYLON	\$49.99
R2500N	500/750/800 2BBL REBUILD KIT GAS NYLON	\$49.99
R2501N	890 2BBL REBUILD KIT GAS NYLON 500	\$49.99
R2502N	890 2BBL REBUILD KIT GAS NYLON 6425	\$49.99
R2650N	650 2BBL REBUILD KIT GAS 6425	\$49.99

R2900N	900 2BBL REBUILD KIT GAS NYLON	\$49.99
R2A1100	SPLIT DOM ALC REBUILD KIT	\$89.99
R2A1100N	SPLIT DOM ALC NYLON REBUILD KIT	\$109.99
R2A500N	500 2BBL REBUILD KIT ALC NYLON	\$59.99
R2A501N	890 2BBL REBUILD KIT ALC NYLON 4412	\$59.99
R2A502N	890 2BBL REBUILD KIT ALC NYLON 6425	\$59.99
R2BR150	REBUILD KIT FOR 05BR150	\$49.99
R2J04	JET CHANGE KIT	\$41.59
R41050N	DOM 4BBL REBUILD KIT NYLON	\$81.99
R41053N	DOM 4BBL REBUILD KIT GAS NYLON 3 CIRCUIT	\$81.99
R41850	600 4BBL V.S. REBUILD KIT	\$49.99
R43310	750 4BBL V.S. REBUILD KIT GAS	\$59.99
R43310N	750 4BBL V.S. REBUILD KIT GAS NYLON	\$69.99
R4390	390 4BBL REBUILD KIT GAS	\$59.99
R4390HPN	390 4BBL HP REBUILD KIT GAS NYLON	\$79.99
R4390N	390 4BBL REBUILD KIT GAS NYLON	\$99.99
R4600N	600 4BBL REBUILD KIT GAS NYLON	\$69.99
R4750N	750 4BBL REBUILD KIT GAS NYLON	\$69.99
R4800	800 4BBL BILLET REBUILD KIT GAS	\$59.99
R4800N	800 4BBL BILLET REBUILD KIT GAS NYLON	\$69.99
R4850N	850 4BBL REBUILD KIT GAS NYLON	\$79.99
R4900N	900 4BBL BILLET REBUILD KIT GAS NYLON	\$79.99
R4A1050N	DOM 4BBL REBUILD KIT ALC NYLON	\$99.99
R4A1053N	DOM 4BBL REBUILD KIT ALC NYLON 3 CIRCUIT	\$99.99
R4A3310N	750 4BBL V.S. REBUILD KIT ALC NYLON	\$99.99
R4A390N	390 4BBL REBUILD KIT ALC NYLON	\$99.99
R4A750N	750 4BBL REBUILD KIT ALC NYLON	\$99.99
R4A800N	800 4BBL BILLET REBUILD KIT ALC NYLON	\$99.99
R4A850N	850 4BBL REBUILD KIT ALC NYLON	\$99.99
R4A900N	900 4BBL BILLET REBUILD KIT NYLON	\$99.99
R588A	QUADRAJET REBUILD KIT	\$89.99

All Prices Subject to change without Notice

Didn't find what you are looking for? Call one of our knowledgeable Sales People.

C&S SPECIALTIES, INC
3528 Hwy B - St. Charles, Mo. 63301
info@candsspecialties.com
636-723-4996 Fax 636-723-1277
Facebook/CS SPECIALTIES FUEL SYSTEMS
candsspecialties.com

C&S SPECIALTIES, INC 3528 Hwy B - St. Charles, Mo. 63301 info@candsspecialties.com 636-723-4996 Fax 636-723-1277

Engine Type (Ford, Chevy, etc.): Fuel Type:
No. of Cylinders: Compression ratio: Cu. In. Displacement:
RPM (Max): RPM (Min): Launch RPM:
Cam Type: Roller Hydraulic Flat Mushroom
Cam Lift (I): Cam Lift (E):
Cam Duration @.050(I): Cam Duration @.050(E):
Lobe Separation:———Heads (Degree): ———CFM: ———
Trans: Auto: 3speed 2speed Stall:—Stick:—Horsepower:—
Supercharger: Roots Screw Centri Turbo Single Twin Size: —
Boost (PSI): Blowthru Drawthru Hat:
Intercooler: None Water/Air Air/Air Water/Meth
NOS stages (1st):(2nd)(3rd)(4th)-
Drag Race Circle Track Puller: 2WD 4WD Hill Climb Mud Bogger
Street Car Dirt Asphalt Road Race Boat Jet or prop
Track Size:Vehicle Weight: Tire Size:Rear Gear:
Fuel Pump: Regulator: Line Size:
Work Description/Comments:
Name:
Name:Address:
Address:
Address:
Address:
Address:
Address: City: State: Zip: Day Phone:() Eve Phone:() Email: UPS Shipping: Ground 3-Day 2-Day(Blue) 1-Day(Red)
Address: City: State: Zip: Day Phone:() Eve Phone:() Email: UPS Shipping: Ground 3-Day 2-Day(Blue) 1-Day(Red) Credit Card: VISA MasterCard Discover
Address: City: State: Zip: Day Phone:() Eve Phone:() Email: UPS Shipping: Ground 3-Day 2-Day(Blue) 1-Day(Red) Credit Card: VISA MasterCard Discover Card No: Exp Date: / /
Address: City: State: Zip: Day Phone:() Eve Phone:() Email: UPS Shipping: Ground 3-Day 2-Day(Blue) 1-Day(Red) Credit Card: VISA MasterCard Discover

NOTES

C&S SPECIALTIES, INC
3528 Hwy B - St. Charles, Mo. 63301
info@candsspecialties.com
636-723-4996 Fax 636-723-1277
Facebook/CS SPECIALTIES FUEL SYSTEMS
candsspecialties.com